### **UNITED STATES** SECURITY AND EXCHANGE COMMISSION

Washington, D.C. 20549

#### FORM 20-F

(Mark One)

REGISTRATION STATEMENT PURSUANT TO SECTION 12(B) OR 12(G) OF THE SECURITIES EXCHANGE ACT OF 1934

OR

ANNUAL REPORT PURSUANT TO SECTION 13 OR 15(D) OF THE SECURITIES EXCHANGE ACT OF 1934  $\mathbf{X}$ For the fiscal year ended December 31, 2022.

OR

TRANSITION REPORT PURSUANT TO SECTION 13 OR 15(D) OF THE SECURITIES EXCHANGE ACT OF 1934 

OR

SHELL COMPANY REPORT PURSUANT TO SECTION 13 OR 15(D) OF THE SECURITIES EXCHANGE ACT OF 1934

Date of event requiring this shell company report

For the transition period from \_\_\_\_\_ to

Commission file number: 001-34936

### NOAH HOLDINGS LIMITED

(Exact name of Registrant as specified in its charter)

N/A

(Translation of Registrant's name into English)

**Cayman Islands** (Jurisdiction of incorporation or organization)

Building 2, Changyang Valley, 1687 Changyang Road, Shanghai 200090, People's Republic of China (Address of principal executive offices)

Qing Pan, Chief Financial Officer

**Noah Holdings Limited** 

Building 2, Changyang Valley, 1687 Changyang Road,

Shanghai 200090, People's Republic of China Phone: (86) 21 8035 9221

Facsimile: (86) 21 8035 9641

(Name, Telephone, E-mail and/or Facsimile number and Address of Company Contact Person)

Securities registered or to be registered pursuant to Section 12(b) of the Act:

Title of each class	Trading Symbol(s)	Name of exchange on which registered
American depositary shares, two of which represent	NOAH	New York Stock Exchange
one ordinary share, par value US\$0.0005 per share		
ordinary shares, par value US\$0.0005 per share	6686	The Stock Exchange of Hong Kong Limited

(Title of Each Class and Name of Each Exchange on Which Registered)

Securities registered or to be registered pursuant to Section 12(g) of the Act:

NONE

(Title of Class)

## Securities for which there is a reporting obligation pursuant to Section 15(d) of the Act: NONE

(Title of Class)

Indicate the number of outstanding shares of each of the issuer's classes of capital or common stock as of the close of the period covered by the annual report: 31,945,575 ordinary shares issued, par value US\$0.0005 per share.

Indicate by check mark if the registrant is a well-known seasoned issuer, as defined in Rule 405 of the Securities Act. 🛛 Yes 🗌 No

If this report is an annual or transition report, indicate by check mark if the registrant is not required to file reports pursuant to Section 13 or (15) (d) of the Securities Exchange Act of 1934.  $\Box$  Yes  $\boxtimes$  No

Indicate by check mark whether the registrant (1) has filed all reports required to be filed by Section 13 or 15(d) of the Securities Exchange Act of 1934 during the preceding 12 months (or for such shorter period that the registrant was required to file such reports), and (2) has been subject to such filing requirements for the past 90 days.  $\boxtimes$  Yes  $\square$  No

Indicate by check mark whether the registrant has submitted electronically every Interactive Data File required to be submitted pursuant to Rule 405 of Regulation S-T (\$232.405 of this chapter) during the preceding 12 months (or for such shorter period that the registrant was required to submit such files).  $\boxtimes$  Yes  $\Box$  No

Indicate by check mark whether the registrant is a large accelerated filer, an accelerated filer, a non-accelerated filer, or an emerging growth company. See the definitions of "large accelerated filer," "accelerated filer," and "emerging growth company" in Rule 12b-2 of the Exchange Act.

Large accelerated filer 🛛 Accelerated filer 🗆 Non-accelerated filer 🗆 Emerging growth company 🗆

If an emerging growth company that prepares its financial statements in accordance with U.S. GAAP, indicate by check mark if the registrant has elected not to use the extended transition period for complying with any new or revised financial accounting standards<sup> $\dagger$ </sup> provided pursuant to Section 13(a) of the Exchange Act.  $\Box$ 

† The term "new or revised financial accounting standard" refers to any update issued by the Financial Accounting Standards Board to its Accounting Standards Codification after April 5, 2012.

Indicate by check mark whether the registrant has filed a report on and attestation to its management's assessment of the effectiveness of its internal control over financial reporting under Section 404(b) of the Sarbanes-Oxley Act (15 U.S.C. 7262(b)) by the registered public accounting firm that prepared or issued its audit report.  $\square$ 

If securities are registered pursuant to Section 12(b) of the Act, indicate by check mark whether the financial statements of the registrant included in the filing reflect the correction of an error to previously issued financial statements.

Indicate by check mark whether any of those error corrections are restatements that required a recovery analysis of incentivebased compensation received by any of the registrant's executive officers during the relevant recovery period pursuant to \$240.10D-1(b).

Indicate by check mark which basis of accounting the registrant has used to prepare the financial statements included in this filing:

U.S. GAAP 🛛

International Financial Reporting Standards as issued by the International Accounting Standards Board Other  $\square$ 

If "Other" has been checked in response to the previous question, indicate by check mark which financial statement item the registrant has elected to follow:

If this is an annual report, indicate by check mark whether the registrant is a shell company (as defined in Rule 12b-2 of the Exchange Act).

(APPLICABLE ONLY TO ISSUERS INVOLVED IN BANKRUPTCY PROCEEDINGS DURING THE PAST FIVE YEARS)

Indicate by check mark whether the registrant has filed all documents and reports required to be filed by Sections 12, 13 or 15(d) of the Securities Exchange Act of 1934 subsequent to the distribution of securities under a plan confirmed by a court.  $\Box$  Yes  $\Box$  No

#### TABLE OF CONTENTS

INTRODUCTIO	<u>)N</u>	1
FORWARD-LO	OKING STATEMENTS	3
PART I		4
<u>Item 1.</u>	Identity of Directors, Senior Management and Advisers	4
<u>Item 2.</u>	Offer Statistics and Expected Timetable	4
<u>Item 3.</u>	Key Information	4
<u>Item 4.</u>	Information on the Company	60
<u>Item 4A.</u>	Unresolved Staff Comments	107
<u>Item 5.</u>	Operating and Financial Review and Prospects	107
<u>Item 6.</u>	Directors, Senior Management and Employees	131
<u>Item 7.</u>	Major Shareholders and Related Party Transactions	146
<u>Item 8.</u>	Financial Information	148
<u>Item 9.</u>	The Offer and Listing	150
<u>Item 10.</u>	Additional Information	150
<u>Item 11.</u>	Quantitative and Qualitative Disclosures About Market Risk	161
<u>Item 12.</u>	Description of Securities Other than Equity Securities	162
PART II		168
<u>Item 13.</u>	Defaults, Dividend Arrearages and Delinquencies	168
<u>Item 14.</u>	Material Modifications to the Rights of Security Holders and Use of Proceeds	168
<u>Item 15.</u>	Controls and Procedures	168
<u>Item 16.</u>	Reserved	171
Item 16A.	Audit Committee Financial Expert	171
<u>Item 16B.</u>	Code of Ethics	171
	Principal Accountant Fees and Services	171
	Exemptions from the Listing Standards for Audit Committees	172
	Purchases of Equity Securities by the Issuer and Affiliated Purchasers	172
<u>Item 16F.</u>	Change in Registrant's Certifying Accountant	172
<u>Item 16G</u> .	Corporate Governance	172
	Mine Safety Disclosure	172
<u>Item 16I.</u>	Disclosure Regarding Foreign Jurisdictions that Prevent Inspections	172
<u>Item 16J.</u>	Insider trading policies	173
<u>PART III</u>		174
<u>Item 17.</u>	Financial Statements	174
<u>Item 18.</u>	Financial Statements	174
<u>Item 19.</u>	Exhibits	174

#### i

#### INTRODUCTION

Unless otherwise indicated and except where the context otherwise requires, references in this annual report on Form 20-F to:

- "active clients" for a given period refer to registered clients who purchase one or more investment products distributed or provided by us during a given period, excluding clients in our other business segment;
- "ADSs" refer to our American depositary shares, two of which represent one ordinary share;
- "assets under advisory" or "AUA" refers to clients' total outstanding assets managed by Gopher or third party product providers;
- "assets under management" or "AUM" refers to the amount of capital commitments made by investors to the funds we
  provide continuous management services without adjustment for any gain or loss from investment, for which we are entitled
  to receive recurring service fees or performance-based income, except for public securities investments. For public securities
  investments, the "assets under management" or "AUM" refers to the net asset value of the investments we manage, for
  which we are entitled to receive recurring service fees and performance-based income;
- "China" or the "PRC" refers to the People's Republic of China, excluding, for the purpose of this annual report only, Hong Kong, Macau and Taiwan;
- "Consolidated Affiliated Entities" refer to Noah Investment and its subsidiaries;
- "Contractual Arrangements" refer to variable interest entity structure and, where the context requires, the agreements underlying the structure;
- "CSRC" refer to the China Securities Regulatory Commission;
- "FOF" refers to fund of funds;
- "Gopher Asset Management" refers to Gopher Asset Management Co., Ltd., a limited liability company established under the laws of the PRC on February 9, 2012, and one of the Consolidated Affiliated Entities;
- "Gopher GP" refers to Gopher Capital GP Limited, an exempted company with limited liability incorporated in the Cayman Islands on May 11, 2012, and one of the significant subsidiaries;
- "HK\$" or "Hong Kong dollars" or "HK dollars" refers to Hong Kong dollars, the lawful currency of Hong Kong;
- "HNW" refers to high net worth;
- "HNW clients" or "HNW investors" refer to clients/investors with investable financial assets of no less than RMB6 million;
- "Hong Kong" or "HK" or "Hong Kong S.A.R." refers to the Hong Kong Special Administrative Region of the PRC;
- "Hong Kong Listing Rules" refers to the Rules Governing the Listing of Securities on The Stock Exchange of Hong Kong Limited, as amended or supplemented from time to time;
- "Hong Kong Stock Exchange" refers to The Stock Exchange of Hong Kong Limited;
- "investment products" refer to products we distribute to clients, such as mutual fund products, private secondary products, private equity products and other products;

- "Main Board" refers to the stock market (excluding the option market) operated by the Hong Kong Stock Exchange which is independent from and operated in parallel with the Growth Enterprise Market of the Hong Kong Stock Exchange;
- "MoM" refers to manager of managers;
- "NAV" refers to net asset value;
- "Noah Group" refers to Shanghai Noah Investment (Group) Co., Ltd., a limited liability company established under the laws of the PRC on August 24, 2007, and one of the significant subsidiaries;
- "Noah HK" refers to Noah Holdings (Hong Kong) Limited, a limited company incorporated under the laws of Hong Kong on September 1, 2011, and one of the significant subsidiaries;
- "Noah Investment" refers to Shanghai Noah Investment Management Co., Ltd., a limited liability company established under the laws of the PRC on August 26, 2005, and one of the Consolidated Affiliated Entities;
- "Noah Upright" refers to Noah Upright Fund Distribution Co., Ltd., a limited liability company established under the laws of the PRC on November 18, 2003, and one of the significant subsidiaries;
- "NYSE" refers to the New York Stock Exchange;
- "ordinary shares" refer to our ordinary shares, par value US\$0.0005 per share;
- "PCAOB" refers to the Public Company Accounting Oversight Board;
- "private funds" refer to investment funds which raise capital through non-public offerings of funds targeting qualified investors;
- "registered clients" refer to clients who have completed a preliminary know-your-client and anti-money laundering review process, but may or may not have purchased any products from us;
- "RMB" or "Renminbi" refers to the legal currency of China;
- "Shanghai Gopher" refers to Shanghai Gopher Asset Management Co., Ltd., a limited liability company established in the PRC on December 14, 2012, and one of the Consolidated Affiliated Entities;
- "Shanghai Massa" refers to Shanghai Gopher Massa Asset Management Co., Ltd., a limited liability company established under the laws of the PRC on June 29, 2015, and one of the Consolidated Affiliated Entities;
- "Shanghai Nuohong" refers to Shanghai Nuohong Real Estate Co., Ltd., a limited liability company established under the laws of the PRC on May 30, 2013, and one of the significant subsidiaries;
- "transaction value" refers to the aggregate value of the investment products we distribute during a given period; and
- "we," "us," "our company," "our group," "our" and "Noah" refer to Noah Holdings Limited and its subsidiaries, and, in the context of describing our operations and consolidated financial information, the Consolidated Affiliated Entities.

Unless otherwise noted, all translations from RMB to U.S. dollars ("USD" or "US\$") are made at a rate of RMB6.8972 to US\$1.00, the effective noon buying rate for December 30, 2022 as set forth in the H.10 statistical release of the Federal Reserve Board.

#### FORWARD-LOOKING STATEMENTS

This annual report on Form 20-F contains forward-looking statements that involve risks and uncertainties. All statements other than statements of historical facts are forward-looking statements. Known and unknown risks, uncertainties and other factors, including those listed under "Risk Factors," may cause our actual results, performance or achievements to be materially different from those expressed or implied by the forward-looking statements.

You can identify some of these forward-looking statements by words or phrases such as "may," "will," "expect," "anticipate," "aim," "estimate," "intend," "plan," "believe," "likely to" or other similar expressions. We have based these forward-looking statements largely on our current expectations and projections about future events and financial trends that we believe may affect our financial condition, results of operations, business strategy and financial needs. These forward-looking statements include:

- our goals and strategies;
- our future business development, financial condition and results of operations;
- the expected growth of the industries in which we operate;
- our expectations regarding demand for and market acceptance of the products and services we distribute, manage or offer;
- our expectations regarding keeping and strengthening our relationships with product providers;
- relevant government policies and regulations relating to the industries in which we operate;
- our ability to attract and retain qualified employees;
- our ability to stay abreast of market trends and technological advances;
- our plans to invest in research and development to enhance our product choices and service offerings;
- competition in the industries in which we operate;
- general economic and business conditions in China and internationally;
- our ability to obtain certain licenses and permits necessary to operate and expand our businesses;
- our ability to effectively protect our intellectual property rights and not infringe on the intellectual property rights of others; and
- all other risks and uncertainties described in the section headed "Risk Factors" in this annual report.

These forward-looking statements involve various risks and uncertainties. Although we believe that our expectations expressed in these forward-looking statements are reasonable, our expectations may later be found to be incorrect. Our actual results could be materially different from our expectations. Other sections of this annual report include additional factors that could adversely impact our business and financial performance. Moreover, we operate in an evolving environment. New risk factors and uncertainties emerge from time to time and it is not possible for our management to predict all risk factors and uncertainties, nor can we assess the impact of all factors on our business or the extent to which any factor, or combination of factors, may cause actual results to differ materially from those contained in any forward-looking statements. You should thoroughly read this annual report and the documents that we refer to herein with the understanding that our actual future results may be materially different from, or worse than, what we expect. We qualify all of our forward-looking statements by these cautionary statements.

#### PART I

#### Item 1. Identity of Directors, Senior Management and Advisers

Not applicable.

#### Item 2. Offer Statistics and Expected Timetable

Not applicable.

#### Item 3. Key Information

## Our Corporate Structure and Contractual Arrangements with The Consolidated Affiliated Entities and Their Respective Individual Shareholders

Noah Holdings Limited is a Cayman Islands holding company with no business operations. We conduct our operations through our subsidiaries and the Consolidated Affiliated Entities. Because we are an exempted company incorporated in the Cayman Islands, we are classified as a foreign enterprise under PRC laws and regulations, and our wholly-owned PRC subsidiaries are foreign-invested enterprises, or the subsidiaries of the foreign-invested enterprises. PRC laws and regulations impose certain restrictions or prohibitions on foreign ownership of PRC companies engaging in value-added telecommunications services.

To comply with PRC laws and regulations, we rely on the Contractual Arrangements with Noah Investment and its subsidiaries to operate a portion of our operations in China, primarily the asset management business. A series of contractual agreements, including an exclusive option agreement, an exclusive support service agreement, a share pledge agreement and power of attorney, have been entered into by and among Noah Group, Noah Investment and its shareholders. These contractual arrangements enable us to (1) be considered as the primary beneficiary of Noah Investment and its subsidiaries for accounting purposes and consolidate the financial results of the Consolidated Affiliated Entities; (2) receive substantially all of the economic benefits from Noah Investment and its subsidiaries in consideration for the services provided by Noah Group; and (3) have an exclusive option to purchase all or part of the equity interests in Noah Investment to another PRC person or entity designated by us at any time at our discretion. For more details of these contractual arrangements, see "Item 4. Information on the Company—C. Organizational Structure—Contractual Arrangements."

Because of the Contractual Arrangements, we are the primary beneficiary of Noah Investment and its subsidiaries and hence treat them as our consolidated entities and consolidate their results of operations into our consolidated financial statements in accordance with U.S. GAAP. The Consolidated Affiliated Entities, Noah Investment and its subsidiaries, generated RMB978.6 million, RMB1,505.1 million and RMB1,282.2 million (US\$185.9 million) in net revenues in 2020, 2021 and 2022, respectively, which contributed 29.6%, 35.1% and 41.4% of our total net revenues in the respective years. In addition, we hold the required licenses and permits necessary to conduct our asset management business in China through the Consolidated Affiliated Entities. Investors of our ordinary shares or ADSs are not purchasing equity interest in the Consolidated Affiliated Entities in China but instead are purchasing equity interest in a Cayman Islands holding company with no direct equity ownership of the Consolidated Affiliated Entities.

#### Table of Contents

Our corporate structure is subject to risks associated with the Contractual Arrangements with the Consolidated Affiliated Entities. The Contractual Arrangements may not be as effective as direct ownership in providing us with control over the Consolidated Affiliated Entities and we may incur substantial costs to enforce the terms of the arrangements. Additionally, there are substantial uncertainties regarding the interpretation and application of current and future PRC laws and regulations. It is uncertain whether any new PRC laws or regulations relating to the Contractual Arrangements will be adopted or if adopted, what they would provide. If the corporate structure and the Contractual Arrangements are deemed by relevant regulatory authority or court to be illegal or invalid, either in whole or in part, we may lose control of the Consolidated Affiliated Entities and have to modify such structure to comply with regulatory requirements. Further, if the corporate structure and the Contractual Arrangements are found to be in violation of any existing or future PRC laws or regulations, the relevant regulatory authority would have broad discretion to take action in dealing with the violation or failure, in which case, we could be subject to severe penalties, including being prohibited from continuing its operations or unwinding the Contractual Arrangements. Since PRC administrative and court authorities have significant discretion in interpreting and implementing statutory provisions and contractual terms, it may be difficult to evaluate the outcome of administrative and court proceedings and the level of legal protection we enjoy. Our Cayman Islands holding company, our subsidiaries and Consolidated Affiliated Entities, and investors of our company face uncertainty about potential future actions by the PRC government that could affect the enforceability of the contractual arrangements with the Consolidated Affiliated Entities and, consequently, significantly affect the financial performance of the Consolidated Affiliated Entities and our company as a whole. See "Item 3. Key Information-D. Risk Factors-Risks Related to Corporate Structure."

We face various legal and operational risks and uncertainties associated with being based in and having our operations primarily in China and the evolving PRC laws and regulations. The PRC government has complex regulatory requirements on the ability of a Chinabased company, like us, to conduct its business, accept foreign investments or be listed on United States or other foreign exchange outside of China. For example, we face risks associated with regulatory approvals on offerings that are conducted overseas by and foreign investment in China-based issuers, the use of the Consolidated Affiliated Entities, anti-monopoly regulatory actions, and oversight on cybersecurity and data privacy. The PRC government may also influence our operations as the government deems appropriate to advance regulatory and societal goals and policy positions. The PRC government has also promulgated certain regulations and rules to exert more oversight and control over offerings and listings that are conducted overseas and/or foreign investment in China-based issuers. Any such action could result in a material adverse change in our operations and the value of our securities, limit or hinder our ability to offer or continue to offer securities to investors. Furthermore, implementation of industry-wide regulations directly targeting our operations could cause the value of our securities to significantly decline. For a detailed description of the related risks, see "Item 3. Key Information-D. Risk Factors-Risks Related to Doing Business in China-The approval of or filing with the CSRC or other PRC government authorities may be required under PRC law in connection with our issuance of securities overseas, and, if required, we cannot predict whether or for how long we will be able to obtain such approval or complete such filing" and "Item 3. Key Information-D. Risk Factors-Risks Related to Doing Business in China-PRC governmental authorities' complex regulatory requirements on offerings conducted overseas by, and foreign investment in, China-based issuers could limit or hinder our ability to offer or continue to offer securities to investors and result in a material adverse change in our operations and the value of our ADSs."

Additionally, uncertainties with respect to the PRC legal system, including risks and uncertainties regarding the enforcement of laws, and quickly evolving policies, laws and regulations in China, could adversely affect us. The PRC legal system is a civil law system based on written statutes. Prior court decisions may be cited for reference but have limited precedential value. Because certain recently enacted laws, rules and regulations are relatively new, and because of the limited number of published decisions and the nonbinding nature of these decisions, the interpretation and enforcement of these laws, rules and regulations involve uncertainties. Therefore, it is possible that our existing operations may be found not to be in full compliance with relevant laws and regulations in the future. Furthermore, the PRC legal system is based in part on government policies, some of which are not published or not on a timely basis. As a result, we may not be aware of our potential violation of these policies and rules. For a detailed description of the related risks, see "Item 3. Key Information—D. Risk Factors—Risks Related to Doing Business in China—PRC governmental authorities' complex regulatory requirements on offerings conducted overseas by, and foreign investment in, China-based issuers could limit or hinder our ability to offer or continue to offer securities to investors and result in a material adverse change in our operations and the value of our ADSs."

In addition, pursuant to the Holding Foreign Companies Accountable Act, or the HFCA Act, if the SEC determines that we have filed audit reports issued by a registered public accounting firm that has not been subject to inspections by the PCAOB for two consecutive years, the SEC will prohibit our shares or the ADSs from being traded on a national securities exchange or in the over-the-counter trading market in the United States. On December 16, 2021, the PCAOB issued the HFCA Act Determination Report, or 2021 determinations, according to which our independent registered public accounting firm is subject to the determinations that the PCAOB is unable to inspect or investigate completely. On April 12, 2022, we were identified by the SEC under the HFCA Act as having filed audit reports issued by a registered public accounting firm that cannot be inspected or investigated completely by the PCAOB in connection with our filing of the annual report on Form 20-F for the fiscal year ended December 31, 2021. On December 15, 2022, the PCAOB vacated its 2021 determinations and removed mainland China and Hong Kong from the list of jurisdictions where it is unable to inspect or investigate completely registered public accounting firms. Each year, the PCAOB will determine whether it can inspect and investigate completely registered public accounting firms in mainland China and Hong Kong, among other jurisdictions. If the PCAOB determines in the future that it no longer has full access to inspect and investigate completely accounting firms in mainland China and Hong Kong and we continue to use an accounting firm headquartered in one of these jurisdictions to issue an audit report on our financial statements filed with the SEC, we would be identified as a Commission-Identified Issuer again following the filing of the annual report on Form 20-F for the relevant fiscal year. There can be no assurance that we would not be identified as a Commission-Identified Issuer for any future fiscal year, and if we were so identified for two consecutive years, we would become subject to the prohibition on trading under the HFCA Act. A prohibition of being able to trade in the United States would substantially impair your ability to sell or purchase our ADSs when you wish to do so, and the risk and uncertainty associated with delisting would have a negative impact on the price of our ADSs. For a detailed description of the related risks, see "Item 3. Key Information-D. Risk Factors-Risks Related to Doing Business in China-Our ADSs may be prohibited from trading in the United States under the Holding Foreign Companies Accountable Act in the future if the PCAOB is unable to inspect or investigate completely auditors located in China. The delisting of our ADSs, or the threat of their being delisted, may materially and adversely affect the value of your investment."

#### **Enforceability of Civil Liabilities**

#### **Cayman Islands**

We are incorporated in the Cayman Islands as an exempted company with limited liability in order to enjoy the following benefits:

- political and economic stability;
- an effective judicial system;
- a favorable tax system;
- the absence of exchange control or currency restrictions; and
- the availability of professional and support services.

However, certain disadvantages accompany incorporation in the Cayman Islands. These disadvantages include, but are not limited to, the following:

- the Cayman Islands has a less developed body of securities laws as compared to the United States and these securities laws provide significantly less protection to investors; and
- Cayman Islands companies may not have standing to sue before the federal courts of the United States.

Our memorandum and articles of association do not contain provisions requiring that disputes, including those arising under the securities laws of the United States, between us, our officers, directors and shareholders, be arbitrated.

Substantially all of our operations are conducted in China, and substantially all of our assets are located in China. A majority of our directors and executive officers are nationals or residents of jurisdictions other than the United States and a substantial portion of their assets are located outside the United States. As a result, it may be difficult for a shareholder to effect service of process within the United States upon these persons, or to enforce against us or them judgments obtained in United States courts, including judgments predicated upon the civil liability provisions of the securities laws of the United States or any state in the United States.

Maples and Calder (Hong Kong) LLP, our counsel as to Cayman Islands law, has advised us that the courts of the Cayman Islands are unlikely to:

- recognize or enforce judgments of United States courts obtained against us or our directors or officers predicated upon the civil liability provisions of the securities laws of the United States or any state in the United States; or
- in original actions brought in the jurisdiction of the Cayman Islands, impose liabilities against us or our directors or
  officers predicated upon the securities laws of the United States or any state in the United States, so far as the liabilities
  imposed by those provisions are penal in nature.

Maples and Calder (Hong Kong) LLP has informed us that in those circumstances, although there is no statutory enforcement in the Cayman Islands of judgments obtained in the federal or state courts of the United States, the courts of the Cayman Islands will recognize and enforce a foreign money judgment of a foreign court of competent jurisdiction without retrial on the merits based on the principle that a judgment of a competent foreign court imposes upon the judgment debtor an obligation to pay the sum for which judgment has been given, provided such judgment (a) is given by a foreign court of competent jurisdiction, (b) imposes on the judgment debtor a liability to pay a liquidated sum for which the judgment has been given, (c) is final and conclusive, (d) is not in respect of taxes, a fine or a penalty, and (e) is not inconsistent with a Cayman Islands judgment in respect of the same manner, impeachable on the grounds of fraud and is not obtained in a manner and is not of a kind the enforcement of which is contrary to natural justice or the public policy of the Cayman Islands. However, the Cayman Islands courts are unlikely to enforce a judgment obtained from the U.S. courts under civil liability provisions of the U.S. federal securities law if such judgment is determined by the courts of the Cayman Islands to give rise to obligations to make payments that are penal or punitive in nature. A Cayman Islands court may stay enforcement proceedings if concurrent proceedings are being brought elsewhere.

#### PRC

We have been advised by Zhong Lun Law Firm, our PRC legal counsel, that there is uncertainty as to whether the courts of the PRC would enforce judgments of United States courts or Cayman courts obtained against us or these persons predicated upon the civil liability provisions of the United States federal and state securities laws. Zhong Lun Law Firm has further advised us that the recognition and enforcement of foreign judgments are provided for under PRC Civil Procedures Law. PRC courts may recognize and enforce foreign judgments in accordance with the requirements of PRC Civil Procedures Law based either on treaties between China and the country where the judgment is made or on reciprocity between jurisdictions. China does not have any treaties or other form of reciprocity with the United States or the Cayman Islands that provide for the reciprocal recognition and enforcement of foreign civil judgments. In addition, some of our directors and senior executive officers reside within China for a significant portion of the time and are PRC nationals. Furthermore, according to the PRC Civil Procedures Law, courts in the PRC will not enforce a foreign judgment against us or our directors and officers if they decide that the judgment violates the basic principles of PRC law or national sovereignty, security or public interest. As a result, it may be difficult or impossible for our shareholders to effect service of process upon us or these persons inside China, and it is uncertain whether and on what basis a PRC court would enforce a judgment rendered by a court in the United States or in the Cayman Islands. Under the PRC Civil Procedures Law and the PRC Law on Choice of Law for Foreign-related Civil Relationships, foreign shareholders may originate actions based on PRC law against us in the PRC, if they can establish sufficient nexus to the PRC for a PRC court to have jurisdiction, and meet other procedural requirements, including, among others, the plaintiff must have a direct interest in the case, and there must be a concrete claim, a factual basis and a cause for the suit. However, it would be difficult for foreign shareholders to establish sufficient nexus to the PRC by virtue only of holding the ADSs or ordinary shares.

For a detailed description of the related risks, see "Item 3. Key Information—D. Risk Factors—Risks Related to Our ADSs— Holders of your ordinary shares and/or ADSs may have difficulty effecting service of process and enforcing judgments obtained against us, our directors and our management, and the ability of U.S. or Hong Kong authorities to bring and enforce actions in the PRC may also be limited."

You should carefully consider all of the information in this annual report before making an investment in the ADSs. In particular, as we are a China based company incorporated in the Cayman Islands, you should pay special attention to subsections headed "Item 3. Key Information—D. Risk Factors—Risks Related to Corporate Structure" and "Item 3. Key Information—D. Risk Factors—Risks Related to Doing Business in China." Below please find a summary of the principal risks and uncertainties we face, organized under relevant headings:

#### **Risks Related to Corporate Structure**

- We are a Cayman Islands holding company primarily operating in China through our subsidiaries and Consolidated Affiliated Entities, including Noah Investment with which we have maintained Contractual Arrangements and its subsidiaries in the PRC. Investors thus are not purchasing, and may never directly hold, equity interests in the Consolidated Affiliated Entities. There are substantial uncertainties regarding the interpretation and application of current and future PRC laws, regulations, and rules relating to such agreements that establish the Contractual Arrangements for a portion of our China operations, including potential future actions by the PRC government, which could affect the enforceability of the Contractual Arrangements with Noah Investment and its subsidiaries and, consequently, significantly affect the financial condition and results of operations of us. If the PRC government finds that such agreements do not comply with PRC laws, regulations, and rules, or if these laws, regulations, and rules or the interpretation thereof change in the future, we could be subject to severe penalties or be forced to relinquish our interests in Noah Investment and its subsidiaries or forfeit its rights under the Contractual Arrangements.
- We rely on the Consolidated Affiliated Entities to operate a portion of our China operations, which may not be as effective as direct ownership in providing operational control.
- Contractual Arrangements among our PRC subsidiary, Noah Group, one of the Consolidated Affiliated Entities, Noah Investment, and Noah Investment's shareholders may be subject to scrutiny by the PRC tax authorities, who may determine that we or Noah Investment and its subsidiaries owe additional taxes, which could substantially reduce our consolidated net income and the value of your investment.
- Because certain shareholders of the Consolidated Affiliated Entities are our directors and executive officers, their fiduciary duties to us may conflict with their respective roles in the Consolidated Affiliated Entities. If any of the shareholders of the Consolidated Affiliated Entities fails to act in the best interests of our company or our shareholders, our business and results of operations may be materially and adversely affected.
- We may rely to a large extent on dividends and other distributions on equity paid by our PRC subsidiaries to fund any cash and financing requirements we may have, and any limitation on the ability of our PRC subsidiaries to pay dividends to us could have a material adverse effect on our ability to conduct our business.
- Our current corporate structure and business operations may be affected by the newly enacted Foreign Investment Law.
- PRC regulation of loans to and direct investment in PRC entities by offshore holding companies and governmental control of
  conversion of foreign currencies into Renminbi may delay or prevent us from using any offshore cash we may have to make
  loans to our PRC subsidiaries and Consolidated Affiliated Entities or to make additional capital contributions to our PRC
  subsidiaries, which could materially and adversely affect our liquidity and our ability to fund and expand our business.

#### Risks Related to Doing Business in China

- Our ADSs may be prohibited from trading in the United States under the Holding Foreign Companies Accountable Act in the future if the PCAOB is unable to inspect or investigate completely auditors located in China. The delisting of our ADSs, or the threat of their being delisted, may materially and adversely affect the value of your investment.
- Proceedings instituted by the SEC against certain PRC-based accounting firms, including our independent registered public accounting firm, could result in financial statements being determined to not be in compliance with the requirements of the U.S. Exchange Act.
- The approval of or filing with the CSRC or other PRC government authorities may be required under PRC law in connection with our issuance of securities overseas, and, if required, we cannot predict whether or for how long we will be able to obtain such approval or complete such filing.

- PRC governmental authorities' complex regulatory requirements on offerings conducted overseas by, and foreign investment in, China-based issuers could limit or hinder our ability to offer or continue to offer securities to investors and result in a material adverse change in our operations and the value of our ADSs.
- Our business is subject to various evolving PRC laws and regulations regarding data privacy and cybersecurity. Failure of cybersecurity and data privacy concerns could subject us to penalties, damage our reputation and brand, and harm our business and results of operations.

#### **Risks Related to Our Business**

- The investment products that we distribute or manage involve various risks and any failure to identify or fully appreciate such risks may negatively affect our reputation, client relationships, operations and prospects.
- Our reputation and brand recognition are crucial to our business. Any harm to our reputation or failure to maintain, protect, promote or enhance our brand recognition may materially and adversely affect our business, financial condition and results of operations.
- Our businesses may be adversely impacted by general economic and market conditions.
- The performance of our investment portfolio may affect the AUM, revenue and profitability of our asset management business.
- We may not be able to continue to grow at our historical rate of growth, and if we fail to manage our growth effectively, our business may be materially and adversely affected.
- Because a significant portion of the one-time commissions and recurring service fees we earn on the distribution of investment products are based on commission and fee rates, any decrease in these commission and fee rates may have an adverse effect on our revenues, cash flow and results of operations.
- The investment products we distribute are supplied by a limited number of product partners; and the renegotiation or termination of our relationships with such product partners could significantly impact our business.
- Because the laws and regulations governing the industries of wealth management, asset management and other businesses in China are developing and subject to further change, any failure to obtain or maintain requisite approvals, licenses or permits necessary to conduct our operations or any failure to comply with laws and regulations applicable to our business and services could harm our business.
- Some of our clients may redeem their investments from time to time, which could reduce our recurring service fees.
- Our lending business is subject to credit risks, which could adversely affect our results of operations.
- Our business involves relatively new business models which may not be successful.

#### **Risks Related to Our ADSs and Ordinary Shares**

- The market price for our ADSs and/or ordinary shares have been and may continue to be volatile.
- There is no assurance if and when we will pay dividends in the future. Therefore, you should not rely on an investment in our ADSs and/or ordinary shares as a source of future dividend income.
- Substantial future sales or perceived potential sales of our ADSs and/or ordinary shares in the public market could cause the price of our ADSs and/or ordinary shares to decline.



- We adopt different practices as to certain matters as compared with many other companies listed on the Hong Kong Stock Exchange.
- Techniques employed by short sellers may drive down the trading price of our ADSs and/or ordinary shares.
- If securities or industry analysts do not publish research or reports about our business, or if they adversely change their recommendations regarding our ADSs and/or ordinary shares, the market price for our ADSs and /or ordinary shares and trading volume could decline.
- Holders of our ordinary shares and/or ADSs may have difficulty effecting service of process and enforcing judgments obtained against us, our directors and our management, and the ability of U.S. or Hong Kong authorities to bring and enforce actions in the PRC may also be limited.
- There is uncertainty as to whether Hong Kong stamp duty will apply to the trading or conversion of our ADSs.

#### Permits and Permission Required from the PRC Authorities for Our Operations

Our PRC subsidiaries and the Consolidated Affiliated Entities have obtained all material licenses and approvals required for our operations in China. Given the uncertainties of interpretation and implementation of relevant laws and regulations and the enforcement practice by relevant government authorities, we may be required to obtain additional licenses, permits, filings, or approvals for our business operations in the future. If we fail to obtain or maintain the required licenses, permits and approvals, we may be subject to fines, confiscation of the income derived from the related business, the suspension of operations and adverse publicity arising from such non-compliance with government regulations. In addition, there can be no assurance that we will be able to obtain, maintain and renew all of the approvals, licenses and permits required for our business operations upon their expiration in a timely manner or at all, which may materially impact our business operations.

In addition, the PRC government has promulgated certain regulations and rules to exert more oversight and control over offerings that are conducted overseas and/or foreign investment in China-based issuers. On February 17, 2023, the CSRC promulgated the Trial Administrative Measures of Overseas Securities Offering and Listing by Domestic Companies (the "Trial Measures") as well as five supporting guidelines (together with Trial Measures, the "Filing Measures"), which took effect on March 31, 2023 and implemented a filing-based regulatory system over PRC domestic companies seeking to offer or list equity securities in an overseas market, whether through direct or indirect form. The Filing Measures stipulate certain circumstances under which the overseas offering or listing would be prohibited, as well as the measures taken by a PRC domestic company required by the CSRC if it falls into any of such circumstances prior to the overseas offering or listing, such as postponement or termination of the proposed overseas offering or listing, and reporting to the CSRC and competent authorities under the State Council in a timely manner. According to the Filing Measures and the Notice on Administrative Arrangement of Overseas Securities Offering and Listing of Domestic Companies issued by the CSRC on February 17, 2023, our future issuances of equity securities, such as shares, convertible bonds and exchangeable bonds, etc., to foreign investors and listings are subject to the filing requirement. For detailed information, see "Item 3. Key Information—D. Risk Factors—Risks Related to Doing Business in China—The approval of or filing with the CSRC or other PRC government authorities may be required under PRC law in connection with our issuance of securities overseas, and, if required, we cannot predict whether or for how long we will be able to obtain such approval or complete such filing."

#### Transfer of Funds and Other Assets between Our Company, Its Subsidiaries and the Consolidated Affiliated Entities

Noah Holdings Limited is a holding company incorporated in the Cayman Islands. We conduct business in the PRC through our PRC subsidiaries and Consolidated Affiliated Entities. Under PRC law, we may provide funding to our PRC subsidiaries only through capital contributions or loans, and to the Consolidated Affiliated Entities only through loans, subject to the satisfaction of applicable government registration and approval requirements.

We may also rely significantly on dividends and other distributions by our PRC subsidiaries for our cash and financing requirements, including the funds necessary to pay dividends and other cash distributions to our shareholders and pay any debt we may incur. If our PRC subsidiaries incur debt on their own behalf in the future, the instruments governing the debt may restrict their ability to pay dividends or make other distributions to us. Under the Contractual Arrangements, we, through our PRC subsidiary Noah Group, are also entitled to substantially all of the economic benefits of the Consolidated Affiliated Entities in the form of service fees and license fees. For risks relating to the fund flows of our operations in China, see "Item 3. Key Information—D. Risk Factors—Risks Related to Doing Business in China—PRC regulations relating to offshore investment activities by PRC residents may subject our PRC resident beneficial owners or our PRC subsidiaries to liability or penalties, limit our ability to inject capital into our PRC subsidiaries, limit our PRC subsidiaries' ability to increase its registered capital or distribute profits to us, or may otherwise adversely affect us" and "Item 3. Key Information—D. Risk Factors—Risks Related to Doing Business in China—The dividends we receive from our PRC subsidiaries may be subject to PRC tax under the PRC Enterprise Income Tax Law, which would have a material adverse effect on our financial condition and results of operations. In addition, if we are classified as a PRC resident enterprise for PRC income tax purposes, such classification could result in unfavorable tax consequences to us and our non-PRC shareholders or ADS holders." In addition, the PRC tax authorities may require us to adjust our taxable income under the Contractual Arrangements, which would materially and adversely affect its ability to pay dividends and other distributions to us.

Our PRC subsidiaries are permitted to pay dividends to us only out of their retained earnings, if any, as determined in accordance with PRC accounting standards and regulations. Under PRC laws, each of our PRC subsidiaries and the Consolidated Affiliated Entities are required to set aside at least 10% of its after-tax profits each year, if any, to fund a statutory reserve until such reserve reaches 50% of its registered capital. Although the statutory reserves can be used, among other ways, to increase the registered capital and eliminate future losses in excess of retained earnings of the respective companies, the reserve funds are not distributable as cash dividends except in the event of liquidation. As a result of these PRC laws and regulations, our PRC subsidiaries are restricted in their ability to transfer a portion of their net assets, including general reserve and registered capital, either in the form of dividends, loans or advances. Such restricted portion amounted to RMB2,040.5 million, RMB2,950.5 million and RMB2,826.6 million (US\$409.8 million) as of December 31, 2020, 2021 and 2022, respectively.

Under the Contractual Arrangements, Noah Group provides certain support services to the Consolidated Affiliated Entities and is entitled to receive service fees from the Consolidated Affiliated Entities in exchange. The Contractual Arrangements provide that the Consolidated Affiliated Entities shall pay Noah Group a service fee on a quarterly basis. The amount of the service fees shall be verified and determined according to actual services provided by Noah Group, provided that the total service fees shall be equal to the revenue less expenses and the license fees. The license fees are paid by the Consolidated Affiliated Entities to Noah Group on a yearly basis, in consideration of the intellectual property rights licenses granted by Noah Group. The amount of the license fees shall be determined by the board of Noah Group. Pursuant to the Contractual Arrangements, Noah Group is entitled to collect all or part of the revenue as the agent of the Consolidated Affiliated Entities, subject to a joint decision by the parties. Under that circumstance, Noah Group shall deduct the service fees from the revenue it collects on behalf of the Consolidated Affiliated Entities. During the three years ended December 31, 2020, 2021 and 2022, Noah Group did not charge any service fees or licenses fees from the Consolidated Affiliated Entities under the Consolidated Affiliated Entities and oue Subsidiaries" for other services provided, cash flows or transfer of other assets between our company, our subsidiaries and the Consolidated Affiliated Entities during the three years ended December 31, 2020, 2021 and 2022, 2021 and 2022.

Neither the PRC subsidiaries of our Company nor the Consolidated Affiliated Entities is obligated to make dividends or distributions to our company under the Contractual Arrangements. On March 28, 2023, we announced that our board of directors recommended a final dividend in cash. This recommendation is subject to the approval by our shareholders at the annual general meeting to be held on or around June 12, 2023. See "Item 8. Financial Information-A. Consolidated Statements and Other Financial Information-Dividend Policy."

Furthermore, cash transfers from our PRC subsidiaries to our subsidiaries outside of China are subject to PRC government control of currency conversion. Restrictions on the availability of foreign currency may affect the ability of our PRC subsidiaries and Consolidated Affiliated Entities to remit sufficient foreign currency to pay dividends or other payments to us, or otherwise satisfy their foreign currency denominated obligations. See "Item 3. Key Information—D. Risk Factors—Risks Related to Doing Business in China—PRC foreign exchange control regulations restricting the conversion of Renminbi into foreign currencies may limit our ability to utilize our revenues effectively and affect the value of your investment."

#### Financial Information Related to the Consolidated Affiliated Entities

The following tables set forth the summary condensed consolidated balance sheets data as of December 31, 2021 and 2022 and the summary of the condensed consolidated statements of operations and cash flows for the years ended December 31, 2020, 2021 and 2022 of (i) our company, (ii) our subsidiaries other than Noah Group, (iii) Noah Group, which is the primary beneficiary of the Consolidated Affiliated Entities, (iv) the Consolidated Affiliated Entities, and (v) eliminating adjustments. Our consolidated financial statements are prepared and presented in accordance with accounting principles generally accepted in the United States. Our subsidiaries' and Consolidated Affiliated Entities' historical results are not necessarily indicative of results expected for future periods. You should read this information together with our consolidated financial statements and the related notes and "Item 5. Operating and Financial Review and Prospects" included elsewhere in this annual report.

#### Selected Condensed Consolidated Balance Sheets Data

			As of De	cember 31, 2022		
	Our company	Our Subsidiaries Other than Noah Group	Noah Group (RMB	Consolidated Affiliated Entities in thousands)	Eliminations of Adjustments	Consolidated Total
Assets			, i i i i i i i i i i i i i i i i i i i	,		
Cash and cash equivalents	349,845	2,482,018	5,323	1,566,729		4,403,915
Restricted cash	—	21,287		1,916		23,203
Short-term investments		233,385		82,594	—	315,979
Accounts receivable and contract assets, net	—	335,983	166	161,957		498,106
Amounts due from related parties, net	823	113,810	41,214	287,577		443,424
Loans receivables, net	—	396,975		68,805		465,780
Investments in subsidiaries and the						
Consolidated Affiliated Entities	9,636,776		5,481,095	—	(15,117,871)	—
Amounts due from internal companies			929,380		(929,380)	
Long-term investments		425,103	—	348,992		774,095
Investment in affiliates	361,831	269,975	1,314	858,700		1,491,820
Property and equipment, net	—	2,446,935	3,688	35,694		2,486,317
Operating lease right-of-use assets, net	—	154,594	—	13,598	—	168,192
Deferred tax assets		265,589	78,747	92,105	—	436,441
Other assets	724	192,883	28,603	68,653	—	290,863
Total assets	10,349,999	7,338,537	6,569,530	3,587,320	(16,047,251)	11,798,135
Liabilities						
Accrued payroll and welfare expenses		387,336	45,486	236,131		668,953
Income tax payable		3,749		123,099		126,848
Amounts due to internal companies	467,178	406,440	—	55,762	(929,380)	_
Deferred revenue		59,351		8,616	—	67,967
Contingent liabilities	469,018	99,000				568,018
Deferred tax liabilities		212,049	20,000	17,719	—	249,768
Operating lease liabilities, non-current		76,321		6,850		83,171
Other liabilities	8,107	296,870	35,339	192,619		532,935
Total liabilities	944,303	1,541,116	100,825	640,796	(929,380)	2,297,660
Total net assets	9,405,696	5,797,421	6,468,705	2,946,524	(15,117,871)	9,500,475

			As of D	ecember 31, 2021		
	Our company	Our Subsidiaries Other than Noah Group	<u>Noah Group</u> (RMI	Consolidated Affiliated Entities 3 in thousands)	Eliminations of Adjustments	Consolidated total
Assets						
Cash and cash equivalents	224,145	1,993,930	5,049	1,181,479		3,404,603
Restricted cash			—	510		510
Short-term investments		83,141		9,662	_	92,803
Accounts receivable and contract assets, net		332,377		475,652	—	808,029
Amounts due from related parties, net	760	135,302	38,583	276,744	_	451,389
Loans receivables, net		544,882		50,884	—	595,766
Investments in subsidiaries and the						
Consolidated Affiliated Entities	8,538,829		5,349,728	_	(13,888,557)	_
Amounts due from internal companies		53,364	701,389		(754,753)	
Long-term investments		367,852		300,720	—	668,572
Investment in affiliates	301,509	245,122	1,314	854,138	—	1,402,083
Property and equipment, net		2,533,665	3,299	43,971	—	2,580,935
Operating lease right-of-use assets, net		208,621		15,031	—	223,652
Deferred tax assets		211,166	61,427	63,312	—	335,905
Other assets	637	211,166	52,872	60,867	—	325,542
Total assets	9,065,880	6,920,588	6,213,661	3,332,970	(14,643,310)	10,889,789
Liabilities						
Accrued payroll and welfare expenses		522,641	42,253	381,653	_	946,547
Income tax payable		41,034		149,226	—	190,260
Amounts due to internal companies	575,428			179,325	(754,753)	
Deferred revenue		56,910	—	6,721	—	63,631
Contingent liabilities	433,345			—	—	433,345
Deferred tax liabilities		233,880		254	—	234,134
Operating lease liabilities, non-current		115,444		15,512	—	130,956
Other liabilities	16,332	400,682	40,404	291,857		749,275
Total liabilities	1,025,105	1,370,591	82,657	1,024,548	(754,753)	2,748,148
Total net assets	8,040,775	5,549,997	6,131,004	2,308,422	(13,888,557)	8,141,641

#### Selected Condensed Consolidated Statements of Operations Data

	For the year ended December 31, 2022								
	Our company	Our Subsidiaries other than Noah Group	Noah Group (RMB in	Consolidated <u>Affiliated Entities</u> thousands)	Eliminations of Adjustments	Consolidated total			
Net revenue	_	1,960,197	95,892	1,282,220	(237,937)	3,100,372			
Total operating cost and expenses	(32,302)	(1,454,846)	(175,719)	(586,993)	237,937	(2,011,923)			
(Loss) income from operations	(32,302)	505,351	(79,827)	685,227		1,088,449			
Total other income (expenses)	15,333	(69,688)	10,029	105,426	_	61,100			
Income tax expenses	_	(68,632)	(2,681)	(195,795)	_	(267,108)			
Income from equity in affiliates	51,459	(15,476)	_	53,165		89,148			
Income from equity in subsidiaries and the Consolidated Affiliated Entities Net income	<u>942,081</u> 976,571	351,555	277,970 205,491	658,023	(1,220,051) (1,220,051)	971,589			

	For the year ended December 31, 2021								
	Our company	Our Subsidiaries other than Noah Group	Noah Group (RMB in	Consolidated <u>Affiliated Entities</u> thousands)	Eliminations of Adjustments	Consolidated total			
Net revenue	_	2,975,886	46,221	978,589	(234,121)	4,293,094			
Total operating cost and expenses	(42,240)	(2,238,991)	(179,871)	(524,913)	234,121	(3,094,196)			
(Loss) income from operations	(42,240)	736,895	(133,650)	453,676		1,198,898			
Total other (expenses) income	(21,853)	103,108	(5,979)	68,444		99,144			
Income tax expenses	_	(133,024)	34,530	(128,563)	—	(293,940)			
Income from equity in affiliates	68,388	83,485	—	(258)		301,979			
Income from equity in subsidiaries and the Consolidated Affiliated Entities	1,309,836		790,762		(2,100,598)				
Net income	1,314,131	790,464	685,663	393,299	(2,100,598)	1,306,081			

	For the year ended December 31, 2020								
	Our company	Our Subsidiaries other than Noah Group	Noah Group (RMB in	Consolidated <u>Affiliated Entities</u> thousands)	Eliminations of Adjustments	Consolidated total			
Net revenue	_	2,511,001	2,905	978,589	(186,669)	3,305,826			
Total operating cost and expenses	(5,944)	(1,625,523)	(77,639)	(524,913)	186,669	(2,047,350)			
(Loss) income from operations	(5,944)	885,478	(74,734)	453,676	_	1,258,476			
Total other (expenses) income	(1,793,649)	(170,939)	52,349	68,444	_	(1,843,795)			
Income tax expenses	(3,058)	(145,545)	18,706	(128,563)		(258,460)			
Income from equity in affiliates	78,768	21,747		(258)		100,257			
Income from equity in subsidiaries and the Consolidated Affiliated Entities Net income	<u> </u>	590,741	703,015 699,336	393,299	(1,681,673) (1,681,673)	(743,522)			

#### Selected Condensed Consolidated Cash Flows Data

	For the year ended December 31, 2022						
	Our company	Our Subsidiaries other than <u>Noah Group</u>	<u>Noah Group</u> (RMB	Consolidated <u>Affiliated Entities</u> in thousands)	Eliminations of Adjustments	Consolidated total	
Net cash provided by (used in) operating							
activities	55,195	(39,428)	(44,810)	661,944		632,901	
Net cash (used in) provided by investing							
activities	(17,492)	321,986	(614)	(275,289)	45,698	74,289	
Net cash provided by financing activities	87,997	145,764	45,698	_	(45,698)	233,761	

	For the year ended December 31, 2021						
	Our company	Our Subsidiaries other than <u>Noah Group</u>	<u>Noah Group</u> (RMB	Consolidated <u>Affiliated Entities</u> in thousands)	Eliminations of Adjustments	Consolidated total	
Net cash provided by (used in) operating							
activities	63,125	(105,959)	1,002,272	562,400		1,521,838	
Net cash used in investing activities	(1,120,785)	(719,823)	(2,100,280)	(207,114)	1,575,908	(2,572,094)	
Net cash provided by (used in) financing							
activities	93,861	(115,391)	1,100,733	(16,416)	(1,575,908)	(513,121)	

	For the year ended December 31, 2020					
	<u>Our company</u>	Our Subsidiaries other than <u>Noah Group</u>	<u>Noah Group</u> (RMB	Consolidated Affiliated Entities in thousands)	Eliminations of Adjustments	Consolidated total
Net cash provided by (used in) operating						
activities	412,444	702,787	142,981	(409,359)	(52,500)	796,353
Net cash (used in) provided by investing						
activities	57,424	36,440	(141,996)	357,026	43,690	352,584
Net cash used in financing activities	(248,238)	(131,994)	_		8,810	(371,422)

#### Intercompany Revenues between the Consolidated Affiliated Entities and Our Subsidiaries

The intercompany services between the Consolidated Affiliated Entities and our subsidiaries principally consist of shared services within the group, including the support of information technology, marketing activities, strategic development, human resources and legal consulting.

The Consolidated Affiliated Entities provide shared services to our subsidiaries, the amounts of which were RMB43.1 million, RMB38.3 million and RMB64.4 million (US\$9.3 million), for the years ended December 31, 2020, 2021 and 2022, respectively. The intercompany service charge is eliminated at the consolidation level.

Our subsidiaries provide investment consulting services and shared services to the Consolidated Affiliated Entities, the amounts of which were RMB141.7 million, RMB187.0 million and RMB264.4 million (US\$38.3 million) for the years ended December 31, 2020, 2021 and 2022, respectively. The intercompany service charge is eliminated at the consolidation level.

For the years ended December 31, 2020, 2021 and 2022, cash paid by the Consolidated Affiliated Entities to our subsidiaries for the services rendered were RMB538.5 million, RMB112.8 million and RMB323.5 million (US\$46.9 million), respectively.

#### Dividends or Distributions Made to the Holding Company

The income of our holding company attributable to our non-PRC subsidiaries was RMB331.4 million, RMB655.4 million and RMB551.2 million (US\$79.9 million) for the years ended December 31, 2020, 2021 and 2022, respectively. Among which, Gopher CCM Limited made distributions of RMB12.1 million to our holding company for the year ended December 31, 2021. Gopher CCM Limited generated revenue through direct equity investments and is not subject to tax on income or capital gains under the current laws of the Cayman Islands where it was incorporated. No dividend or distribution was made to our holding company by our non-PRC subsidiaries for the year ended December 31, 2020 and 2022.

The income (loss) of our holding company attributable to our PRC-based subsidiaries was RMB253.9 million, RMB38.0 million and RMB(267.2) million (US\$38.7 million) for the years ended December 31, 2020, and 2021 and 2022, respectively. Among which, Noah Group made distributions of RMB5.0 million (US\$0.7 million) to our holding company for the year ended December 31, 2022, and paid RMB0.5 million (US\$0.1 million) dividend tax to PRC tax authorities. No dividends or distributions have been made to our holding company by our PRC-based subsidiaries for the years ended December 31, 2020 and 2021.

The income of our holding company attributable to the Consolidated Affiliated Entities was RMB393.3 million, RMB616.4 million and RMB658.0 million (US\$95.4 million) for the years ended December 31, 2020, 2021 and 2022, respectively. No dividends or distributions have been made to our holding company by the Consolidated Affiliated Entities.

#### A. [Reserved]

#### B. Capitalization and Indebtedness

Not applicable.

#### C. <u>Reasons for the Offer and Use of Proceeds</u>

Not applicable.

#### D. <u>Risk Factors</u>

#### **Risks Related to Corporate Structure**

We are a Cayman Islands holding company primarily operating in China through our subsidiaries and Consolidated Affiliated Entities, including Noah Investment with which we have maintained Contractual Arrangements and its subsidiaries in the PRC. Investors thus are not purchasing, and may never directly hold, equity interests in the Consolidated Affiliated Entities. There are substantial uncertainties regarding the interpretation and application of current and future PRC laws, regulations, and rules relating to such agreements that establish the Contractual Arrangements for a portion of our China operations, including potential future actions by the PRC government, which could affect the enforceability of the Contractual Arrangements with Noah Investment and its subsidiaries and, consequently, significantly affect the financial condition and results of operations of our company. If the PRC government finds that such agreements do not comply with PRC laws, regulations, and rules, or if these laws, regulations, and rules or the interpretation thereof change in the future, we could be subject to severe penalties or be forced to relinquish our interests in Noah Investment and its subsidiaries or forfeit its rights under the Contractual Arrangements.

We operate our domestic asset management business under the Contractual Arrangements. In our domestic asset management business, we act as the general partner of relevant investment funds which investment portfolio includes, among others, investments in third-party managed funds and equity investments into private companies. The PRC government regulates certain businesses through strict business licensing requirements and laws and regulations, including restrictions on foreign investment. These third-party managed funds or investee companies may target or operate certain businesses that are subject to foreign investment restrictions, which may require that investors shall not be foreign-invested enterprises ("FIEs") or their foreign ownership percentage shall be limited to a specified ceiling to the extent permitted by relevant foreign investment regulations. We adopted the Contractual Arrangements because if we were to conduct our domestic asset management business through our PRC subsidiaries which are FIEs, we may lose the accessibility to the investments in certain businesses that are subject to foreign investment restrictions. Therefore, we rely on the Contractual Arrangements that we entered into with Noah Investment and its shareholders to carry out our domestic asset management business. The Contractual Arrangements with Noah Investment and its shareholders enable us to (1) be considered as the primary beneficiary of Noah Investment and its subsidiaries for accounting purposes and consolidate the financial results of the Consolidated Affiliated Entities; (2) receive substantially all of the economic benefits from Noah Investment and its subsidiaries in consideration for the services provided by Noah Group; and (3) have an exclusive option to purchase all or part of the equity interests in Noah Investment when and to the extent permitted by PRC law, or request any existing shareholder of Noah Investment to transfer any or part of the equity interests in Noah Investment to another PRC person or entity designated by us at any time at our discretion. Because of the Contractual Arrangements, we are the primary beneficiary of Noah Investment and its subsidiaries and hence treat them as the Consolidated Affiliated Entities and consolidate their results of operations into ours. In addition, we hold the required licenses and permits necessary to conduct our asset management business in China through the Consolidated Affiliated Entities. Investors of our ADSs are not purchasing equity interest in the Consolidated Affiliated Entities in China but instead are purchasing equity interest in a Cayman Islands holding company with no direct equity ownership of the Consolidated Affiliated Entities. For further details on the Contractual Arrangements, see "Item 4. Information on the Company—C. Organizational Structure—Contractual Arrangements."

One of the shareholders of Noah Investment ceased to be a PRC citizen in 2018. According to the provisions of the Regulations on Mergers and Acquisitions of Domestic Enterprises by Foreign Investors (Revised in 2009) issued by the MOFCOM on June 22, 2009, the change of nationality of a shareholder of a domestic company who is a natural person will not cause our company to cease to be deemed a domestic company. However, if the funds for which we have been acting, or will act as the general partner or fund manager invest into other equity investment funds or investee companies in China, it is possible that these funds or investee companies may be recognized by PRC governmental authorities as having foreign ultimate beneficiaries. This may result in violation of foreign investment restrictions by these funds or investee companies or limit our potential investment opportunities due to restrictions on foreign investments in certain industries in China, thus adversely affect our domestic asset management business.

We believe that our corporate structure and the Contractual Arrangements do not result in a violation of the current applicable PRC laws and regulations. Our PRC legal counsel, Zhong Lun Law Firm, based on its understanding of PRC laws and regulations currently in effect, is of the opinion that each of the contracts under the Contractual Arrangements among our wholly-owned PRC subsidiary, Noah Group, Noah Investment, and its shareholders, is valid, legal and binding in accordance with its terms. However, we have been further advised by our PRC legal counsel that as there are substantial uncertainties regarding the interpretation and application of PRC laws and regulations and regulatory measures concerning the foreign investment restrictions and administrative licenses and permits related to various underlying industries, there can be no assurance that the PRC government authorities or courts, or other authorities that regulate the industries that our funds are directly or indirectly investing into, would agree that our corporate structure or any of the contracts under the Contractual Arrangements comply with PRC licensing, registration or other regulatory requirements, with existing policies or with requirements or policies that may be adopted in the future. PRC laws and regulations governing the legality, validity and enforceability of the Contractual Arrangements are uncertain and the relevant government authorities have broad discretion in interpreting these laws and regulations.

We believe that our corporate structure and the Contractual Arrangements do not result in a violation of the current applicable PRC laws and regulations. Our PRC Legal Adviser, based on its understanding of PRC laws and regulations currently in effect, is of the opinion that each of the contracts under the Contractual Arrangements among our wholly-owned PRC subsidiary, Noah Group, Noah Investment, and its shareholders, is valid, legal and binding in accordance with its terms. However, we have been further advised by our PRC Legal Adviser that as there are substantial uncertainties regarding the interpretation and application of PRC laws and regulations and relevant regulatory measures concerning the foreign investment restrictions and administrative licenses and permits related to various underlying industries, there can be no assurance that the PRC government authorities or courts, or other authorities that regulate the industries that our funds are directly or indirectly investing into, would agree that our corporate structure or any of the contracts under the Contractual Arrangements comply with PRC licensing, registration or other regulatory requirements, with existing policies or with requirements or policies that may be adopted in the future. PRC laws and regulations governing the legality, validity and enforceability of the Contractual Arrangements are uncertain and the relevant government authorities have broad discretion in interpreting these laws and regulations.

If our corporate structure and the Contractual Arrangements are deemed by relevant regulatory authorities to be illegal, either in whole or in part, we may lose control of the Consolidated Affiliated Entities and have to modify such structure to comply with regulatory requirements. However, there can be no assurance that we can achieve this without material disruption to our business. Further, if our corporate structure and the Contractual Arrangements are found to be in violation of any existing or future PRC laws or regulations, the relevant regulatory authorities would have broad discretion in dealing with such violations, including:

- revoking our business and operating licenses;
- levying fines on us;
- confiscating any of our income that they deem to be obtained through illegal operations;
- shutting down our services;
- discontinuing or restricting our operations in China;
- imposing conditions or requirements with which we may not be able to comply;
- requiring us to change our corporate structure and the Contractual Arrangements;
- restricting or prohibiting our use of the proceeds from overseas offering to finance the Consolidated Affiliated Entities' business and operations; and
- taking other regulatory or enforcement actions that could be harmful to our business.

As of the date of this annual report, we had not encountered any interference or encumbrance from any PRC regulators in operating our business through the Consolidated Affiliated Entities under the Contractual Arrangements. However, new PRC laws, rules and regulations may be introduced to impose additional requirements that may be applicable to our corporate structure and the Contractual Arrangements. Occurrence of any of these events could materially and adversely affect our business, financial condition and results of operations. In addition, if the imposition of any of these penalties or requirement to restructure our corporate structure causes us to lose the rights to direct the activities of the Consolidated Affiliated Entities or our right to receive its economic benefits, we would no longer be able to consolidate the financial results of the Consolidated Affiliated Entities in our consolidated financial statements.

## We rely on the Consolidated Affiliated Entities to operate a portion of our China operations, which may not be as effective as direct ownership in providing operational control.

As noted above, we rely on the Consolidated Affiliated Entities, to operate a portion of our operations in China. The Contractual Arrangements may not be as effective as direct ownership in providing us with control over the Consolidated Affiliated Entities. If Noah Investment or its shareholders fail to perform their respective obligations under the Contractual Arrangements, our recourse to the assets held by the Consolidated Affiliated Entities is indirect and we may have to incur substantial costs and expend significant resources to enforce such arrangements in reliance on legal remedies under PRC law. These remedies may not always be effective, particularly in light of uncertainties in the PRC legal system. Furthermore, in connection with litigation, arbitration or other judicial or dispute resolution proceedings, assets under the name of any of record holder of equity interests in the Consolidated Affiliated Entities, including such equity interests, may be put under court custody. As a consequence, we cannot be certain that the equity interests will be disposed pursuant to the Contractual Arrangement or ownership by the record holder of the equity interests. In addition, we may lose the ability to use and enjoy assets held by any of the Consolidated Affiliated Entities that are important to the operation of our business if those Consolidated Affiliated Entities declare bankruptcy or become subject to dissolution or liquidation proceedings. The Contractual Arrangements are governed by PRC law and provide for the resolution of disputes through arbitration in the PRC. Accordingly, these contracts would be interpreted in accordance with PRC law and any disputes would be resolved in accordance with PRC legal procedures. Under the Contractual Arrangements, as a legal matter, if our Noah Investment or its shareholders fail to perform their respective obligations under the Contractual Arrangements, we may have to incur substantial costs and expend additional resources to enforce such arrangements. We may also have to rely on legal remedies under PRC law, including seeking specific performance or injunctive relief, and claiming damages, which we cannot assure you will be effective. However, the legal environment in the PRC is not as developed as in other jurisdictions, such as the United States. As a result, uncertainties in the PRC legal system could limit our ability to enforce the Contractual Arrangements, which may make it difficult to exert effective control over the Consolidated Affiliated Entities, and our ability to conduct our business may be negatively affected.

# Contractual Arrangements among our PRC subsidiary, Noah Group, one of the Consolidated Affiliated Entities, Noah Investment, and Noah Investment's shareholders may be subject to scrutiny by the PRC tax authorities, who may determine that we or Noah Investment and its subsidiaries owe additional taxes, which could substantially reduce our consolidated net income and the value of your investment.

Under applicable PRC laws and regulations, arrangements and transactions among related parties may be subject to audit or challenge by the PRC tax authorities. We are not able to determine whether the Contractual Arrangements that we have entered into among our PRC subsidiary, Noah Group, one of the Consolidated Affiliated Entities, Noah Investment, and Noah Investment's shareholders will be regarded by the PRC tax authorities as arm's length transactions. We could face material and adverse tax consequences if the PRC tax authorities determine that the Contractual Arrangements among Noah Group, Noah Investment, and Noah Investment's shareholders were not entered into on an arm's length basis or resulted in an impermissible reduction in taxes under applicable PRC laws, rules and regulations, and adjust Noah Investment's income in the form of a transfer pricing adjustment. A transfer pricing adjustment could, among other things, result in a reduction, for PRC tax purposes, of expense deductions recorded by Noah Investment, which could in turn increase its respective tax liabilities. In addition, the PRC tax authorities may impose punitive interest on Noah Investment for the adjusted but unpaid taxes at the rate of 5% over the basic Reminibi lending rate published by the PBOC according to applicable regulations. Although Noah Group did not generate any revenues from providing services to Noah Investment under the Contractual Arrangements in the past, if there are such revenues in the future and the PRC tax authorities decide to make transfer pricing adjustments on Noah Investment's net income, our consolidated net income may be adversely affected.

# Because certain shareholders of the Consolidated Affiliated Entities are our directors and executive officers, their fiduciary duties to us may conflict with their respective roles in the Consolidated Affiliated Entities. If any of the shareholders of the Consolidated Affiliated Entities fails to act in the best interests of our company or our shareholders, our business and results of operations may be materially and adversely affected.

Certain shareholders of Noah Investment, one of the Consolidated Affiliated Entities, are our directors and executive officers, including Ms. Jingbo Wang, our chairwoman and chief executive officer, Mr. Zhe Yin, our director, and Mr. Boquan He, our independent director. Conflicts of interest may arise between the dual roles of those individuals who are either our directors or executive officers and shareholders of the Consolidated Affiliated Entities. The fiduciary duties owed by these directors and officers to our company under Cayman Islands law, including their duties to act honestly, in good faith and in our best interests, may conflict with their roles as shareholders of the Consolidated Affiliated Entities, as what is in the best interest of the Consolidated Affiliated Entities may not be in the best interests of our company. In addition, these individuals may breach or cause Noah Investment and its subsidiaries to breach or refuse to renew the existing Contractual Arrangements with us. We do not have existing arrangements to address such potential conflicts of interest, other than to replace the current directors of Noah Investment, either by exercising our option under the exclusive option agreement with Noah Investment's shareholders to cause them to transfer all of their equity ownership in Noah Investment to a PRC entity or individual designated by us, and this new shareholder of Noah Investment could then appoint new directors of Noah Investment to replace the current directors, or cause our PRC subsidiary, Noah Group, in the capacity of the attorney-in-fact of Noah Investment's shareholders to directly appoint new directors of Noah Investment to replace these individuals.

We rely on Noah Investment's shareholders to comply with PRC law, which protects contracts and provides that directors and executive officers owe a duty of loyalty to our company and require them to avoid conflicts of interest and not to take advantage of their positions for personal gains. Although our independent directors or disinterested officers may take measures to prevent the parties with dual roles from making decisions that may favor themselves as shareholders of the Consolidated Affiliated Entities, we cannot assure you that these measures would be effective in all instances and that when conflicts arise, those individuals will act in the best interest of our company or that conflicts will be resolved in our favor. If we cannot resolve any conflicts of interest or disputes between us and those individuals, we would have to rely on legal proceedings, which may materially disrupt our business. There is also substantial uncertainty as to the outcome of any such legal proceeding.

## If we exercise the option to acquire equity ownership of Noah Investment, the ownership transfer may subject us to certain limitations and substantial costs.

Pursuant to the Contractual Arrangements, Noah Group or its designated person(s) has the exclusive option to elect to purchase at any time, when permitted by the then applicable PRC laws, all or any part of the equity interests in Noah Investment from its shareholder. The transfer price of the relevant equity interest shall be the minimum purchase price permitted under PRC law or a higher price as otherwise agreed by Noah Group. In the event that Noah Group exercises the options under the exclusive option agreement to acquire the equity interests in Noah Investment, the equity transfer price may be subject to review and tax adjustment by the relevant tax authority. Such tax amounts could be substantial and our financial condition may be adversely affected as a result.

## We may rely to a large extent on dividends and other distributions on equity paid by our PRC subsidiaries to fund any cash and financing requirements we may have, and any limitation on the ability of our PRC subsidiaries to pay dividends to us could have a material adverse effect on our ability to conduct our business.

We are a holding company, and we may rely to a large extent on dividends and other distributions on equity paid by our PRC subsidiaries for our cash and financing requirements, including the funds necessary to pay dividends and other cash distributions to our shareholders and any debt we may incur. If our PRC subsidiaries incur debt on their own behalf in the future, the instruments governing the debt may restrict their ability to pay dividends or make other distributions to us. In addition, the PRC tax authorities may require us to adjust our taxable income under the Contractual Arrangements that Noah Group currently has in place with the Consolidated Affiliated Entities in a manner that would materially and adversely affect its ability to pay dividends and other distributions to us.

In addition, our PRC subsidiaries and Consolidated Affiliated Entities are required to maintain certain statutory reserves and may also allocate a portion of their after-tax profits to staff welfare and bonus funds, which in each case are not distributable as cash dividends except in the event of liquidation. Any limitation on the ability of our PRC subsidiaries and affiliated entities to pay dividends or make other distributions to us could materially and adversely limit our ability to grow, make investments or acquisitions that could be beneficial to our business, pay dividends, or otherwise fund and conduct our business.

#### Our current corporate structure and business operations may be affected by the newly enacted Foreign Investment Law.

On March 15, 2019, the National People's Congress promulgated the Foreign Investment Law, which took effect on January 1, 2020 and replaced the previous laws regulating foreign investment in China, namely, the Sino-Foreign Equity Joint Venture Enterprise Law, the Sino-Foreign Cooperative Joint Venture Enterprise Law and the Wholly Foreign-Invested Enterprises Law together with their implementation rules and ancillary regulations. The Foreign Investment Law embodies an expected PRC regulatory trend to rationalize its foreign investment regulatory regime in line with prevailing international practice and the legislative efforts to unify the corporate legal requirements for both foreign and domestic investments. See "Item 4. Information on the Company—B. Business Overview—Regulations in China—Regulation on Foreign Investment."

The corporate structure implemented through the Contractual Arrangements structure has been adopted by many PRC-based companies, including us, to comply with laws and regulations in China. However, uncertainties still exist in relation to the interpretation and implementation of current and future PRC laws and regulations, including the Foreign Investment Law, especially in regard to the permissibility of the Contractual Arrangements. While the Foreign Investment Law does not comment on the concept of "de facto control" and does not define contractual arrangements as a form of foreign investment explicitly, it has a catch-all provision under the definition of "foreign investment" to include investments made by foreign investors in China through means stipulated by laws, administrative regulations, or provisions of the State Council. We cannot assure you that future laws and regulations will not provide for contractual arrangements as a form of foreign investment. Therefore, there can be no assurance that our control over the Consolidated Affiliated Entities under the Contractual Arrangements will not be deemed as foreign investment in the future. In the event that any possible implementing regulations of the Foreign Investment Law or any other future laws, administrative regulations, or provisions of the State Council deem contractual arrangements as a type of foreign investment, when the funds that we act as the general partner invest into other equity investment funds or companies in China (either directly or through the investments in other equity investment funds), there could be a risk that such funds or companies may be deemed as having foreign investment in their shareholding structure when governmental authorities review such funds or investee companies' applications for certain approvals or licenses in industries that are subject to foreign investment restrictions. Any such future changes in applicable laws or regulations could reduce the investment opportunities available to us.

# PRC regulation of loans to and direct investment in PRC entities by offshore holding companies and governmental control of conversion of foreign currencies into Renminbi may delay or prevent us from using any offshore cash we may have to make loans to our PRC subsidiaries and Consolidated Affiliated Entities or to make additional capital contributions to our PRC subsidiaries, which could materially and adversely affect our liquidity and our ability to fund and expand our business.

We are an offshore holding company conducting our operations in China through our PRC subsidiaries and Consolidated Affiliated Entities. We may make loans to our PRC subsidiaries and Consolidated Affiliated Entities, or we may make additional capital contributions to our PRC subsidiaries.

Any loans made by us to our PRC subsidiaries are subject to PRC regulations and foreign exchange loan registrations. For example, loans by us to our PRC subsidiaries to finance their activities cannot exceed statutory limits, i.e., the difference between its total amount of investment and its registered capital, or certain amount calculated based on elements including capital or net assets and the cross-border financing leverage ratio ("Macro-prudential Management Mode") under relevant PRC laws and the loans must be registered with the local counterpart of the SAFE, or filed with SAFE in its information system. We may also provide loans to the Consolidated Affiliated Entities or its subsidiaries or other domestic PRC entities under the Macro-prudential Management Mode. According to the Circular of the People's Bank of China and the State Administration of Foreign Exchange on Adjusting the Macro-prudent Adjustment Parameter for Cross-border Financing issued on January 7, 2021, the macro-prudent adjustment parameter for cross-border financing has been decreased to 1 from 1.25. Moreover, any medium or long-term loan to be provided by us to the Consolidated Affiliated Entities or its subsidiaries must also be registered with the NDRC. We may also decide to finance our PRC subsidiaries by means of capital contributions. These capital contributions must be recorded with the competent administration for market regulation.

On March 30, 2015, SAFE issued the Circular of the State Administration of Foreign Exchange on Reforming the Administrative Approach Regarding the Settlement of the Foreign Exchange Capital of Foreign-invested Enterprises ("SAFE Circular 19") which took effect and replaced previous regulations from June 1, 2015. Pursuant to SAFE Circular 19, up to 100% of foreign currency capital of a foreign-invested enterprise may be converted into RMB capital according to the actual operation, and within the business scope, of the enterprise in its discretion. Although SAFE Circular 19 allows for the use of RMB converted from the foreign currency-denominated capital for equity investments in the PRC, the restrictions continue to apply as to FIEs' use of the converted RMB for purposes beyond the business scope, for entrusted loans or for inter-company RMB loans. SAFE promulgated the Circular Regarding Further Promotion of the Facilitation of Cross-Border Trade and Investment on October 23, 2019 ("SAFE Circular 28"), pursuant to which all foreign-invested enterprises can make equity investments in the PRC with their capital funds in accordance with relevant laws and regulations. As SAFE Circular 28 is newly issued, its interpretation and implementation in actual practice are still subject to uncertainties.

In light of the various requirements imposed by PRC regulations on loans to and direct investment in PRC entities by offshore holding companies, we cannot assure you that we will be able to complete the necessary government registrations or the record-filings on a timely basis, if at all, with respect to future loans by us to our PRC subsidiaries or the Consolidated Affiliated Entities or with respect to future capital contributions by us to our PRC subsidiaries. If we fail to complete such registrations or record-filings, our ability to use any offshore cash we may have, including the proceeds we receive from any future offshore offering of equity or debt securities, and to capitalize or otherwise fund our PRC operations may be negatively affected, which could materially and adversely affect our liquidity and our ability to fund and expand our business.

#### **Risks Related to Doing Business in China**

#### Our ADSs may be prohibited from trading in the United States under the Holding Foreign Companies Accountable Act in the future if the PCAOB is unable to inspect or investigate completely auditors located in China. The delisting of our ADSs, or the threat of their being delisted, may materially and adversely affect the value of your investment.

Pursuant to the Holding Foreign Companies Accountable Act, or the HFCA Act, the SEC will identify a "Commission-Identified Issuer" if an issuer has filed an annual report containing an audit report issued by a registered public accounting firm that the PCAOB has determined it is unable to inspect or investigate completely because of a position taken by an authority in the foreign jurisdiction, and will then impose a trading prohibition on an issuer after it is identified as a Commission Identified Issuer for two consecutive years.

Our auditor, the independent registered public accounting firm that issues the audit report included in our annual report filed with the Securities and Exchange Commission, as an auditor of companies that are traded publicly in the United States and a firm registered with the PCAOB, is subject to laws in the United States pursuant to which the PCAOB conducts regular inspections to assess its compliance with the applicable professional standards.

On December 16, 2021, the PCAOB issued a report, or 2021 determination, to notify the SEC of its determination that the PCAOB was unable to inspect or investigate completely registered public accounting firms headquartered in mainland China and Hong Kong. The PCAOB identified our auditor as one of the registered public accounting firms that the PCAOB was unable to inspect or investigate completely. On April 12, 2022, we were identified by the SEC under the HFCA Act as having filed audit reports issued by a registered public accounting firm that cannot be inspected or investigated completely by the PCAOB in connection with our filing of the annual report on Form 20-F for the fiscal year ended December 31, 2021.

On December 15, 2022, the PCAOB vacated its 2021 determinations and removed mainland China and Hong Kong from the list of jurisdictions where it is unable to inspect or investigate completely registered public accounting firms. Each year, the PCAOB will determine whether it can inspect and investigate completely registered public accounting firms in mainland China and Hong Kong, among other jurisdictions. If the PCAOB determines in the future that it no longer has full access to inspect and investigate completely accounting firms in mainland China and Hong Kong and we continue to use an accounting firm headquartered in one of these jurisdictions to issue an audit report on our financial statements filed with the SEC, we would be identified as a Commission-Identified Issuer again following the filing of the annual report on Form 20-F for the relevant fiscal year. There can be no assurance that we would not be identified as a Commission-Identified Issuer for any future fiscal year, and if we were so identified for two consecutive years, we would become subject to the prohibition on trading under the HFCA Act. A prohibition of being able to trade in the United States would substantially impair your ability to sell or purchase our ADSs when you wish to do so, and the risk and uncertainty associated with delisting would have a negative impact on the price of our ADSs. Also, such a prohibition would significantly affect our ability to raise capital on terms acceptable to us, or at all, which would have a material adverse impact on our business, financial condition, and prospects.

## Proceedings instituted by the SEC against certain PRC-based accounting firms, including our independent registered public accounting firm, could result in financial statements being determined to not be in compliance with the requirements of the U.S. Exchange Act.

Starting in 2011 the Chinese affiliates of the "big four" accounting firms, including our independent registered public accounting firm, were affected by a conflict between U.S. and PRC law. Specifically, for certain U.S.-listed companies operating and audited in mainland China, the SEC and the PCAOB sought to obtain from the Chinese firms access to their audit work papers and related documents. The firms were, however, advised and directed that under PRC law, they could not respond directly to the U.S. regulators on those requests, and that requests by foreign regulators for access to such papers in China had to be channeled through the CSRC.

In late 2012, this impasse led the SEC to commence administrative proceedings under Rule 102(e) of its Rules of Practice and also under the Sarbanes-Oxley Act of 2002 against the Chinese accounting firms, including our independent registered public accounting firm. A first instance trial of the proceedings in July 2013 in the SEC's internal administrative court resulted in an adverse judgment against the firms. The administrative law judge proposed penalties on the firms including a temporary suspension of their right to practice before the SEC, although that proposed penalty did not take effect pending review by the Commissioners of the SEC. On February 6, 2015, before a review by the Commissioner had taken place, the firms reached a settlement with the SEC. Under the settlement, the SEC accepts that future requests by the SEC for the production of documents will normally be made to the CSRC. The firms will receive matching Section 106 requests, and are required to abide by a detailed set of procedures with respect to such requests, which in substance require them to facilitate production via the CSRC. If they fail to meet specified criteria, the SEC retains authority to impose a variety of additional remedial measures on the firms' performance of certain audit work, commencement of a new proceeding against a firm, or in extreme cases the resumption of the current proceeding against all four firms. If additional remedial measures are imposed on the PRC-based "big four" accounting firms, including our independent registered public accounting firm, in administrative proceedings brough the SEC alleging the firms' failure to meet specific criteria set by the SEC with respect to requests for the production of documents, we could be unable to timely file future financial statements in compliance with the requirements of the U.S. Exchange Act.

In the event that the SEC restarts the administrative proceedings, depending upon the final outcome, listed companies in the United States with major PRC operations may find it difficult or impossible to retain auditors in respect of their operations in the PRC, which could result in financial statements being determined to not be in compliance with the requirements of the U.S. Exchange Act, including possible delisting. Moreover, any negative news about any such future proceedings against these audit firms may cause investor uncertainty regarding China-based, U.S.-listed companies and the market price of our ADSs may be adversely affected.

If our independent registered public accounting firm was denied, even temporarily, the ability to practice before the SEC and we were unable to timely find another registered public accounting firm to audit and issue an opinion on our financial statements, our financial statements could be determined not to be in compliance with the requirements of the U.S. Exchange Act. Such a determination could ultimately lead to the delisting of our ADSs from NYSE, or deregistration from the SEC, or both, which would substantially reduce or effectively terminate the trading of our ADSs in the United States.

## The approval of or filing with the CSRC or other PRC government authorities may be required under PRC law in connection with our issuance of securities overseas, and, if required, we cannot predict whether or for how long we will be able to obtain such approval or complete such filing.

On July 6, 2021, the General Office of the Central Committee of the Communist Party of China and the General Office of the State Council issued the Opinions on Strictly Cracking Down Illegal Securities Activities in accordance with the Law (the "Opinions on Securities Activities"), which announced the plans to take effective measures to enhance the administration over illegal securities activities and the supervision on the offering and listing of PRC domestic companies in an overseas market, including promoting the construction of relevant regulatory systems.

On February 17, 2023, the CSRC promulgated the Trial Administrative Measures of Overseas Securities Offering and Listing by Domestic Companies (the "Trial Measures") as well as five supporting guidelines (together with Trial Measures, the "Filing Measures"), which took effect on March 31, 2023 and implemented a filing-based regulatory system over PRC domestic companies seeking to offer or list equity securities in an overseas market, whether through direct or indirect form. The Filing Measures stipulate certain circumstances under which the overseas offering or listing would be prohibited, as well as the measures taken by a PRC domestic company required by the CSRC if it falls into any of such circumstances prior to the overseas offering or listing, such as postponement or termination of the proposed overseas offering or listing, and reporting to the CSRC and competent authorities under the State Council in a timely manner. According to the Filing Measures and the Notice on Administrative Arrangement of Overseas Securities Offering and Listing of Domestic Companies issued by the CSRC on February 17, 2023, our future issuances of equity securities, such as shares, convertible bonds and exchangeable bonds, etc., to foreign investors and listings are subject to the filing requirement. For details, please see "Item 4. Information on the Company — B. Business Overview — Regulations in China — Regulations on Securities Offering and Listing Outside of the PRC."

On November 14, 2021, the Cyberspace Administration of China (the "CAC") publicly solicited opinions on the Regulations on Network Data Security Management (Draft for Comments), according to which, data processors seeking a public listing in Hong Kong that affect or may affect national security shall apply for cybersecurity review. On December 28, 2021, the Revised Cybersecurity Review Measures was released, which stipulate, among others, that the procurement of network products and services by critical information infrastructure operators and the data processing activities conducted by network platform operators which affect or may affect national security shall be subject to cybersecurity review. See also "—Risks Related to Our Business—Our business is subject to various evolving PRC laws and regulations regarding data privacy and cybersecurity. Failure of cybersecurity and data privacy concerns could subject us to penalties, damage our reputation and brand, and harm our business and results of operations."

The foregoing regulations are relevantly new and remain unclear on how they will be interpreted, amended and implemented by the relevant PRC governmental authorities. We cannot assure you that we will be able to strictly comply with the relevant regulatory requirements, including but not limited to completing the filing procedures with the CSRC for our future issuance or offering of securities, on a timely manner, or at all.In addition, we cannot assure you that any new rules or regulations promulgated in the future will not impose additional requirements on any of our future proposed offering of securities overseas or the listing of our ADSs, and to what extent the filing documents may satisfy the requirements of the CSRC. If it is determined in the future that any additional approvals, filings, registrations or other kind of governmental authorisation from the CSRC or other PRC governmental authorities are required for any of our future offerings of securities overseas or to maintain the listing status of our ADSs, it is uncertain whether we can or how long it will take us to obtain such authorisation, and whether any such authorisation could be rescinded. Any failure to obtain or delay in obtaining such authorisation, or a rescission of any such authorization if obtained by us, may subject us to regulatory actions or other sanctions from the CSRC or other PRC governmental authorities, which may have a material adverse effect on our business, financial condition or results of operations.

#### PRC governmental authorities' complex regulatory requirements on offerings conducted overseas by, and foreign investment in, China-based issuers could limit or hinder our ability to offer or continue to offer securities to investors and result in a material adverse change in our operations and the value of our ADSs.

We conduct our business primarily through our subsidiaries in which we hold equity ownership interests, and the Consolidated Affiliated Entities controlled under the Contractual Arrangements. Our operations in China are governed by PRC laws and regulations. The PRC governmental authorities have complex regulatory requirements on the conduct of our business, and they may implement stricter requirements and urge us to adjust accordingly, which could result in a material adverse change in our operation and/or the value of our ADSs. Also, the PRC governmental authorities have promulgated certain regulations and rules to exert more oversight and control over offerings that are conducted overseas and/or foreign investment in China-based issuers. Any such action could limit or hinder our ability to offer or continue to offer securities to investors. In addition, implementation of industry-wide regulations directly targeting our operations could cause the value of our securities to significantly decline. Therefore, investors of our company and our business face potential uncertainty from actions taken by the PRC governmental authorities affecting our business.

In particular, The PRC legal system is a civil law system based on written statutes. Prior court decisions may be cited for reference but have limited precedential value. Because certain recently enacted laws, rules and regulations are relatively new, and because of the limited number of published decisions and the nonbinding nature of these decisions, the interpretation and enforcement of these laws, rules and regulations involve uncertainties. Therefore, it is possible that our existing operations may be found not to be in full compliance with relevant laws and regulations in the future. In addition, the PRC legal system is based in part on government policies, some of which are not published or not on a timely basis. As a result, we may not be aware of our potential violation of these policies and rules.

Certain administrative and court proceedings in China may be protracted, resulting in substantial costs and diversion of resources and management attention. Since PRC administrative and court authorities have broad discretion in interpreting and implementing statutory and contractual terms, it may be difficult to evaluate the outcome of administrative and court proceedings and the level of legal protection we enjoy. Such uncertainties towards our ability to enforce the contracts we have entered into could materially and adversely affect our business, financial condition and results of operations.

In addition, the PRC government has promulgated certain regulations and rules to enhance its regulatory oversight of Chinese companies listing overseas. The Opinions on Securities Activities issued on July 6, 2021 called for:

- tightening oversight of data security, cross-border data flow and administration of classified information, as well as amendments to relevant regulation to specify responsibilities of overseas listed Chinese companies with respect to data security and information security;
- enhanced oversight of overseas listed companies as well as overseas equity fundraising and listing by Chinese companies; and
- extraterritorial application of China's securities laws.

As the Opinions on Securities Activities were recently issued, there are uncertainties with respect to the interpretation and implementation thereof. The PRC government may promulgate relevant laws, rules and regulations that may impose additional and significant obligations and liabilities on overseas listed Chinese companies regarding its overseas offering and listing, data security, cross-border data flow, and compliance with China's securities laws. See also "—Risks Related to Our Business—The approval of or filing with the CSRC or other PRC government authorities may be required under PRC law in connection with our issuance of securities overseas, and, if required, we cannot predict whether or for how long we will be able to obtain such approval or complete such filing", "—Any failure to ensure cybersecurity or protection of our clients' personal data or privacy could lead to legal liabilities, adversely affect our reputation and have a material adverse effect on our business, financial condition or results of operations" and "—Our business is subject to various evolving PRC laws and regulations regarding data privacy and cybersecurity. Failure of cybersecurity and data privacy concerns could subject us to penalties, damage our reputation and brand, and harm our business and results of operations." It is uncertain whether or how these new laws, rules and regulations and the interpretation and implementation thereof may affect us, but among other things, our ability to obtain external financing through the issuance of equity securities overseas could be negatively affected.

## Our business is subject to various evolving PRC laws and regulations regarding data privacy and cybersecurity. Failure of cybersecurity and data privacy concerns could subject us to penalties, damage our reputation and brand, and harm our business and results of operations.

We face significant challenges with respect to cybersecurity and data privacy, including the receipt, processing, storage, and transmission of the data of our clients and others, much of which is confidential. We are subject to various regulatory requirements relating to cybersecurity and data privacy, including, without limitation the PRC Cybersecurity Law (the "Cybersecurity Law"). The Cybersecurity Law requires, among others, a network operator to adopt technical measures and other necessary measures to safeguard the safety and stability of network operations, effectively respond to network security incidents, prevent illegal and criminal activities, and maintain the integrity, confidentiality and availability of network data. The Cybersecurity Law also reaffirms certain basic principles and requirements on personal information protection.

Regulatory requirements on cybersecurity and data privacy are constantly evolving and can be subject to varying interpretations, resulting in uncertainties about the scope of our responsibilities in that regard. For example, on June 10, 2021, the Standing Committee of the National People's Congress promulgated the PRC Data Security Law (the "Data Security Law"), which took effect on September 1, 2021. The Data Security Law applies to data processing activities, including the collection, storage, use, processing, transmission, availability and disclosure of data, and security supervision of such activities within the territory of the PRC. According to the Data Security Law, whoever carries out data processing activities shall establish a sound data security management system throughout the whole process, organize data security education and training, and take corresponding technical measures and other necessary measures to ensure data security. The Data Security Law provides a national data security review system, under which data processing activities that affect or may affect national security shall be reviewed, and prohibits any individual or entity in China from providing data stored in PRC to foreign judicial or law enforcement departments without the approval of competent PRC authorities. In Addition, the Personal Information Protection Law of the PRC (the "Personal Information Protection Law"), issued on August 20, 2021 by the SCNPC, further details the general rules and principles on personal information processing and further increases the potential liability of personal information processor. Even though we have already taken necessary organizational and technical measures in accordance with applicable legal requirements to protect the safety of our network facilities and the data processed by us, we may still face risks inherent in handling and protecting large volumes of data, including protecting the data temporarily hosted in our system, detecting and prohibiting unauthorized data sharing and transfers, preventing attacks on our system by outside parties, foiling any fraudulent behavior or improper use by our employees, and maintaining and updating our database. Any system failure, security breach or attempts by third parties to illegally obtain the data that results in any actual or perceived release of client data could damage our reputation and brand, deter current and potential clients from using our services, affect our business and results of operations, and expose us to potential legal liability.

The Regulations on Network Data Security Management (Draft for Comments), or the Draft Network Data Regulations, was released by CAC on November 14, 2021. The CAC has solicited comments on this draft until December 13, 2021. According to the Draft Network Data Regulations, listing abroad of data processors processing over one million users' personal information and listing in Hong Kong which affects or may affect national security, etc. shall be subject to the cybersecurity review requirement theriunder. As of the date of this annual report, the Network Data Regulations had not yet been formally adopted and there is no timetable as to when it will be enacted. As such, substantial uncertainties exist with respect to the enactment timetable, final content, interpretation and implementation, and we cannot assure that relevant governmental authorities will not interpret the laws and regulations in ways that may negatively affect us.

On December 28, 2021, Measures for Cybersecurity Review was issued by CAC jointly with other governmental authorities, which took effect on February 15, 2022. Under the Measures for Cybersecurity Review, the procurement of network products and services by critical information infrastructure operators and the data processing activities conducted by network platform operators which affect or may affect national security shall be subject to cybersecurity review. Besides, according to the Article 7 of the Measures for Cybersecurity Review, a network platform operator who processes the personal information of more than one million users and is seeking for listing in a foreign country must apply for a cybersecurity review. In addition, according to Article 16 of the Measures for Cybersecurity Review, member organizations of the cybersecurity review working mechanism ("the Working Members") may initiate cybersecurity review towards network products, network services, and data processing activities ex officio, which means we may be also subject to cybersecurity review working Members" products.

Based on Measures for Cybersecurity Review, cybersecurity review shall focus on the assessment of a number of national security risk factors of the relevant object or situation, including but not limited to, risks of any illegal control or supply chain interruption of critical information infrastructure, and risks of illegal use or cross-border transmission of data. As advised by our PRC legal counsel, Zhong Lun Law Firm, we should not be deemed as an operator of critical information infrastructure and the network products and services purchased and used by us are general network products and services in the market, and there is no obvious risk of supply chain interruption. We have not received any material queries or notifications from the CAC or other PRC governmental authorities and have not been subject to any material administrative penalties or other sanctions by any competent regulatory authorities in relation to cybersecurity, data and personal information protection. There has been no material cybersecurity or data protection incidents with respect to data or personal information theft, leakage, damage or loss. Our data will be transferred to recipients located in regions and countries outside the territory of mainland China, such as Hong Kong and the United States. However, since we process less than one million users' personal information and transmit an insignificant number of users' personal information to overseas recipients, the possibility for us to apply to the CAC for cybersecurity review is relatively low. Besides, we have taken necessary technical and organizational measures to protect the security of the data being transferred abroad, including using data encryption to secure personal information when it is in transit. We have also established a basic cybersecurity and data protection system pursuant to the Cybersecurity Law, the Data Security Law, the Personal Information Protection Law and other relevant laws and regulations.

There are uncertainties as to the interpretation and application of these cybersecurity laws, regulations and standards, which laws may be interpreted and applied in a manner that is inconsistent with our current policies and practices or require changes to the features of our system. If we are unable to address any data security and information protection concerns, any compromise of security that results unauthorized disclosure or transfer of personal data, or to comply with the then applicable laws and regulations, we may incur additional costs and liability and result in governmental enforcement actions, litigation, fines and penalties or adverse publicity and could cause our clients to lose trust in us, which could have a material adverse effect on our business, results of operations, financial condition and prospects. We may also be subject to new laws, regulations or standards or new interpretations of existing laws, regulations or standards, including those in the areas of data security and data privacy, which could require us to incur additional costs and restrict our business operations.

#### Fluctuations in exchange rates could have a material adverse effect on the value of your investment.

The value of the Renminbi against the U.S. dollar and other currencies is affected by changes in China's political and economic conditions and by China's foreign exchange policies, among other things. In June 2010, the PRC government allowed the Renminbi to appreciate slowly against the U.S. dollar. However, starting from June 2015, the trend of appreciation changed and the Renminbi started to depreciate against the U.S. dollar gradually. In recent years, the exchange rate between Renminbi and U.S. dollar has fluctuated. It is difficult to predict how market forces or PRC or U.S. government policy may impact the exchange rate between the Renminbi and the U.S. dollar in the future.

The majority of our sales contracts were denominated in Renminbi and majority of our costs and expenses are denominated in Renminbi, while a portion of our financial assets are denominated in U.S. dollars. Very limited hedging options are available in China to reduce our exposure to exchange rate fluctuations, and we have not used any forward contracts or currency borrowings to hedge our exposure to foreign currency risk. While we may decide to enter into hedging transactions in the future, the availability and effectiveness of these hedges may be limited and we may not be able to adequately hedge our exposure or at all. In addition, our currency exchange losses may be magnified by PRC exchange control regulations that restrict our ability to convert Renminbi into foreign currency. As a result, any significant revaluation of the Renminbi or the U.S. dollar may adversely affect our cash flows, earnings and financial position, and the value of, and any dividends payable on, our ADSs. For example, an appreciation of the Renminbi against the U.S. dollar would make any new RMB-denominated investments or expenditures more costly to us, to the extent that we need to convert U.S. dollars into Renminbi for such purposes. An appreciation of the Renminbi against the U.S. dollar would also result in foreign currency translation losses for financial reporting purposes when we translate our U.S. dollars for the purpose of making payments for dividends on our ADSs, for payment of interest expenses, for strategic acquisitions or investments or for other business purposes, appreciation of the U.S. dollar against the Renminbi against the Renminbi, our reporting currency. Conversely, if we decide to convert Renminbi into U.S. dollars for the purpose of making payments for dividends on our ADSs, for payment of interest expenses, for strategic acquisitions or investments or for other business purposes, appreciation of the U.S. dollar against the Renminbi would have a negative effect on us.

### PRC foreign exchange control regulations restricting the conversion of Renminbi into foreign currencies may limit our ability to utilize our revenues effectively and affect the value of your investment.

The PRC government imposes controls on the convertibility of the Renminbi into foreign currencies and, in certain cases, the remittance of currency out of China. We receive the majority of our revenues in Renminbi. Under our current corporate structure, we may rely on dividend payments from our PRC subsidiaries to fund any cash and financing requirements we may have. Under existing PRC foreign exchange control regulations, payments of current account items, including profit distributions, interest payments and trade and service-related foreign exchange transactions, can be made in foreign currencies without prior approval from SAFE by complying with certain procedural requirements. Therefore, our PRC subsidiaries are currently able to pay dividends in foreign currencies to us without prior approval from SAFE by complying with certain procedural requirements. However, approval from or registration with appropriate government authorities or designated banks is required where Renminibi is to be converted into foreign currency and remitted out of China to pay capital expenses, such as the repayment of loans denominated in foreign currencies. The PRC government may also at its discretion restrict access in the future to foreign currencies for current account transactions. If the foreign exchange control system prevents us from obtaining sufficient foreign currencies to satisfy our foreign currency demands, we may not be able to pay dividends in foreign currencies to our shareholders, including holders of our ADSs.

## PRC regulations relating to offshore investment activities by PRC residents may subject our PRC resident beneficial owners or our PRC subsidiaries to liability or penalties, limit our ability to inject capital into our PRC subsidiaries, limit our PRC subsidiaries' ability to increase its registered capital or distribute profits to us, or may otherwise adversely affect us.

SAFE has promulgated several rules and regulations that require PRC individuals and PRC corporate entities to register with and obtain approval from SAFE or its local branches in connection with their direct or indirect offshore investment activities (the "SAFE Rules"). In July 2014, SAFE promulgated the SAFE Circular 37, which replaces the Circular on Relevant Issues Concerning Foreign Exchange Administration on PRC Residents' Financing and Round-Trip Investment via Offshore Special Purpose Vehicles, or SAFE Circular 75. These SAFE Rules are applicable to our shareholders who are PRC individuals or PRC corporate entities and may be applicable to any offshore acquisitions that we make in the future.

Pursuant to SAFE Circular 37, PRC residents (including PRC individuals and PRC corporate entities) who make direct or indirect investments in offshore special purpose vehicles (the "SPV"), are required to register such investments with SAFE or its local branches. In addition, any PRC resident who is a direct or indirect shareholder of an SPV is required to update its registration with the local branch of SAFE with respect to that SPV, to reflect any change of the basic information, such as any change relating to the PRC individual shareholder, name or operation period, or any material events, such as increase or decrease of capital contribution, share transfer or exchange, or merger or division. In February 2015, SAFE promulgated a Notice on Further Simplifying and Improving Foreign Exchange registration of inbound foreign direct investments and outbound direct investments, including those required under SAFE Circular 37, shall be filed with qualified banks instead of SAFE. Qualified banks should examine the applications and accept registrations under the supervision of SAFE. However, due to the uncertainty in the implementation of regulations by the PRC government authorities, these SAFE registrations may not always be practically available under all circumstances prescribed in these regulations.

We may not be fully informed of the identities of all our shareholders or beneficial owners who are PRC residents, and we do not have control over them and cannot compel them to comply with the SAFE Rules. Therefore, we cannot provide assurance that any applicable registrations or any amendment under the SAFE Rules has been or will be completed in a timely manner, or at all. The failure or inability of our existing or future shareholders or beneficial owners who are PRC residents to register or amend their foreign exchange registrations under the SAFE Rules may subject such shareholders, beneficial owners or our PRC subsidiaries to fines and legal sanctions, or could result in liability under PRC laws for evasion of applicable foreign exchange restrictions, including (i) the requirement by SAFE to return the foreign exchange remitted overseas or into the PRC within a period of time specified by SAFE, with a fine of up to 30% of the total amount of foreign exchange remitted overseas or into PRC and deemed to have been evasive or illegal and (ii) in circumstances involving serious violations, a fine of no less than 30% of and up to the total amount of remitted foreign exchange deemed evasive or illegal. Failure to register or comply with relevant requirements may also restrict our cross-border investment activities or limit our ability to contribute additional capital to our PRC subsidiaries and limit our PRC subsidiaries' ability to make distributions or pay dividends to us. These risks may have a material adverse effect on our business, financial condition and results of operations.

Furthermore, as these foreign exchange, inbound investment and outbound investment related regulations and their interpretation and implementation have been constantly evolving, it is unclear how these regulations, and any future regulation concerning offshore or cross-border transactions, will be interpreted, amended and implemented by the relevant government authorities. We cannot predict how these regulations will affect our business operations or future strategy. For example, we may be subject to a more stringent review and approval process with respect to our foreign exchange activities, such as remittance of dividends and foreign-currency-denominated borrowings, which may adversely affect our results of operations and financial condition. In addition, if we decide to acquire a PRC domestic company, we cannot assure you that we or the owners of such company, as the case may be, will be able to obtain the necessary approvals or complete the necessary filings and registrations required by the foreign exchange regulations. This may restrict our ability to implement our acquisition strategy and could adversely affect our business and prospects.

In addition, our offshore financing activities, such as the issuance of foreign debt, are also subject to PRC laws and regulations. In accordance with such laws and regulations, we may be required to complete filing and registration with the National Development and Reform Commission prior to such activities. Failure to comply with the requirements may result in administrative hearing, warning, notification and other regulatory penalties and sanctions.

### Failure to comply with PRC regulations regarding the registration of share options held by our employees who are "domestic individuals" may subject such employee or us to fines and legal or administrative sanctions.

In January 2007, SAFE issued Implementing Rules for the Administrative Measures of Foreign Exchange Matters for Individuals (the "Individual Foreign Exchange Rule"), which, among other things, specified approval requirements for certain capital account transactions such as a PRC citizen's participation in the employee stock ownership plans or stock option plans of an overseas publicly-listed company. On February 15, 2012, SAFE issued the Notices on Issues Concerning the Foreign Exchange Administration for Domestic Individuals Participating in Stock Incentive Plan of Overseas Publicly-Listed Company (the "Stock Incentive Plan Rules"), pursuant to which "domestic individuals" (both PRC residents and non-PRC residents who reside in the PRC for a continuous period of not less than one year, excluding foreign diplomatic personnel and representatives of international organizations) participating in any stock incentive plan of an overseas-listed company are required, through qualified PRC agents (which could be the PRC subsidiary of such overseas-listed company), to register with SAFE and complete certain other procedures related to the stock incentive plan.

We and our employees who are "domestic individuals" and have been granted share options (the "PRC optionees"), became subject to the Stock Incentive Plan Rules when our company became an overseas-listed company upon the completion of our initial public offering. We and our PRC optionees have completed the registration requirement under the Stock Incentive Plan Rules and intend to continue making such registration on an on-going basis as new awards are granted. If we or our PRC optionees fail to comply with the Individual Foreign Exchange Rule and the Stock Incentive Plan Rules, we and/or our PRC optionees may be subject to fines and other legal sanctions. We may also face regulatory uncertainties that could restrict our ability to adopt additional option plans for our directors and employees under PRC law. In addition, the SAT has issued a few circulars concerning employee stock options. Under these circulars, our employees working in China who exercise stock options will be subject to PRC individual income tax. Our PRC subsidiaries have obligations to file documents related to employee stock options with relevant tax authorities and withhold individual income taxes of those employees who exercise their stock options. If our employees fail to pay and we fail to withhold their income taxes, we may face sanctions imposed by tax authorities or any other PRC government authorities. However, there are substantial uncertainties regarding the interpretation and implementation of the Individual Foreign Exchange Rule and the Stock Incentive Plan Rules. We cannot guarantee that our current practices will comply with future interpretations of the Individual Foreign Exchange Rule and the Stock Incentive Plan Rules, and any failure to comply could subject us to fines and other legal sanctions.

# The dividends we receive from our PRC subsidiaries may be subject to PRC tax under the PRC Enterprise Income Tax Law, which would have a material adverse effect on our financial condition and results of operations. In addition, if we are classified as a PRC resident enterprise for PRC income tax purposes, such classification could result in unfavorable tax consequences to us and our non-PRC shareholders or ADS holders.

Pursuant to the PRC Enterprise Income Tax Law, or the EIT Law, dividends generated and payable by a foreign-invested enterprise in China to its foreign investors are subject to a 10% withholding tax, unless any such foreign investor's jurisdiction of incorporation has a tax treaty with China that provides for a different withholding arrangement. We are a Cayman Islands holding company and the majority of our income may come from dividends we receive, directly or indirectly, from our wholly foreign-owned PRC subsidiaries. Since there is currently no such tax treaty between China and the Cayman Islands, dividends we directly receive from our wholly foreign-owned PRC subsidiaries will generally be subject to a 10% withholding tax.

In addition, under the Arrangement between the Mainland of China and the Hong Kong Special Administrative Region for the Avoidance of Double Taxation and the Prevention of Fiscal Evasion with respect to Taxes on Income, where a Hong Kong resident enterprise, which is considered a non-PRC tax resident enterprise, directly holds at least 25% of the equity interests in a PRC enterprise, the withholding tax rate in respect to the payment of dividends by such PRC enterprise to such Hong Kong resident enterprise is reduced to 5% from a standard rate of 10%, subject to approval of the PRC local tax authority. Accordingly, our Hong Kong subsidiaries, such as Noah Insurance (Hong Kong) Limited ("Noah Insurance"), are able to enjoy the 5% withholding tax rate for the dividends they receive from their PRC subsidiaries in which they hold a more than 25% of the equity interests if they satisfy the conditions prescribed in relevant tax rules and regulations and obtain the approvals as required. However, if Noah Insurance is considered to be a non-beneficial owner for purposes of the tax arrangement, any dividends paid to it by our wholly foreign-owned PRC subsidiaries directly would not qualify for the preferential dividend withholding tax rate of 5%, but rather would be subject to a rate of 10%.

Furthermore, under the EIT Law and the Implementation Rules to the PRC Enterprise Income Tax Law, an enterprise established outside of the PRC with its "de facto management body" within the PRC is considered a PRC resident enterprise and will be subject to PRC enterprise income tax on its global income at the rate of 25%. See "Item 4. Information on the Company-B. Business Overview-Regulations in China-Regulations on Tax-PRC Enterprise Income Tax." We do not believe that our company or any of its subsidiaries outside of China is a PRC resident enterprise for the year ended December 31, 2022, because neither we nor these subsidiaries are controlled by a PRC enterprise or PRC enterprise group, and because our records and these subsidiaries' records (including the resolutions of the respective boards of directors and the resolutions of the respective shareholders) are maintained outside the PRC. However, the tax resident status of an enterprise is subject to determination by the PRC tax authorities and uncertainties remain with respect to the interpretation of the term "de facto management body." If the PRC tax authorities determine that our company or any of its subsidiaries outside of China is a PRC resident enterprise for PRC tax purposes, they would be subject to a 25% PRC enterprise income tax on their global income. In addition, if our company is considered a PRC resident enterprise for PRC tax purposes, we may be required to withhold a 10% withholding tax from dividends we pay to our shareholders that are non-PRC resident enterprises, including the holders of our ADSs. Furthermore, non-PRC resident enterprise shareholders (including our ADS holders) may be subject to a 10% PRC tax on gains realized on the sale or other disposition of ADSs or ordinary shares, if such income is treated as sourced from within the PRC. It is unclear whether our non-PRC individual shareholders (including our ADS holders) would be subject to any PRC tax on dividends or gains obtained by such non-PRC individual shareholders in the event we are determined to be a PRC resident enterprise. If any PRC tax were to apply to such dividends or gains, it would generally apply at a rate of 20% unless a reduced rate is available under an applicable tax treaty. However, it is also unclear whether our non-PRC shareholders would be able to claim the benefits of any tax treaty between their country of tax residence and the PRC in the event that we are considered as a PRC resident enterprise. If we are required to withhold such PRC income tax under the EIT Law, your investment in our ADSs may be materially and adversely affected.

## We face uncertainties with respect to the application of the Circular on Strengthening the Administration of Enterprise Income Tax for Share Transfers by Non-PRC Resident Enterprises.

The SAT has issued several rules and notices to tighten the scrutiny over acquisition transactions in recent years, including the Notice on Certain Corporate Income Tax Matters on Indirect Transfer of Properties by Non-PRC Resident Enterprises issued in February 2015 ("SAT Circular 7"). Pursuant to these rules and notices, if a non-PRC resident enterprise indirectly transfers PRC taxable properties, referring to properties of an establishment or a place in the PRC, real estate properties in the PRC or equity investments in a PRC tax resident enterprise, by disposition of equity interests in an overseas non-public holding company, without a reasonable commercial purpose and resulting in the avoidance of PRC enterprise income tax, such indirect transfer should be deemed as a direct transfer of PRC taxable properties and gains derived from such indirect transfer may be subject to the PRC withholding tax at a rate of up to 10%. SAT Circular 7 has listed several factors to be taken into consideration by the tax authorities in determining whether an indirect transfer has a reasonable commercial purpose. However, in spite of these factors, an indirect transfer satisfying all the following criteria shall be deemed to lack reasonable commercial purpose and be taxable under the PRC laws: (i) 75% or more of the equity value of the overseas enterprise being transferred is derived directly or indirectly from the PRC taxable properties; (ii) at any time during the one-year period before the indirect transfer, 90% or more of the asset value of the overseas enterprise (excluding cash) is comprised directly or indirectly of investments in the PRC, or 90% or more of its income is derived directly or indirectly from the PRC; (iii) the functions performed and risks assumed by the overseas enterprise and any of its subsidiaries that directly or indirectly hold the PRC taxable properties are limited and are insufficient to prove their economic substance; and (iv) the foreign tax payable on the gain derived from the indirect transfer of the PRC taxable properties is lower than the potential PRC tax on the direct transfer of such assets. Nevertheless, an indirect transfer falling into the scope of certain safe harbors under SAT Circular 7 may not be subject to PRC tax. Such safe harbors include qualified group restructuring, secondary market equity trading and tax treaty exemptions.

On October 17, 2017, the SAT released the Public Notice Regarding Issues Concerning the Withholding of Non-resident Enterprise Income Tax at Source, or SAT Public Notice 37, effective from December 1, 2018. SAT Public Notice 37 replaced a series of circulars and revised the rules governing the administration of withholding tax on China-sourced income derived by nonresident enterprises. SAT Public Notice 37 provided certain key changes to the current withholding regime including, such as (i) the withholding obligation for a non-resident enterprise which is declaring a dividend arises on the day the payment is actually made rather than on the day of the resolution to declare the dividends; and (ii) the provision that a non-resident enterprise must self-report tax within seven days if its withholding agents fail to withhold or is removed.

Under SAT Circular 7 and SAT Public Notice 37, the entities or individuals obligated to pay the transfer price to the transferor shall be withholding agents and shall withhold the PRC tax from the transfer price. If a withholding agent fails to do so, the transferor shall report to and pay the PRC tax to the PRC tax authorities. In case neither a withholding agent nor the transferor complies with the obligations under SAT Circular 7 and SAT Public Notice 37, in addition to imposing penalties such as late payment interest on the transferors, the tax authority may also hold a withholding agent liable and impose a penalty of 50% to 300% of the unpaid tax on the withholding agent, provided that such penalty imposed on the withholding agent may be reduced or waived if the withholding agent has submitted the relevant materials in connection with the indirect transfer to the PRC tax authorities in accordance with SAT Circular 7 and SAT Public Notice 37.

However, there is no assurance that the tax authorities will not apply SAT Circular 7 and SAT Public Notice 37 to previous investments by non-PRC resident investors in our company or our pre-listing restructuring, if any of such transactions were determined by the tax authorities to lack reasonable commercial purpose. As a result, we and our existing non-PRC resident investors may be at risk of being taxed under these rules and notices and may be required to expend valuable resources to comply with or to establish that we should not be taxed under such rules and notices, which may have a material adverse effect on our financial condition and results of operations or such non-PRC resident investors' investments in us. We have conducted and may conduct acquisitions involving corporate structures, and historically our shares were transferred by certain then shareholders to our current shareholders. We cannot assure you that the PRC tax authorities will not, at their discretion, adjust any capital gains and impose tax return filing obligations on us or require us to provide assistance for the investigation of PRC tax authorities with respect thereto. Any PRC tax imposed on a transfer of our shares or any adjustment of such gains would cause us to incur additional costs and may have a negative impact on the value of your investment in us.

## The enforcement of the Labor Contract Law, Social Insurance Law and other labor-related regulations in the PRC may increase our labor cost and adversely affect our business and our results of operations.

In June 2007, the National People's Congress of China enacted the Labor Contract Law of the PRC (the "Labor Contract Law"), which became effective in January 2008 and was subsequently amended in July 2013. The Labor Contract Law establishes more restrictions on and increases costs for employers to dismiss employees, including specific provisions related to fixed-term employment contracts, temporary employment, probation, consultation with the labor union and employee assembly, employment without a contract, dismissal of employees, compensation upon termination and overtime work and collective bargaining. According to the Labor Contract Law, an employer is obliged to sign a labor contract with unlimited term with an employee if the employer continues to hire the employee after the expiration of two consecutive fixed-term labor contracts, subject to certain conditions, or after the employee has worked for the employer for ten consecutive years. The employer is also required to pay compensation to an employee if the employer terminates an unlimited-term labor contract. Such compensation is also required when the employer refuses to renew a labor contract that has expired, unless it is the employee who refuses to extend the expired contract. In addition, under the Labor Contract Law, if we decide to lay off a large number of employees or otherwise change our employment or labor practices, the Labor Contract Law may also limit our ability to effect these changes in a manner that we believe to be cost-effective or desirable, which could adversely affect our business and results of operations.

We cannot assure you that our employment practices do not or will not violate these labor-related laws and regulations. If we are deemed to have been non-compliant with any such laws and regulations or to have failed to make adequate contributions to any social insurance schemes, we may be subject to penalties and negative publicity, and our business, results of operations and prospects may be materially adversely affected.

#### **Risks Related to Our Business**

### The investment products that we distribute or manage involve various risks and any failure to identify or fully appreciate such risks may negatively affect our reputation, client relationships, operations and prospects.

We distribute and manage a variety of investment products, including onshore and offshore private equity and venture capital products, public securities products, and other products. These products often have complex structures and involve default risks, interest rate risks, liquidity risks, market risks, counterparty risks, fraud risks and other risks.

Our success in distributing, managing and offering our products and services depends, in part, on our ability to successfully identify and fully appreciate the risks associated with such products and services. Not only must we be cautious about these risks in designing and developing our products and services, we must also accurately describe and disclose the risks associated with our products and services to, and evaluate them for, our clients. Our risk management policies and procedures may not be fully effective in mitigating the risk exposure for all of our clients in all market environments or covering all types of risks.

If we fail to identify and fully appreciate the risks associated with the products and services we distribute, manage and offer, or fail to disclose such risks to our clients, or if our clients suffer financial losses or other damages resulting from the investment products or services we distribute, manage or offer, our reputation, client relationships, business, results of operations and prospects may be materially and adversely affected.

In addition, we are subject to risks arising from any potential fraudulent activities or other misconduct or violation of laws by the third-party product partners or investment partners we collaborate with. Any such misconduct or violation of laws may adversely affect the performance of the relevant products we distribute and expose our clients to losses. Despite product risk warnings and platform disclaimers, our clients may attempt to hold us responsible for their losses, which may subject us to civil or criminal liability, harm our reputation and cause us to incur additional costs and expenses. Furthermore, in order to maintain social harmony and financial market stability, we may also face pressure from regulatory authorities or expectation from the public to compensate or bail out our clients whose investments are negatively impacted by misconduct or violation of laws of our product partners or investment partners, which could have a material and adverse impact on our business, results of operations and financial condition.

## Our reputation and brand recognition are crucial to our business. Any harm to our reputation or failure to maintain, protect, promote or enhance our brand recognition may materially and adversely affect our business, financial condition and results of operations.

Our reputation and brand recognition, which depend on earning and maintaining the trust and confidence of our clients or prospective clients, are critical to our business. Our reputation and brand recognition are vulnerable to threats that are difficult or impossible to control, and costly or impossible to remediate. Regulatory inquiries or investigations, lawsuits initiated by clients or other third parties, employee misconduct, perceptions of conflicts of interest and rumors, among others, could substantially damage our reputation, even if they are baseless.

Moreover, any misconduct or allegations of misconduct by our product managers of third-party funds we distribute could result in negative media publicity and adversely affect our reputation and the confidence of our clients. See "Item 8. Financial Information—A. Consolidated Statements and Other Financial Information—Legal Proceedings."

Furthermore, any negative media coverage about the financial service industry in general or product/service quality problems in the industry, may also negatively impact our reputation and brand recognition. If we are unable to maintain a good reputation or further enhance our brand recognition, our ability to attract and retain clients, product partners and key employees could be harmed and, as a result, our business and revenues may be materially and adversely affected.

### If we breach fiduciary duties or other contractual obligations as the general partner or fund managers of the funds, or if our thirdparty product partners or investment partners engage in illegal activities or market misconduct, our results of operations will be adversely impacted. In addition, misconduct of our relationship managers or other employees, including potential misuse of client funds, could harm our reputation or lead to regulatory sanctions or litigation costs.

Because we serve as the general partner or manager for the funds under our asset management business, we have fiduciary duty to the limited partners or the investors. If we are deemed to breach the fiduciary duty, such as failure to establish or implement appropriate controls when handling and processing our clients' cash investments, we may be exposed to risks and losses. We could also experience losses on our principal in a fund in the form of limited liability partnership for which we act as the general partner, as the general partner typically bears unlimited liabilities for the debts of a limited liability partnership. In addition, illegal activities or market misconduct committed by the third-party product partners or investment partners we collaborate with may adversely impact our product offerings and reputation, discourage clients from purchasing products distributed or provided by us, lead to regulatory actions and penalties, and cause us to share any losses incurred by our clients. Furthermore, as the current regulatory regime for the legal segregation of losses or liabilities incurred by contract-based private funds and assets of the fund manager in the PRC remains unclear, we cannot assure you that whether our assets will be subject to third-party claims arising from losses or liabilities incurred by contract-based private funds and assets of the fund manager in the PRC remains unclear, we cannot assure you that we manage. If the assets managed by us are subject to such claims, our future growth may be materially and adversely affected.

In addition, misconduct of our relationship managers or other employees could result in violations of law, regulatory sanctions, litigation or serious reputational or financial harm, among other consequences. Misconduct may include but not limited to:

- engaging in misrepresentation, negligence or fraudulent activities when distributing investment products or providing asset management or other services to clients;
- improperly using or disclosing confidential information of our clients, product partners or other parties;
- concealing unauthorized or unsuccessful activities, resulting in unknown and unmanaged risks or losses;
- accessing and misusing client funds, especially those maintained in segregated accounts for our contract-based private funds; or
- other conducts not complying with laws and regulations or our internal policies or procedures.

Our internal control system which supervises service quality and regulatory compliance may not always deter misconduct of our relationship managers or other employees, and the precautions we take to prevent and detect misconduct may not be effective in all cases. Any of the abovementioned misconduct could impair our ability to attract, serve and retain clients and may lead to significant legal liability, reputational harm and material adverse effects on our business, results of operations or financial condition.

### Our businesses may be adversely impacted by general economic and market conditions.

As a wealth management service provider, our businesses, financial condition and results of operations may be materially affected by China's and global economic and financial market conditions, as well as economic conditions specific to our business. We serve HNW clients in China and globally through both our wealth management and asset management businesses. As a result, any economic downturns or capital market volatilities may negatively affect the financial performance of the products distributed or managed by us, reduce the revenue generated from our wealth management and asset management businesses, which in turn may materially and adversely affect our overall financial performance and results of operations.

### The performance of our investment portfolio may affect the AUM, revenue and profitability of our asset management business.

The allocation of our investment portfolio under asset management and investment amounts varies by investment type and is based upon our periodic evaluation and assessment of inherent and known risks associated with the respective asset class. The revenue of our asset management business include performance-based fees, which are typically based on the amount of returns on our managed accounts which exceed a certain threshold of return for each investor. We will not earn performance-based fees if our management's judgment is incorrect and the investment portfolio does not generate cumulative performance that surpasses the relevant target thresholds or if a fund experiences losses on a cumulative basis.

Less satisfactory portfolio performance, either as a result of macro-economic downturns in the market or economic conditions, including but not limited to changes in interest rates, inflation, political uncertainty, our investment style and the particular investments that we make, may result in a decline in our revenue and income by causing (i) the NAV of the assets under our management or advisory to decrease, which would result in lower recurring service fees to us, (ii) lower investment returns, resulting in a reduction of performance-based income to us, and (iii) increase in investor redemptions, which would in turn lead to fewer AUM and lower recurring service fees for us. If our future investment performance is perceived to worsen, the revenue and profitability of our asset management business will likely decline and our ability to grow existing funds and raise new funds in the future will likely be impaired.

### We may not be able to continue to grow at our historical rate of growth, and if we fail to manage our growth effectively, our business may be materially and adversely affected.

We commenced our business in 2005 as a consulting services provider focusing on wealth management and have gradually transitioned to a comprehensive integrated financial services group with wealth management, asset management, and other businesses. We have achieved significant growth in scale and profitability since our inception, and maintained robust growth during the past few years. We cannot assure you that we will continue to grow at our historical rate of growth, or that we will be able to achieve expected results, in future. It is difficult to predict whether the new investment products and services we continuously develop will be attractive to our clients and prospective clients. In addition, our growth has placed, and will continue to place, a significant strain on our management, personnel, systems and resources. We may not manage our growth effectively or accurately predict our future results of operations. As a result, our historical growth rate may not be indicative of our future performance.

## Because a significant portion of the one-time commissions and recurring service fees we earn on the distribution of investment products are based on commission and fee rates, any decrease in these commission and fee rates may have an adverse effect on our revenues, cash flow and results of operations.

Substantially all of our recurring service fees and one-time commissions are paid by funds managed by our third-party product partners and Gopher, our asset management arm, which are negotiated and vary from product to product. In 2020, 2021 and 2022, 82.4%, 78.1% and 83.0% of our total revenues were derived from recurring service fees and one-time commissions, respectively. Recurring service fees and one-time commission rates can fluctuate based on the prevailing political, economic, regulatory, taxation and competitive factors that affect the product partners and Gopher. These factors, which are not within our control, include the capacity of product partners and Gopher to place new business, profits of product partners, client demand and preference for investment products, the availability of comparable products from other product partners at a lower cost, the availability of alternative investment products to clients and the tax deductibility of commissions and fees. In addition, the historical volume of investment products that we distributed or managed may have a significant impact on our bargaining power with product partners or clients in relation to the commission and fee rates for future products. Because we can neither determine, nor predict, the timing or extent of commission and fee rate changes with respect to the investment products, it is difficult for us to assess the effect of any of these changes on our operations. Therefore, any decrease in commission and fee rates may adversely affect our revenues, cash flow and results of operations.

### The investment products we distribute are supplied by a limited number of product partners; and the renegotiation or termination of our relationships with such product partners could significantly impact our business.

The investment products we distribute are supplied by a selected number of investment product partners, including private equity firms, real estate fund managers, securities investment fund managers, mutual fund management companies, and insurance companies. Although our wealth management business has a broad coverage of most major fund managers and product partners in the market, due to our stringent screening process and risk management standards, a significant portion of the products distributed by us are sourced from a limited number of product partners. Our relationships with our product partners or funds managed by our product partners are governed by distribution agreements. These agreements establish, among other things, the scope of our responsibility and our commission rates with respect to the distribution of particular products. These agreements typically are entered into on a product by product basis and expire at the expiration date of the relevant investment product. For any new investment products, new agreements need to be negotiated and entered into. If product partners that in the aggregate account for a significant portion of our business decide not to enter into contracts with us for their investment products, or the terms of our contracts with them become less beneficial to us, our business and operating results may be materially and adversely affected.

# Because the laws and regulations governing the industries of wealth management, asset management and other businesses in China are developing and subject to further change, any failure to obtain or maintain requisite approvals, licenses or permits necessary to conduct our operations or any failure to comply with laws and regulations applicable to our business and services could harm our business.

The relevant regulatory authorities, including the CSRC and the AMAC, have released various laws and regulations governing the industries of wealth management, asset management and other businesses in China, including regulations over private equity products, privately-raised securities investment funds, asset management plans managed by securities companies or mutual fund management companies, trust products and insurance products. However, these laws and regulations are evolving rapidly and subject to further development, and the interpretations of these laws and regulations may contain inconsistencies among different governmental authorities and enforcement of these laws and regulations involves uncertainties.

As for our asset management business, the CSRC is in charge of the supervision and regulation of private funds, including, without limitation, private equity funds, venture capital funds, privately-raised securities investment funds and other forms of private funds. The AMAC has promulgated a series of rules and measures regulating the registration of private funds, qualified investor standards, fund raising, investment advice service provided by third parties, structured asset management plan and private asset management plans investing into real estate development enterprises or projects and etc. See "Item 4. Information on the Company—B. Business Overview—Regulations in China—Regulations on Private Funds." In addition, the CSRC and AMAC may adopt further detailed regulations and implementing policies that govern private funds and private fund managers. These laws, rules and regulations could be complex, continuously evolving and could be subject to varying and evolving interpretations, which may increase our difficulties in strict compliance with all regulatory requirements. Since fund management business is a significant part of our asset management business, our asset management business is subject to such regulations on private funds and related implementation rules thereof.

As the regulators of the wealth management and asset management industries in China are enhancing their supervision over the industries, applicable laws and regulations may be adopted to address new issues that arise from time to time or to require additional licenses and permits. For example, on April 27, 2018, the PBOC, CBIRC, CSRC and SAFE jointly released the Guidance Opinions on Regulating the Asset Management Business of Financial Institutions (the "Guidance Opinions"), which prohibits the issuance of private credit products that contain maturity mismatch arrangements or any direct or indirect guarantee of return, and requires relevant institutions to follow detailed guidance with regards to the maximum volume of private credit products issued and minimum liquidity thresholds. The Guidance Opinions will apply to private funds in the absence of specific laws and regulations thereto. On July 20, 2018, the PBOC issued the Circular on Further Clarifying Matters concerning the Guidance Opinions on Regulating the Asset Management Business of Financial Institutions. On October 22, 2018, the CSRC issued the Administrative Measures on Private Asset Management Business of Securities and Futures Institutions. Furthermore, according to the Instructions for the Filing of Privately-Raised Investment Funds (2019 Version) (the "Filing Instructions") issued by the AMAC on December 23, 2019, the AMAC does not accept the filing application of private funds engaging in regular and operational private lending activities in form of entrustment loans, trust loans or other means. In line with our understanding and anticipation of the changing regulatory and market environment given the publication of the new rules including the Guidance Opinions and the Filing Instructions, we have strategically ceased offering substantially all of our credit products from the third quarter of 2019, which had a negative impact on our results of operations.

Furthermore, on August 28, 2020, the CSRC issued the Supervision Measures on Distribution Institutions of Publicly-Raised Securities Investment Fund (the "Supervision Measures"), which came into effect in October 2020. The Supervision Measures provides that independent fund distribution institutions, like Noah Upright, shall specialize in the distribution of publicly-raised securities investment funds and privately-raised securities investment funds, except as otherwise provided by the CSRC. Following the enactment of the Supervision Measures, we ceased offering investment products that invest in private equity investments through Noah Upright, and collaborate with our private equity product partners solely through our asset management business.

As we develop our business, the products we manage or distribute might be subject to detailed regulations and implementing policies to be issued by the CSRC or AMAC in the future and we cannot assure you that our asset management or wealth management business will not be materially and adversely affected if any supervisory authority enhances its regulation over asset management plans.

Furthermore, the Notice on Regulation and Renovation of the "Cash Loan" Business promulgated on December 1, 2017 (the "Circular 141") requires microloan companies and other entities to charge synthetic fund costs, including the interest and fees paid by the borrowers, in compliance with the rules provided by the Supreme People's Court, and such costs shall be within the legally allowed annualized interest rate for private lending. The Circular 141 and subsequent rules and regulations also provide that no institution or thirdparty agency shall collect loans by actual or threatened violence, intimidation, insult, defamation, harassment, disseminating private information, or other ways that cause harm. In addition, the Opinions on Several Issues Concerning Handling Illegal Lending Criminal Cases, jointly promulgated by the Supreme People's Court, the Supreme People's Procuratorate, the Ministry of Public Security, and the Ministry of Justice on July 23, 2019, provides rules on supervision of and punishment for illegal lending, such as debt-collection by means of violence. Although we have decreased the scale of our lending businesses since the third quarter of 2019, we cannot assure you whether the funding party, loan collection agencies or other service providers we cooperate with charge extra fees from the borrower or conduct other behaviors in violation of the provisions of the relevant rules and regulations. The local authorities have discretion in interpreting, implementing and enforcing the applicable laws, rules, regulations and governmental policies, such as capital reserve ratio, the maximum amount of a single loan, limitation on operating territory, payment method of interest and fees, restrictions on financing and methods of debt collection. As a result, there are uncertainties in the interpretation, implementation and enforcement of such laws, rules, regulations and governmental policies, and occasionally, we may receive instructions issued by the local authorities on our microloan business model from time to time, or have to depend on verbal clarifications from local authorities. Therefore, if the local authorities make unfavorable interpretation, instruction or ruling against our microloan business model, or modify the local regulatory policies on microloan business in the future, our lending business might be restricted and negatively impacted.

In accordance with the relevant laws and regulations in jurisdictions in which we operate, our subsidiaries and the Consolidated Affiliated Entities are required to obtain and maintain various approvals, licenses and permits necessary to operate our business from the central and/or local government, including but not limited to, business license, fund distribution license, certificate for privately-raised investment fund manager, family trust license, insurance brokerage license, and trust business license. These approvals, licenses and permits are obtained upon satisfactory compliance with, among other things, the applicable laws and regulations, which are developing and might conflict with each other. If we fail to obtain or maintain the required licenses, permits and approvals, we may be subject to fines, confiscation of the income derived from the related business, the suspension of operations and adverse publicity arising from such non-compliance with government regulations. In addition, there can be no assurance that we will be able to obtain, maintain and renew all of the approvals, licenses and permits required for our business operations upon their expiration in a timely manner or at all, which may materially impact our business operations.

As of the date of this annual report, our significant subsidiaries and Consolidated Affiliated Entities had obtained all material licenses, approvals and permits necessary from competent regulatory authorities for our business operations in the jurisdictions in which we operate. We renew all such permits and licenses from time to time to comply with the relevant laws and regulations. As of the date of this annual report, we were not aware of any facts that would prevent us from renewing permits or licenses material to our group.

### Some of our clients may redeem their investments from time to time, which could reduce our recurring service fees.

Certain of the agreements we entered into with investors in relation to investment products distributed to them permit investors to redeem their investments with us at quarterly or annual intervals, after an initial "lock-up" period during which redemptions are restricted or penalized. If the return on the assets under our management does not meet investors' expectations, investors may elect to redeem their investments and invest their assets elsewhere. As our recurring service fees correlate directly with the amount of our AUM, redemptions may cause our expected recurring service fees to decrease. Similarly, the total balance of investment products offered or distributed by us to our clients could decrease due to redemptions as well and impact our fees from investment products. Investors may decide to reallocate their capital away from us for a number of reasons, including less satisfactory investment performance, changes in prevailing interest rates which make other investment options more attractive, changes in investor perception regarding our focus or alignment of interest, dissatisfaction with, changes in or a broadening of a fund's investment strategy, changes in our reputation, and departures of, or changes in responsibilities of, key investment professionals. For these and other reasons, the pace of investor redemptions and the corresponding reduction in our AUM and total balance of investment products offered or distributed by us could accelerate. In addition, investor sentiment in stock market may be adversely affected during periods when capital markets are volatile, especially after our transformation to NAV-based products, which may result in decreases in the transaction value of mutual fund products and private secondary products as well as increases in investor redemptions. This may also lead to a flight-to-safety and a change in product mix, causing fluctuations in our fees from investment products. Furthermore, redemptions of the investment products that we manage could ultimately require us to liquidate fund assets under unfavorable circumstances, which may further harm our reputation and results of operations.

### Our business is subject to risks related to complaints, claims, controversies, regulatory actions, arbitration and legal proceedings.

We are subject to lawsuits, regulatory actions and other claims in the ordinary course of our business from time to time. In particular, we may face lawsuits, arbitrations or other claims brought by our clients who purchase investment products or services we distribute, offer or provide which turn out to be unsuitable for any reason, such as misconduct by the managers of the third-party funds, or providers of the products that we have recommended or made available to our clients, or illegal, non-compliance or unsatisfactory actions taken by third parties such as suppliers, service providers and other business partners that are outside of our control, or change of legal requirements or regulatory environment. For example, certain credit funds managed by Shanghai Gopher had invested in supply chain account receivables with respect to the sale of computer, consumer electronics and communication products by affiliates of Camsing International Holding Limited as underlying investable assets. Certain companies and individuals in connection with such supply chain account receivables were later suspected to commit fraudulent activities. Shanghai Gopher, as the fund manager, has received notices from court and arbitration tribunal concerning claims initiated by individual clients. See "Item 8. Financial Information-A. Consolidated Statements and Other Financial Information-Legal Proceedings" for more information. We may also encounter claims alleging misrepresentation by our relationship managers or other employees. Moreover, we may not be able to comply with any new regulatory requirement in a timely manner or at all, and we may also be subject to regulatory actions and may encounter additional lawsuits, arbitrations or other claims from our investors. These risks may be heightened during periods when credit, equity or other financial markets are deteriorating in value or are volatile, or when clients or investors are experiencing losses.

Claims or actions brought against us may result in settlements, awards, injunctions, fines, claims and penalties or other results adverse to us, including harm to our reputation. In the event that we become subject to claims caused by actions taken or unsatisfactory performance by our suppliers, service providers or other business partners, we may attempt to seek compensation from the relevant suppliers, service providers or other business partners. However, such compensation may be limited. If no claim can be asserted against a supplier, service provider or business partner, or amounts that we claim cannot be fully recovered from the supplier, service provider or business partner, we may be required to bear such losses and compensation at our own costs. Even if we are successful in defending against these actions, we may incur significant expenses. Predicting the outcome of such matters is inherently difficult, particularly where claimants seek substantial or unspecified damages, or when legal or other proceedings are at an early stage. A substantial judgment, award, settlement, fine, or penalty may be materially adverse to our results of operations and financial condition.

### Our lending business is subject to credit risks, which could adversely affect our results of operations.

There are inherent risks associated with the lending business provided by us, including credit risk which is the risk that borrowers may not repay the outstanding loans balances. These borrowers are primarily individuals and generally have fewer financial resources in terms of capital or borrowing capacity than larger entities and may have fewer financial resources to weather an economic downturn. Moreover, since the loans made by us are collateralized by real estate properties or investment products distributed by us, any decrease in real estate prices or downturn in the investment performances could adversely affect the values of these collaterals, which may in turn have a negative impact on the ability of borrowers to repay their loans and further adversely affect our operating results and financial condition. Factors, such as inflation, employment levels, local policy changes and other factors beyond our control may increase our credit risks, which may result in material adverse effects on our business and financial conditions.

### Our business involves relatively new business models which may not be successful.

Our business comprises various business lines, some of which are relatively new, such as our mutual fund product offerings. Although we intend to devote additional resources to expanding these businesses and develop and offer more innovative products and services to our clients, we have limited experience with these businesses and cannot assure you of their future success. If we fail to address the needs of our clients, adapt to rapidly-evolving market trends or continue to offer innovative products and services, we may fail to capture market demand. In addition, our new business lines will continue to encounter risks and difficulties that early-stage businesses frequently experience, including the potential failure to expand client base in a cost-efficient manner, adequately manage risks and expenses, implement, adapt and modify our client development strategies as needed, develop and maintain our competitive advantages and anticipate and adapt to changing economic, competitive and other market conditions in China's financing industry. If we are unable to successfully develop our new business lines into profitable businesses, our business and revenues may be materially and adversely affected.

### We face significant competition in our businesses. If we are unable to compete effectively with our existing and potential competitors, we could lose our market share and our results of operations and financial condition may be materially and adversely affected.

The wealth management and asset management industries in China are all undergoing rapid changes and growth. We operate in a competitive environment and compete for clients on the basis of product offering and performance, client services, reputation and brand names. Our ability to compete in this environment is also affected by license requirements for the distribution of investment products, the provision of asset management and certain other services imposed on businesses operating in such industries. Our future success in each of these areas will depend in part on our ability to continue to maintain the relevant licenses and anticipate and meet market needs on a timely and cost-effective basis.

In our wealth management business, we face competition primarily from other independent wealth management companies as well as commercial banks and their wealth management subsidiaries, private banks and securities firms. In our asset management business, we also face competition from other asset management service providers in the market, including managers of private equity funds, real estate funds and public securities funds. In addition, our other businesses segment faces competition from a range of financial service providers which offer similar services in China. As part of China's reform and opening policy, the Chinese government has further liberalized the financial sector in recent years, including lifting certain restrictions on the business scope of financial institutions such as foreign banks, securities companies and fund management companies, reducing quantitative entry conditions for foreign investors to invest in banking and insurance institutions and carry out these businesses, relaxing the limits on foreign ownership of joint ventures in China's financial sectors such as banking, securities investment fund management companies, securities and insurance companies. If such liberalization continues, we may face additional competition in the industries in which we operate and our market share might be threatened or taken by foreign competitors or their joint ventures operating in the Chinese financial market.

Many of our competitors have greater financial and marketing resources or larger customer base. For example, the PRC commercial banks we compete with tend to enjoy significant competitive advantages due to their nationwide distribution networks, longer operating histories, larger customer bases and settlement capabilities. Moreover, many product partners with whom we currently have relationships, such as private equity investment firms, are also engaged in, or may in the future engage in, the distribution of third-party investment products and may benefit from the integration of investment products with their other product offerings.

## Our failure to respond to rapid product innovation in the financial industry in a timely and cost-effective manner may have an adverse effect on our business and operating results.

The financial industry is increasingly influenced by frequent new product and service introductions and evolving industry standards. We believe that our future success will depend on our ability to continue to anticipate product and service innovations and to offer additional products and services that meet evolving standards on a timely and cost-effective basis. There is a risk that we may not successfully identify new product and service opportunities or develop and introduce these opportunities in a timely and cost-effective manner. In addition, products and services that our competitors develop or introduce may render our products and services less competitive. As a result, our failure to respond to product and service innovation that may affect our industry in the future may have a material adverse effect on our business and results of operations.

## If we fail to maintain an effective system of internal controls over financial reporting, we may be unable to accurately report our results of operations or prevent fraud, and investor confidence and the market price of our ADSs may be materially and adversely affected.

As a public company in the United States, we are subject to the Sarbanes-Oxley Act of 2002. Section 404 of the Sarbanes-Oxley Act of 2002, or Section 404, requires that we include a report from management on the effectiveness of its internal control over financial reporting in our annual report on Form 20-F. In addition, our independent registered public accounting firm must attest to and report on the effectiveness of our internal control over financial reporting.

Our management has concluded that our internal control over financial reporting is effective as of December 31, 2022. Our independent registered public accounting firm has issued an attestation report on our management's assessment of our internal control over financial report and has concluded that our internal control over financial reporting is effective in all material aspects.

However, if we fail to maintain the adequacy of our internal control over financial reporting, as these standards are modified, supplemented or amended from time to time, we may not be able to conclude on an ongoing basis that we have effective internal control over financial reporting in accordance with Section 404. If we fail to maintain an effective internal control system, our financial statements could contain material misstatements and we could fail to meet our reporting obligations, which would likely cause investors to lose confidence in our reported financial information. This could in turn limit our access to capital markets, harm our results of operations, and lead to a decline in the trading price of our ADSs.

## Adverse changes in China's or global economic and political policies could materially and adversely affect our business, financial condition and results of operations.

Any prolonged slowdown in the global or Chinese economy may have a negative impact on our business, results of operations and financial condition, and continued turbulence in the international markets may adversely affect our ability to access the capital markets to meet potential liquidity needs.

### Table of Contents

Economic conditions in China are sensitive to global economic conditions, as well as changes in domestic economic and political policies and the expected or perceived overall economic growth rate in China. Since we derive the majority of our revenues from our operations in China, our business and prospects may be affected by economic, political and legal developments or changes in the financial markets in China. Our revenues ultimately depend on the appetite of our clients to invest in the investment products we distribute or manage, which in turn depend on their level of disposable income, perceived future earnings and willingness to invest. As there are still substantial uncertainties in the current and future conditions in the global and China's economies, our clients may reduce or delay their investment in the financial markets in general, and defer or forgo the purchase of products we distribute or manage. We may have difficulty expanding our client base fast enough, or at all, to offset the impact of decreased investment by our existing clients. Additionally, our business and prospects are directly affected by the inherent risks associated with the capital markets in China, such as market volatility, overall investment sentiments, fluctuations in capital raising and trading volumes and the creditworthiness of the securities industry. Securities market volatility could discourage investor confidence and reduce securities trading and corporate finance activities, which, in turn, may negatively affect the commission income, recurring service fees and performance-based income we earn from our wealth management and asset management businesses due to reduced value of our wealth management and asset management portfolio and increased client redemptions. Moreover, insolvencies associated with an economic downturn could adversely affect our business through the loss of investment product providers or clients or by hampering our ability to place business. Any prolonged slowdown in the global or China's economy may lead to reduced investment in the products we distribute or manage, which could materially and adversely affect our financial condition and results of operations. Specifically, owners of small to medium enterprises and our other entrepreneur clients who face pressures in business operations and cash flow because of the COVID-19 outbreak might reduce their transaction volumes with us.

In addition, our results of operations may also be affected by geopolitical events and other developments beyond our control, which may in turn adversely affect the economic and market conditions in China and globally. There have been concerns over unrest and terrorist threats in the Middle East, Europe and elsewhere, as well as over the conflicts involving Ukraine, Syria and North Korea. For example, the conflict between Russia and Ukraine has resulted in an escalated regional instability, amplified the existing geopolitical tension among Russia and other countries in the region and in the west, as well as adversely affected commodity and other financial markets or economic conditions. The United States, European Union, the United Kingdom, Switzerland and other countries have imposed, and may further impose, financial and economic sanctions and export controls targeting certain Russian entities and/or individuals, which could adversely affect the global economy and financial markets, even though we do not have any direct exposure to Russia or the adjoining geographic regions. The duration of such conflict and the related sanctions, as well as their impact on the global financial markets, cannot be predicted. In addition, there is significant uncertainty about the future relationship between the United States and China with respect to trade policies, treaties, government regulations and tariffs. Furthermore, there is considerable uncertainty over the long-term effects of the monetary and fiscal policies adopted by central banks and financial authorities in some of the world's leading economies, including the United States and China.

Moreover, a slowdown in the global or Chinese economy or the recurrence of any financial disruptions may have a material and adverse impact on financings available to us. The weakness in the economy could erode investors' confidence, which constitutes the basis of the equity markets. Any financial turmoil affecting the financial markets and banking system may significantly restrict our ability to obtain financing in the capital markets or from financial institutions on commercially reasonable terms, or at all. Although we are uncertain about the extent to which any global financial and economic crisis or slowdown of the China's economy may impact our business, there is a risk that our business, results of operations and prospects may be materially and adversely affected by any global economic downturn or any prolonged slowdown of the China's economy.

### Our business is subject to the risks associated with international operations.

International expansion is an important component of our growth strategy, with revenues from countries and regions outside of mainland China representing 26.5% of our total revenues in 2022. Expanding our business overseas exposes us to a number of risks, including but not limited to:

- our ability to select the appropriate geographical regions for international expansion;
- difficulty in understanding local markets and culture and complying with unfamiliar laws and regulations;
- unexpected legal or regulatory changes in local markets;

- fluctuations in currency exchange rates;
- difficulty in identifying appropriate partners and establishing and maintaining good cooperative relationships with them;
- difficulty in recruiting and retaining qualified personnel;
- potentially adverse tax consequences; and
- increased costs associated with doing business in foreign jurisdictions.

### We may face risks related to natural disasters, health epidemics and other outbreaks, which could significantly disrupt our operations.

In addition to the impact of COVID-19, our business could be materially and adversely affected by natural disasters, health epidemics or other public safety concerns affecting China or elsewhere in the world. Natural disasters may give rise to server interruptions, breakdowns, system failures, technology platform failures or internet failures, which could cause the loss or corruption of data or malfunctions of software or hardware as well as adversely affect our ability to provide services. There have been outbreaks of epidemics in China and globally, which could disrupt our business operation. In addition, our results of operations could be adversely affected to the extent that any health epidemic harms the Chinese economy in general and a prolonged outbreak of any of these illnesses or other adverse public health developments in China or elsewhere. Such outbreaks could significantly impact our industry, and any failure to have our business insurance claims covered could severely disrupt our operations and adversely affect our business, financial condition and results of operations.

Our headquarters is located in Shanghai, where most of our management and employees currently reside. Our relationship managers are based in 75 cities in mainland China, and various offices overseas. Consequently, if any natural disasters, health epidemics or other public safety concerns were to affect Shanghai and other locations where our offices reside in, our operation may experience material disruptions, which may materially and adversely affect our business, financial condition and results of operations. We are also vulnerable to natural disasters and other calamities. Fire, floods, typhoons, earthquakes, power loss, telecommunications failures, breakins, war, riots, terrorist attacks or similar events may give rise to server or service interruptions, breakdowns, system failures, technology platform failures or internet failures, which could cause the loss or corruption of data or malfunctions of software or hardware, as well as adversely affect our ability to provide products and services. Our business operation could also be disrupted if any of our employees are suspected of having contracted any contagious disease or condition, since it could require our employees to be quarantined or our offices to be closed down and disinfected. All of these may have a material adverse effect on our results of operations and financial condition in the near terms. Additionally, if the outbreak persists or escalates, we may be subject to further negative impact on our business operations or financial condition.

In addition, our business, results of operations, financial conditions and prospects could also be adversely affected to the extent that any natural disasters, health epidemics and other outbreaks harms the Chinese and global economies in general.

### Certain of the investment products we distribute or manage have real estate or real estate-related businesses as underlying assets. These products are subject to the risks inherent in the construction, development, ownership and operation of real estate, as well as risks associated with regulatory and policy changes affecting the real estate industry in China.

Certain investment products that we distribute or manage have real estate or real estate-related business in China as their underlying assets. In 2020, 2021 and 2022, the total value of investment products that we distributed with real estate or real estate-related businesses as the underlying assets accounted for 0.8%, 0.9% and 1.9% of the total value of all the products we distributed, respectively. Real estate investments as a percentage of our total AUM were 8.3%, 4.3% and 4.3% in 2020, 2021 and 2022, respectively. Our real estate investments primarily include two properties in Shanghai and seven properties in the United States.

Although we are not exposed to risks related to high yield bonds issued by Chinese residential real estate developers, such products are still subject to the risks inherent in the ownership and operation of real estate and real estate-related businesses and assets. These risks include those associated with the burdens of ownership of real property, general and local economic conditions, changes in supply of and demand for competing properties in an area, natural disasters, changes in government regulations, changes in real property tax rates, changes in interest rates, the reduced availability of mortgage funds, which may render the sale or refinancing of properties difficult or impracticable, and other factors that are beyond our control.

In particular, the real estate industry in China is subject to governmental regulation and policy changes. The PRC government exerts considerable direct and indirect influence on the development of the real estate sector by imposing various industry policies and other economic measures. Specifically, in the past few years, PRC governments at both national and local levels have adopted numerous policies to slow down the surge of real estate prices and to curb speculative buying through more stringent implementation of residential price control measures, some of which were subsequently cancelled when the market turned softer. Such measures may adversely impact the real estate market, dissuade potential purchasers from making purchases, reduce transaction volume, cause a decline in selling prices, and prevent developers from raising capitals they need and increase developers' costs to start new projects. In addition, we cannot assure you that the PRC government will not adopt new measures in the future that may result in lower growth rates in the real estate industry. Frequent changes in government policies may also create uncertainty that could discourage investment in the real estate sector.

### Any failure to ensure cybersecurity or protection of our clients' personal data or privacy could lead to legal liabilities, adversely affect our reputation and have a material adverse effect on our business, financial condition or results of operations.

Our services involve the exchange of information, including personal and financial information related to our clients in a variety of electronic and non-electronic means.

We face risks inherent in handling large volumes of data and protecting such data, particularly concerning transactions and other activities that take place on our platform, including but not limited to:

- protecting the data on our system, including against attacks on our system by outside parties or fraudulent behaviors by our employees;
- addressing concerns related to privacy and data-sharing, safety, security and other factors; and
- complying with applicable laws, rules and regulations relating to the collection, use, disclosure or security of personal information, including any requests from regulatory and government authorities relating to such data.

There have been many media reports about different financial services companies, consumer-based companies, governmental agencies and other organizations involving unauthorized disclosure of confidential information related to their clients or users in recent years, as well as cyber-attacks involving the dissemination, theft and destruction of corporate information or other assets, which resulted in third-party claims or actions against these companies. There have also been incidents where hackers have requested "ransom" payments in exchange for not disclosing client information or for restoring access to information or systems.

We are occasionally the target of attempted cyber-attacks, including denial-of-service attacks, and we continuously monitor and develop our systems to protect our technology infrastructure and data from misappropriation or corruption. We may face an increasing number of attempted cyber-attacks as we expand our mobile- and other Internet-based products and services, as well as our usage of mobile technologies and as we provide more of these services to a greater number of individual clients. In addition, in collaboration with third-party vendors and their respective service providers, agents, exchanges, clearing houses and other financial institutions, we could be adversely impacted if any of them is subject to a successful cyber-attack or other information security event. These effects could include the loss of access to information or services from the third party subject to the cyber-attack or other security breach, which could, in turn, interrupt certain of our businesses.



Our efforts in enhancing the security of our systems and information may not be successful in anticipating, detecting or implementing effective preventive measures against all cyber threats, especially because the techniques used are increasingly sophisticated, change frequently and are often not recognized until attacks are launched. Cyber-attacks can originate from a variety of sources. Any system failure or security breach or lapse that results in the leakage of user data could harm our reputation and brand and, consequently, our business, in addition to exposing us to potential legal liability. We rely on a complex network of process and software controls to protect the confidentiality of data provided to us or stored on our systems. If we do not maintain adequate internal controls or fail to implement new or improved controls as necessary, we may experience data misappropriation or breach of confidentiality. We could be subject to liability if we inappropriately disclose any client's personal information, or if third parties are able to penetrate our network security or otherwise gain access to any client's name, address, portfolio holdings, or other personal information stored by us. Any such event could subject us to claims for identity theft or other similar fraud claims or claims for other misuses of personal information, such as unauthorized marketing or unauthorized access to personal information. In addition, such events would cause our clients to lose their trust and confidence in us, which may result in a material adverse effect on our business, results of operations and financial condition.

In addition, as we provide investment product distribution services for product partners, we may have to share certain personal information of our investors with contracted product partners, such as names, addresses, phone numbers and transaction accounts. We have limited control or influence over the security policies or measures adopted by such product partners. Any compromise or failure of the information security measures of these product partners could also have a material and adverse effect on our reputation, business, prospects, financial condition and results of operations.

## The proper functioning of our technology platforms is essential to our business. Any significant failure in our information technology systems could have a material adverse effect on our business and profitability.

Our business is highly dependent on the ability of our information technology systems to timely process a large amount of information relating to the investment products and services we provide to our clients. The proper functioning of our financial control, accounting, product database, client database, client service and other data processing systems, together with the communication systems between our various service centers and our headquarters in Shanghai, is critical to our business and to our ability to compete effectively. In particular, we rely on our online service platforms, including our website www.noah-fund.com and our mobile applications, such as WeNoah, Fund Smile and iNoah, to provide our clients with updated information about the products they purchased. Maintaining and improving our technology infrastructure requires a significant level of investment. Any failure to maintain satisfactory performance, reliability, security and availability of our network infrastructure could result in the unavailability or slowdown of our website or reduced order fulfillment performance and cause significant harm to our reputation and our ability to attract and maintain users. Server interruptions, breakdowns or system failures in the cities where we maintain our servers and system hardware, including failures that may be attributable to sustained power shutdowns, or other events within or outside our control, could reduce the volume of products sold and the attractiveness of product offerings on our platform. We maintain our backup system hardware and operate our back-end infrastructure, but such backup may not be effective in addressing any of the foregoing problems. Our network systems are also vulnerable to damage from computer viruses, fire, flood, earthquake, power loss, telecommunications failures, computer hacking and similar events. Although we have not experienced any major system failures, any such future occurrences could reduce client satisfaction, damage our reputation and may materially and adversely affect our financial condition, results of operations and business prospects.

## We may not be able to prevent unauthorized use of our intellectual property, which could reduce demands for our products and services, adversely affect our revenues and harm our competitive position.

We rely primarily on a combination of copyrights, trade secret, trademarks, competition laws and contractual arrangements to protect our intellectual property rights. We cannot assure you that the steps we have taken or will take in the future to protect our intellectual property rights will be sufficient. The implementation, enforcement and scope of protection of intellectual property-related laws in China is evolving and may be subject to uncertainties. Current or potential competitors may use our intellectual property without authorization to develop products and services that are substantially equivalent or superior to ours, which could reduce demands for our solutions and services, adversely affect our operational results and harm our competitive position. Even if we are able to discover evidence of infringement or misappropriation, our recourse against such competitors may be limited or we may have to pursue litigation, which could involve substantial costs and diversion of our management's attention from the operation of our business.

### We may face intellectual property infringement claims against us, which could be time-consuming and costly to defend and may result in the loss of significant rights by us.

Intellectual property litigation is expensive and time-consuming and could divert resources and management attention from the operation of our business even if the claim is without merit. Although we have not been subject to any litigation, pending or threatened, alleging infringement of third parties' intellectual property rights, we cannot assure you that such infringement claims will not be asserted against us in the future. If there is a successful claim of infringement, we may be required to alter our services, cease certain activities, pay substantial royalties and damages to, and obtain one or more licenses from, third parties. We may not be able to obtain those licenses on commercially acceptable terms, or at all. Any of those consequences could reduce our revenues, impair our client relationships and harm our reputation.

## Confidentiality agreements with employees, product partners and others may not adequately prevent disclosure of our trade secrets and other proprietary information.

We require our employees, product partners and others to enter into confidentiality agreements in order to protect our trade secrets, other proprietary information and, most importantly, our client information. These agreements might not effectively prevent disclosure of our trade secrets, know-how or other proprietary information and might not provide an adequate remedy in the event of unauthorized disclosure of such confidential information. In addition, others may independently discover trade secrets and proprietary information, and in such cases we could not assert any trade secret rights against such parties. We may be subject to costly and time-consuming litigations to protect or defend ourselves in these incidents, which may materially and adversely affect our business and financial condition.

## Our future success depends to a certain extent on our continuing efforts to retain our existing management team and other key employees as well as to attract, integrate and retain highly skilled and qualified personnel, and our business may be disrupted if our efforts are unsuccessful.

Our future success depends to a certain extent on the continued services of our current executive officers and senior management team. We also rely on the skills, experience and efforts of other key employees, including management, marketing, support, research and development, technical and services personnel. Qualified employees are in high demand across the financial service industries in China, and our future success depends on our ability to attract, train, motivate and retain highly skilled employees and the ability of our executive officers and other members of our senior management to work effectively as a team.

If one or more of our executive officers or other key employees are unable or unwilling to continue in their present positions, we may not be able to find replacements easily, which may disrupt our business operations. We do not have key personnel insurance in place. If any of our executive officers or other key employees joins a competitor or forms a competing company, we may lose clients, know-how, key professionals and staff members. Each of our executive officers has entered into an employment agreement with us, which contains confidentiality and non-competition provisions. However, if any dispute arises between our executive officers and us, we cannot assure you of the extent to which any of these agreements could be enforced in China.

### If we fail to attract and retain qualified relationship managers, our business could suffer.

We rely on our relationship managers to develop and maintain relationships with our clients for our wealth management business. Our relationship managers serve as our day-to-day contacts with our clients and carry out a substantial portion of the client services we deliver. Their professional competence and approachability are essential to establishing and maintaining our brand image. We rely on our relationship managers to distribute investment products, from which we derive substantially all of our revenues. As we further grow our business and expand into new cities and regions, we have an increasing demand for professional relationship managers. We have been actively recruiting and will continue to recruit qualified relationship managers to join our coverage network. However, there is no assurance that we can recruit and retain sufficient relationship managers to support our further growth. In some of the regions where we have recently established or plan to establish service centers, the talent pool from which we can recruit relationship managers is smaller than in national economic centers such as Shanghai and Beijing. Even if we could recruit sufficient relationship managers, we may have to incur disproportional training and administrative expenses in order to prepare our local recruits for their job. If we are unable to attract, train and retain highly productive relationship managers, our business could be materially and adversely affected. Competition for relationship managers may also force us to increase the compensation of our relationship managers, which would increase operating cost and reduce our profitability.

### We may be subject to domestic and overseas anti-corruption, anti-money laundering, counter-terrorist financing and sanctions related laws and regulations and any failure by us to comply with such laws and regulations could damage our reputation, expose us to significant penalties, and decrease our income and profitability.

We are subject to anti-corruption, anti-money laundering, counter-terrorist financing and sanctions related laws and regulations in the PRC and other jurisdictions where we operate. These laws and regulations require wealth management providers to establish sound internal control policies and procedures with respect to the relevant monitoring and reporting activities. Such policies and procedures require us to, among other things, establish a customer identification system in accordance with relevant rules, record the details of customer activities and report suspicious transactions to relevant authorities.

While we have adopted policies and procedures aimed at detecting and preventing the use of our services to facilitate money laundering activities, terrorist acts or business of sanctioned persons, such policies and procedures may not completely eliminate instances in which we may be used by other parties to engage in money laundering and other illegal or improper activities without our knowledge. In addition, there is no assurance that our employees will always abide by our anti-corruption and integrity policies. In the event that we fail to fully comply with applicable laws and regulations, the relevant government agencies may impose fines or other penalties against us, and our reputation, financial condition and results of operations may be negatively affected.

### We have limited insurance coverage.

Insurance companies in mainland China currently do not offer as extensive an array of insurance products as insurance companies in more developed economies. For example, while we are able to obtain professional indemnity insurance in Hong Kong for our operations located there, such insurance offerings are rare in mainland China. Other than casualty insurance on some of our assets, and directors, supervisors and senior executives' liability insurance, we do not have commercial insurance coverage on our other assets and we do not have insurance to cover our business or interruption of our business, litigation or product liability. We have determined that the costs of insuring for these risks and the difficulties associated with acquiring such insurance on commercially reasonable terms make it impractical for us to have such insurance. Any uninsured occurrence of loss or damage to property, litigation or business disruption may result in our incurring substantial costs and the diversion of resources, which could have an adverse effect on our results of operations and financial condition.

### A downgrade in our credit rating could restrict our access to, and negatively impact the terms of, current or future financings.

Standard & Poor's Global Ratings ("S&P") has given us an investment grade long-term credit rating. We cannot provide assurance that our current rating will remain in effect for any given period of time or will not be lowered or withdrawn entirely by S&P if, in its judgment, circumstances so warrant. Any decision by S&P to downgrade our rating in the future, or any rating by other rating agencies below our current S&P rating, particularly below investment grade, could restrict our access to, and negatively impact the terms and conditions of future financings. Specifically, if our rating is downgraded and we decide to conduct more financings, such as obtaining bank loans, our borrowing costs would increase. In addition, we may not be able to obtain favorable credit terms or lenders may require us to provide collateral, letters of credit, or other forms of security, which would increase our operating costs.

## We have granted, and may continue to grant, share options and other forms of share-based incentive plans, which may result in increased share-based compensation expenses.

We have adopted the Share Incentive Plans for the purposes of attracting and retaining the best available personnel by linking the personal interests of our employees to our success and by providing such individuals with an incentive for outstanding performance to generate superior returns for the Shareholders. As of December 31, 2022, there were 925,473 options to purchase ordinary shares outstanding, and 89,855 restricted shares had been issued and were outstanding under the 2010 and 2017 Share Incentive Plan. In 2020, 2021 and 2022, we recorded share-based compensation expenses of RMB59.8 million, RMB51.0 million and RMB42.3 million (US\$6.1 million), respectively.

We believe the granting of share-based compensation is of significant importance to our ability to attract and retain key personnel and employees, and we will continue to grant share-based compensation to employees in the future. As a result, our expenses associated with share-based compensation may increase, which may have an adverse effect on our results of operations.

### We are subject to credit risk.

We are subject to credit risk related to accounts receivable, amounts due from related parties and loans receivable, and any significant default on our receivables could materially and adversely affect our liquidity, financial condition and results of operations. As of December 31, 2020, 2021 and 2022, our accounts receivables amounted to RMB434.5 million, RMB808.0 million and RMB498.1 million (US\$72.2 million), respectively, our amounts due from related parties amounted to RMB520.2 million, RMB451.4 million and RMB443.4 million (US\$64.3 million), respectively, and our loans receivable amounted to RMB418.9 million, RMB595.8 million and RMB465.8 million (US\$67.5 million). We may not be able to collect all such receivables due to a variety of factors that are beyond our control. For example, fund investors may not satisfy their contractual obligation to fund capital calls when requested by Gopher or other fund managers of the funds. This may result in shortfalls in capital and may affect the ability of our funds to consummate investments and adversely affect our ability to receive service fees and other income. If we are not able to effectively manage the credit risk associated with our receivables, or if one or more counterparties run into financial difficulties, this could result in losses for us. The performance of our funds may also be affected by credit risk, which could have an adverse effect on our income.

## Fluctuation of fair value change of short-term and long-term investments that we made and valuation uncertainty of other long-term investments measured at fair value due to the use of unobservable inputs may adversely affect our financial condition, results of operations, and prospects.

From time to time, we purchase short-term investments, which mainly include held-to-maturity investments, available-for-sale investments, trading debt securities and investments held by consolidated investment funds measured at fair value, and long-term investments, which consist of investments in several private equity funds as a limited partner and equity investments of common shares of several companies. The methodologies that we use to assess the fair value of the short-term and long-term investments involve a significant degree of management judgment and are inherently uncertain. We are exposed to credit risks in relation to our short-term and long-term investments, which may adversely affect the net changes in their fair value. As of December 31, 2020, 2021 and 2022, we had short-term investments of RMB114.9 million, RMB92.8 million and RMB316.0 million (US\$45.8 million), and long term investments of RMB536.4 million, RMB668.6 million and RMB774.1 million (US\$112.2 million), respectively. In addition, certain of our other long-term investments are measured at fair value with significant unobservable inputs used in the valuation techniques. Changes in any of these unobservable inputs may result in changes of the valuation of our other long-term investments measured at fair value, which leads to uncertainty in accounting estimation. We cannot assure you that market conditions will create gains on our short-term and long-term investments in the future. If we incur such fair value losses or impairment losses, our financial condition, results of operations, and prospects may be adversely affected.

### We are subject to risk of recoverability of deferred tax assets.

We recorded deferred tax assets of RMB224.2 million, RMB335.9 million, RMB436.4 million (US\$63.3 million), respectively, as of December 31, 2020, 2021 and 2022. We periodically assess the probability of the realization of deferred tax assets, using significant judgments and estimates with respect to, among other things, the nature, frequency and severity of recent losses, forecasts of future profitability, the duration of statutory carry forward periods, our experience with tax attributes expiring unused and tax planning alternatives. Our ability to realize deferred tax assets depends on the ability to generate sufficient taxable income within the carry forward periods provided for in the tax law. Any changes in management's judgment as well as our future taxable profits and tax planning strategies would affect the carrying amounts of deferred tax assets to be recognized and the recoverability of deferred tax assets recognized in our consolidated financial statements, and therefore could materially and adversely affect our financial condition and results of operation in future years.

### Our investments in affiliates may not be successful and we may incur significant losses or be subject to liquidity risk as a result.

Our investments in affiliates primarily consist of (i) investments in affiliated companies, over which we had significant influence generally through an ownership interest of 20% or higher, but not considered as control, and (ii) investments in funds that we served as general partner or fund manager, including Gopher Transform Private Fund, real estate funds and real estate funds of funds, private equity funds of funds, and other public securities funds of funds. We may not be successful in achieving the strategic objective upon which any given investment or joint venture is premised, and we could lose all or part of our investment. As of December 31, 2020, 2021 and 2022, we recorded investments in affiliates of RMB1,264.7 million, RMB1,402.1 million and RMB1,491.8 million (US\$216.3 million), respectively. We recognized impairment losses on investments in affiliates of RMB38.2 million, nil and RMB0.5 million (US\$0.1 million) for the years ended December 31, 2020, 2021 and 2022, respectively, which were recorded as income from equity in affiliates in the consolidated statements of operations. Therefore, any such losses may have a material adverse effect on our results of operations, and in particular, our net income or loss.

In addition, our investments in affiliates are relatively illiquid as there is no cash flow until proceeds from the disposal of investments and payments of dividends, among others, have been received. We cannot predict whether such entities will declare any dividends or make any other distributions to us. Therefore, the illiquidity nature of our investments in affiliates may limit our ability to respond to adverse changes in the performance of such investees and subject us to liquidity risk, which may in turn materially and adversely affect our financial condition and result or operations.

### The government subsidies received by us were nonrecurring in nature.

For the years ended December 31, 2020, 2021 and 2022, certain government subsidies of RMB113.4 million, RMB115.9 million and RMB129.5 million (US\$18.8 million), respectively, were granted to us as incentives for our investing and operating in certain local districts in the PRC. These government subsidies are non-recurring in nature and the amounts of these subsidies were subject to the discretion of local governments and there were no fulfilled conditions or contingencies. There is no assurance that we will receive such government subsidies for future financial years.

### **Risks Related to Our ADSs and Ordinary Shares**

### The market price for our ADSs and/or ordinary hares may continue to be volatile.

The trading prices of our ADSs have been, and are likely to continue to be, volatile and could fluctuate widely due to factors beyond our control. The trading prices of our ADSs in NYSE ranged from US\$12.78 to US\$33.57 per ADS in 2022. Moreover, as we completed our global offerings and listing in Hong Kong in July 13, 2022, the trading price of our ordinary shares can be volatile for similar or different reasons. The trading prices of our ordinary shares in Hong Kong Stock Exchange ranged from HK\$200.8 to HK\$307.8 per ordinary share in 2022. In addition, securities markets may from time to time experience significant price and volume fluctuations that may or may not relate to our operating performance, which may have a material and adverse effect on the market price of our ADSs and/or ordinary shares. In particular, volatility in the PRC stock markets in the last few years has resulted in some volatility in the trading prices of most China-based companies whose shares are traded in Hong Kong and/or the United States. The market price for our ADSs and/or ordinary shares is likely to be highly volatile and subject to wide fluctuations in response to factors including the following:

- variation in our revenues, earnings, cash flow and data related to our user base or user engagement;
- regulatory developments in our target markets affecting us, our clients or our competitors;
- announcements of studies and reports relating to the quality of our products and services or those of our competitors;
- changes in the performance or market valuations of other companies in the industries in which we operate;
- actual or anticipated fluctuations in our quarterly results of operations and changes or revisions of our expected results;
- changes in financial estimates by securities research analysts;

- detrimental adverse publicity about us or our industry;
- conditions in the industries in which we operate;
- announcements by us or our competitors of new services, investments, acquisitions, strategic relationships, joint ventures or capital commitments;
- addition or departure of key personnel;
- fluctuations of exchange rates between the Renminbi and the U.S. dollar;
- release or expiry of transfer restrictions on our outstanding ordinary shares or ADSs.
- sales or perceived potential sales of additional ordinary shares or ADSs; and
- potential litigation or regulatory investigations.

In addition, the market prices for China-based companies listed in the United States and/or Hong Kong have experienced volatility that might have been unrelated to the operating performance of such companies. The substantial declines in the market prices of the securities of China-based companies may affect the attitudes of investors toward Chinese companies listed in the United States and/or Hong Kong in general, which consequently may impact the market price of our ADSs and/or ordinary shares, regardless of our actual operating performance. In addition, any negative news or perceptions about inappropriate corporate governance practices or corporate structure, fraudulent accounting or other matters of some China-based companies may also negatively affect the attitudes of investors towards China-based companies in general, including us, regardless of whether we have engaged in any inappropriate activities.

The global financial crisis and the ensuing economic recessions in many countries have contributed and may continue to contribute to extreme volatility in the global stock markets, such as the large declines in share prices in the United States, mainland China, Hong Kong and other jurisdictions at various times since 2008. These broad market and industry fluctuations may adversely affect the prices of our ADSs and/or ordinary shares, regardless of our operating performance. In the past, shareholders of a public company have often instituted securities class action suits against us following periods of instability in the market price of that company's securities. If we were involved in a class action suit, it could divert a significant amount of our management's attention and other resources from our business and operations, which could harm our results of operations and require us to incur significant expenses to defend the suit. Any such class action suit, whether or not successful, could harm our reputation and restrict our ability to raise capital in the future. In addition, if a claim is successfully made against us, we may be required to pay significant damages, which could have a material adverse effect on our financial condition and results of operations.

The volatility resulting from any of the above factors may affect the price at which you could sell the ADSs and/or ordinary shares.

## There is no assurance if and when we will pay dividends in the future. Therefore, you should not rely on an investment in our ADSs and/or ordinary shares as a source of future dividend income.

Though our board of directors has approved and adopted a new dividend policy on August 10, 2022, according to which, in normal circumstances, the annual dividends to be declared and distributed in each calendar year shall be, in principle, no less than 10% of the Group's non-GAAP net income attributable to the Shareholders of the preceding financial year as reported in the our audited annual reports, the dividend policy shall in no way constitute a legally binding commitment by us in respect of our future dividend and/or in no way obligate us to declare a dividend at any time or from time to time. There can be no assurance that dividends will be paid in any particular amount for any given year. In addition, our shareholders by ordinary resolution may approve or disapprove the proposed dividend distribution proposal by our board of directors. Under Cayman Islands law, a Cayman Islands company may pay a dividend on its shares out of either profit or share premium amount, provided that in no circumstances may a dividend be paid if this would result in our company being unable to pay its debts as they fall due in the ordinary course of business. Even if our board of directors decides to declare and pay dividends, the timing, amount and form of future dividends, if any, will depend on, among other things, our future results of operations and cash flow, our capital requirements and surplus, the amount of distributions, if any, received by us from our subsidiaries, our financial condition, contractual restrictions and other factors deemed relevant by our board of directors. We may not declare any dividend in the future, and even if we do so, any future dividend may be less than those historically declared. Therefore, you should not rely on an investment in our ADSs and/or ordinary shares as a source of future dividend income. Accordingly, the return on your investment in our ADSs and/or ordinary shares will likely depend entirely upon any future price appreciation of our ADSs and/or ordinary shares. There is no guarantee that our ADSs and/or ordinary shares will appreciate in value or even maintain their current price.

## Substantial future sales or perceived potential sales of our ADSs and/or ordinary shares in the public market could cause the price of our ADSs and/or ordinary shares to decline.

Additional sales of our ADSs and/or ordinary shares in the public market, or the perception that these sales could occur, could cause the market price of our ADSs and/or ordinary shares to decline. Such sales also might make it more difficult for us to sell equity or equity-related securities in the future at a time and price that we deem appropriate. If any existing shareholder or shareholders sell a substantial amount of our ADSs and/or ordinary shares, the prevailing market price for our ADSs and/or ordinary shares could be adversely affected. In addition, if we pay for our future acquisitions in whole or in part with additionally issued ordinary shares, your ownership interests in our company would be diluted and this, in turn, could have a material and adverse effect on the price of our ADSs and/or ordinary shares.

### Techniques employed by short sellers may drive down the trading price of our ADSs and/or ordinary shares.

Short selling is the practice of selling securities that the seller does not own but rather has borrowed from a third-party with the intention of buying identical securities back at a later date to return to the lender. The short seller hopes to profit from a decline in the value of the securities between the sale of the borrowed securities and the purchase of the replacement shares, as the short seller expects to pay less in that purchase than it received in the sale. As it is in the short seller's interest for the price of the security to decline, many short sellers publish, or arrange for the publication of, negative opinions regarding the relevant issuer and its business prospects in order to create negative market momentum and generate profits for themselves after selling a security short. These short attacks have, in the past, led to selling of shares in the market.

Public companies listed in the United States that have substantially all of their operations in China have been the subject of short selling. Much of the scrutiny and negative publicity has centered on allegations of a lack of effective internal control over financial reporting resulting in financial and accounting irregularities and mistakes, inadequate corporate governance policies or a lack of adherence thereto and, in many cases, allegations of fraud. As a result, many of these companies are now conducting internal and external investigations into the allegations and, in the interim, are subject to shareholder lawsuits and/or SEC enforcement actions.



It is not clear what effect such negative publicity could have on us. If we were to become the subject of any unfavorable allegations, whether such allegations are proven to be true or untrue, we could have to expend a significant amount of resources to investigate such allegations and/or defend ourselves. While we would strongly defend against any such short seller attacks, we may be constrained in the manner in which we can proceed against the relevant short seller by principles of freedom of speech, applicable state law or issues of commercial confidentiality. Such a situation could be costly and time-consuming and could distract our management from growing our business. Even if such allegations are ultimately proven to be groundless, allegations against us could severely impact our business operations and shareholder's equity, and any investment in our ADSs and/or ordinary shares could be greatly reduced or rendered worthless.

## If securities or industry analysts do not publish research or reports about our business, or if they adversely change their recommendations regarding our ADSs and/or ordinary shares, the market price for our ADSs and/or ordinary shares and trading volume could decline.

The trading market for our ADSs and/or ordinary shares will be influenced by research or reports that industry or securities analysts publish about our business. If one or more analysts who cover us downgrade our ADSs and/or ordinary shares, the market price for our ADSs and/or ordinary shares would likely decline. If one or more of these analysts cease to cover us or fail to regularly publish reports on us, we could lose visibility in the financial markets, which in turn could cause the market price or trading volume for our ADSs and/or ordinary shares to decline.

## Our memorandum and articles of association contain provisions that could discourage a third party from seeking to obtain control of our company, which could adversely affect the interests of holders of our ordinary shares and ADSs by limiting their opportunities to sell them at a premium.

Our sixth amended memorandum and articles of association contain certain provisions that could limit the ability of others to acquire control of our company, including provisions that, subject to the requirements under the Hong Kong Listing Rule, grant to our board of directors the authority to issue shares, grant rights over existing shares or issue other securities in one or more series as they deem necessary and appropriate and determine designations, powers, preferences, privileges and other rights, including dividend rights, conversion rights, terms of redemption and liquidation preferences, any or all of which may be greater than the powers and rights associated with Shares held by existing Members, at such time and on such other term as they think proper. The provisions could have the effect of depriving holders of our ordinary shares or ADSs of the opportunity to sell their shares or ADSs at a premium over the prevailing market price by discouraging third parties from seeking to obtain control of our company in a tender offer or similar transactions.

### The voting rights of holders of our ADSs are limited by the terms of the deposit agreement, and holders of our ADSs may not be able to exercise their right to direct the voting of the underlying shares represented by their ADSs.

Holders of our ADSs may not have the same voting rights as the holders of our ordinary shares. Except as described in this annual report and in the deposit agreement for the ADSs, holders of our ADSs will not be able to exercise voting rights attaching to the shares represented by our ADSs on an individual basis. Holders of our ADSs will appoint the depositary or its nominee as their representative to exercise the voting rights attaching to the shares represented by the ADSs. Holders of our ADSs may not receive voting materials in time to instruct the depositary to vote, and it is possible that holders of our ADSs, or persons who hold their ADSs through brokers, dealers or other third parties, will not have the opportunity to exercise a right to vote.

Under the deposit agreement, if holders of our ADSs do not give voting instructions to the depositary as to how to vote the underlying shares represented by their ADSs, the depositary will give a discretionary proxy to a person designated by us to vote the shares represented by their ADSs at shareholders' meetings unless:

- we have failed to timely provide the depositary with notice of meeting and related voting materials;
- we have instructed the depositary that we do not wish a discretionary proxy to be given;
- we have informed the depositary that there is substantial opposition as to a matter to be voted on at the meeting;
- a matter to be voted on at the meeting would have a material adverse impact on shareholders; or

• the voting at the meeting is to be made by show of hands.

The effect of this discretionary proxy is that if holders of our ADSs fail to give voting instructions to the depositary as to how to vote the underlying shares represented by their ADSs at any particular shareholders' meeting, they cannot prevent such shares represented by their ADSs from being voted at that meeting, except under the circumstances described above. This may make it more difficult for shareholders to influence the management of our company. Holders of our ordinary shares are not subject to this discretionary proxy.

## Holders of our ADSs may not be able to participate in any future rights offerings, which may cause dilution to their holdings and holders of our ADSs may not receive cash dividends if it is impractical to make them available to ADS holders.

We may from time to time distribute rights to our shareholders and other parties, including rights to acquire our securities. For instance, in connection with the settlement of the Camsing Incident, we voluntarily made an ex gratia settlement offer to affected clients. An affected client accepting the offer shall receive restricted share units, which upon vesting will become ordinary shares of our company. The maximum number of ordinary shares to be issued by our company to these settled clients would account for approximately 9.3% of the total issued shares of our company as of December 31, 2022. Such settlement plan will, and any future settlement plan may dilute the holdings of ADS holders in our company.

However, we cannot make rights available to ADS holders in the United States unless we register both the rights and the securities to which the rights relate under the U.S. Securities Act or an exemption from the registration requirements is available. Under the deposit agreement, the depositary will not make rights available to ADS holders unless both the rights and the underlying securities to be distributed to ADS holders are either registered under the U.S. Securities Act or exempt from registration under the U.S. Securities Act. We are under no obligation to file a registration statement with respect to any such rights or securities or to endeavor to cause such a registration statement to be declared effective and we may not be able to establish a necessary exemption from registration under the U.S. Securities Act. Accordingly, ADS holders may be unable to participate in our rights offerings and may experience dilution in their holdings.

The depositary of our ADSs has agreed to pay to holders of our ADSs the cash dividends or other distributions it or the custodian receives on our ordinary shares or other deposited securities after deducting its fees and expenses. Holders of our ADSs will receive these distributions in proportion to the number of ordinary shares their ADSs represent. However, the depositary may, at its discretion, decide that it is inequitable or impractical to make a distribution available to any holders of ADSs. For example, the depositary may determine that it is not practicable to distribute certain property through the mail, or that the value of certain distributions may be less than the cost of mailing them. In these cases, the depositary may decide not to distribute such property to holders of our ADSs.

### Holders of our ADSs may be subject to limitations on transfer of their ADSs.

Our ADSs are transferable on the books of the depositary. However, the depositary may close its transfer books at any time or from time to time when it deems expedient in connection with the performance of its duties. In addition, the depositary may refuse to deliver, transfer or register transfers of ADSs generally when our books or the books of the depositary are closed, or at any time if we or the depositary deems it advisable to do so because of any requirement of law or of any government or governmental body, or under any provision of the deposit agreement, or for any other reason.

#### We incur increased costs as a result of being a public company.

As a public company listed in the United States and Hong Kong, we incur significant legal, accounting and other expenses that we did not incur as a private company. The Sarbanes-Oxley Act of 2002, rules subsequently implemented by the SEC and the NYSE and the Hong Kong Listing Rules, impose various requirements on the corporate governance practices of public companies. We expect these rules and regulations to increase our legal and financial compliance costs and to make some corporate activities more time-consuming and costlier. As we are no longer an "emerging growth company," we expect to incur significant expenses and devote substantial management effort toward ensuring compliance with the requirements of Section 404 of the Sarbanes-Oxley Act of 2002 and the other rules and regulations of the SEC. For example, as a result of becoming a public company, we need to increase the number of independent directors and adopt policies regarding internal controls and disclosure controls and procedures. Operating as a public company will make it more difficult and more expensive for us to obtain director and officer liability insurance, and we may be required to accept reduced policy limits and coverage or incur substantially higher costs to obtain the same or similar coverage. In addition, we incur additional costs associated with our public company reporting requirements in the United States and Hong Kong. It may also be more difficult for us to find qualified persons to serve on our board of directors or as executive officers.

We may be involved in class action lawsuits in the United States and Hong Kong in the future. Companies that have experienced volatility in the volume and market prices of their shares have been subject to an increased incidence of securities class action litigation. We may be the target of this type of litigation in the future. Securities litigation against us could result in substantial costs and divert our management's attention from other business concerns, and, if adversely determined, could have a material adverse effect on our business, financial condition and results of operations.

### Holders of our ordinary shares and/or ADSs may have difficulty effecting service of process and enforcing judgments obtained against us, our directors and our management, and the ability of U.S. or Hong Kong authorities to bring and enforce actions in the PRC may also be limited.

We are an exempted company incorporated under the laws of the Cayman Islands. We conduct a substantial portion of our operations in the PRC and substantially all of our assets are located outside the United States and Hong Kong. In addition, a majority of our directors and officers are nationals or residents of jurisdictions other than the United States and Hong Kong and a substantial portion of their assets are located outside the United States and Hong Kong and a substantial portion of their assets are located outside the United States and Hong Kong. As a result, it may be difficult or impossible for our shareholders to effect service of process or bring an action against us or against them in the United States or in Hong Kong in the event that our shareholders believe that their rights have been infringed under the securities laws of the United States, Hong Kong or otherwise. Even if our shareholders are successful in bringing an action of this kind, the laws of the Cayman Islands, the PRC or other relevant jurisdiction may render our shareholders unable to enforce a judgment against our assets or the assets of our directors and officers. In addition, the U.S. or Hong Kong authorities may also have difficulties in bringing and enforcing actions against us or our directors or officers in the Cayman Islands or the PRC.

We have been advised by Maples and Calder (Hong Kong) LLP, our counsel as to Cayman Islands law, that in those circumstances, although there is no statutory enforcement in the Cayman Islands of judgments obtained in the United States or Hong Kong, the courts of the Cayman Islands will recognize and enforce a foreign money judgment of a foreign court of competent jurisdiction without retrial on the merits based on the principle that a judgment of a competent foreign court imposes upon the judgment debtor an obligation to pay the liquidated sum for which judgment has been given, provided certain conditions are met. For a foreign money judgment to be enforced in the Cayman Islands, such judgment must be final and conclusive and for a liquidated sum, and must not be (i) in respect of taxes or a fine or penalty, (ii) inconsistent with a Cayman Islands judgment in respect of the same matter, (iii) impeachable on the grounds of fraud or (iv) obtained in a manner, nor be of a kind the enforcement of which is, contrary to natural justice or the public policy of the Cayman Islands (awards of punitive or multiple damages may well be held to be contrary to public policy). A Cayman Islands court may stay enforcement proceedings if concurrent proceedings are being brought elsewhere.

Our corporate affairs are governed by our memorandum and articles of association, as amended and restated from time to time, and by the Companies Act and the common law of the Cayman Islands. The rights of shareholders to take legal action against us and our directors, actions by minority shareholders and the fiduciary duties of our directors are to a large extent governed by the common law of the Cayman Islands. The common law of the Cayman Islands is derived in part from comparatively limited judicial precedent in the Cayman Islands as well as from English common law, which provides persuasive, but not binding, authority on a court in the Cayman Islands. The rights of our shareholders and the fiduciary duties of our directors under Cayman Islands law are not as clearly established as they would be under statutes or judicial precedents in the United States or Hong Kong. In particular, the Cayman Islands has a less developed body of securities laws than the United States or Hong Kong and provides significantly less protection to investors. In addition, Cayman Islands companies may not have standing to initiate a shareholder derivative action in U.S. federal courts or Hong Kong courts.

We have been advised by Zhong Lun Law Firm that the recognition and enforcement of foreign judgments are provided for under PRC Civil Procedures Law. PRC courts may recognize and enforce foreign judgments in accordance with the requirements of PRC Civil Procedures Law based either on treaties between China and the country where the judgment is made or on reciprocity between jurisdictions. China does not have any treaties or other form of reciprocity with the United States or the Cayman Islands that provide for the reciprocal recognition and enforcement of foreign civil judgments. In addition, some of our directors and senior executive officers reside within China for a significant portion of the time and are PRC nationals. According to the PRC Civil Procedures Law, courts in the PRC will not enforce a foreign judgment against us or our directors and officers if they decide that the judgment violates the basic principles of PRC law or national sovereignty, security or public interest. As a result, it may be difficult or impossible for our shareholders to effect service of process upon us or these persons inside China, and it is uncertain whether and on what basis a PRC court would enforce a judgment rendered by a court in the United States or in the Cayman Islands. Furthermore, shareholder claims that are common in the United States, including securities law class actions and fraud claims, may be difficult to pursue as a matter of law or practicality in the PRC. Under the PRC Civil Procedures Law, foreign shareholders may originate actions based on PRC law against a company in the PRC for disputes if they can establish sufficient nexus to the PRC for a PRC court to have jurisdiction, and meet other procedural requirements, including, among others, that the plaintiff must have a direct interest in the case, and that there must be a concrete claim, a factual basis and a cause for the suit. It will be, however, difficult for U.S. and other shareholders to originate actions against us in the PRC in accordance with PRC laws because we are incorporated under the laws of the Cayman Islands and it will be difficult for U.S. and other shareholders, only by virtue of holding our ADSs, to establish a connection to the PRC for a PRC court to have jurisdiction as required under the PRC Civil Procedures Law.

As a result, our public shareholders and holders of our ADSs may have more difficulty in protecting their interests through actions against us, our management, our directors or our major shareholders and limited remedies than shareholders of a corporation incorporated in a jurisdiction in the United States or Hong Kong would have.

### It may be difficult for overseas regulators to conduct investigations or collect evidence within China.

Shareholder claims or regulatory investigation that are common in the United States generally are difficult to pursue as a matter of law or practicality in China. For example, in China, there are certain obstacles to providing information needed for regulatory investigations or litigation initiated outside China. Although the authorities in China may establish a regulatory cooperation mechanism with the securities regulatory authorities of another country or region to implement cross-border supervision and administration, such cooperation with the securities regulatory authorities in the Unities States may not be efficient in the absence of mutual and practical cooperation mechanisms. Furthermore, according to Article 177 of the PRC Securities Law, or Article 177, which became effective in March 2020, no overseas securities regulator is allowed to directly conduct investigation or evidence collection activities within the territory of the PRC. While detailed interpretations of or implementation rules under Article 177 have yet to be promulgated, the inability for an overseas securities regulator to directly conduct investigation or evidence collection activities within China may further increase difficulties you may face in protecting your interests.

## The different characteristics of the capital markets in Hong Kong and the U.S. may negatively affect the trading prices of our ordinary shares and/or ADSs.

Currently we are subject to both the United States and Hong Kong listing and regulatory requirements concurrently. The Hong Kong Stock Exchange and the NYSE have different trading hours, trading characteristics (including trading volume and liquidity), trading and listing rules, and investor bases (including different levels of retail and institutional participation). As a result of these differences, the trading prices of our ordinary shares and our ADSs may not be the same, even allowing for currency differences. Fluctuations in the price of our ADSs due to circumstances peculiar to the U.S. capital markets could materially and adversely affect the price of our ordinary shares, or vice versa. Certain events having significant negative impact specifically on the U.S. capital markets may result in a decline in the trading price of our ordinary shares notwithstanding that such event may not impact the trading prices of securities listed in Hong Kong generally or to the same extent, or vice versa. Because of the different characteristics of the U.S. and Hong Kong capital markets, the historical market prices of our ADSs may not be indicative of the trading performance of our ordinary shares.

### Exchange between our ordinary shares and our ADSs may adversely affect the liquidity and/or trading price of each other.

Our ordinary shares are currently traded on the Hong Kong Stock Exchange, and our ADSs are currently traded on the NYSE. Subject to U.S. securities law and the terms of the Deposit Agreement, holders of our ordinary shares may deposit ordinary shares with the depositary in exchange for the issuance of our ADSs. Any holder of ADSs may also withdraw the underlying ordinary shares represented by the ADSs pursuant to the terms of the Deposit Agreement for trading on the Hong Kong Stock Exchang. In the event that a substantial number of ordinary shares are deposited with the depositary in exchange for ADSs or vice versa, the liquidity and trading price of our ordinary shares on the Hong Kong Stock Exchang and our ADSs on the NYSE may be adversely affected.

## The time required for the exchange between ordinary shares and ADSs might be longer than expected and investors might not be able to settle or effect any sale of their securities during this period, and the exchange of ordinary shares into ADSs involves costs.

There is no direct trading or settlement between the NYSE and the Hong Kong Stock Exchange on which our ADSs and the ordinary shares are respectively traded. In addition, the time differences between Hong Kong and New York and unforeseen market circumstances or other factors may delay the deposit of ordinary shares in exchange of ADSs or the withdrawal of ordinary shares underlying the ADSs. Investors will be prevented from settling or effecting the sale of their securities during such periods of delay. In addition, there is no assurance that any exchange of ordinary shares into ADSs (and vice versa) will be completed in accordance with the timelines investors may anticipate.

Furthermore, the depositary for the ADSs is entitled to charge holders fees for various services, including for the issuance of ADSs upon deposit of ordinary shares, cancelation of ADSs, distributions of cash dividends or other cash distributions, distributions of ADSs pursuant to share dividends or other free share distributions, distributions of securities other than ADSs and annual service fees. As a result, shareholders who exchange ordinary shares into ADSs, and vice versa, may not achieve the level of economic return the shareholders may anticipate.

### If a United States person is treated as owning at least 10% of our ADSs or ordinary shares, such person may be subject to adverse United States federal income tax consequences.

If a United States person is treated as owning (directly, indirectly or constructively) at least 10% of the value or voting power of our ADSs or ordinary shares, such person may be treated as a "United States shareholder" with respect to each "controlled foreign corporation," or CFC, in our group. Because our group includes one or more United States subsidiaries that are classified as corporations for United States federal income tax purposes, in certain circumstances we could be treated as a CFC and certain of our non-United States subsidiary corporations could be treated as CFCs (regardless of whether or not we are treated as a CFC).



A United States shareholder of a CFC may be required to annually report and include in its United States taxable income its pro rata share of "Subpart F income," "global intangible low-taxed income" and investments in United States property by CFCs, whether or not we make any distributions. An individual who is a United States shareholder with respect to a CFC generally would not be allowed certain tax deductions or foreign tax credits that would be allowed to a corporation that is a United States shareholder. A failure to comply with these reporting obligations may subject a United States shareholder to significant monetary penalties and may prevent starting of the statute of limitations with respect to such shareholder's United States federal income tax return for the year for which reporting was due. We cannot provide any assurance that we will monitor whether we are or any of our non-United States subsidiaries is treated as a CFC or whether any investor is treated as a United States shareholder with respect to us or any of our CFC subsidiaries, or that we will furnish to any United States shareholders information that may be necessary to comply with the aforementioned reporting and tax paying obligations. A United States investor should consult its tax advisor regarding the potential application of these rules in its particular circumstances.

## There can be no assurance that we will not be a passive foreign investment company for U.S. federal income tax purposes, which could result in adverse U.S. federal income tax consequences to U.S. Holders of our ADSs or ordinary shares.

We will be a passive foreign investment company, or PFIC, for U.S. federal income tax purposes for any taxable year if, applying the applicable look-through rules, either: (1) at least 75% of our gross income for such year is passive income or (2) at least 50% of the value of our assets (generally determined based on an average of the quarterly values of the assets) during such year is attributable to assets that produce passive income or are held for the production of passive income.

Based on the market price of our ADSs, the value of our assets and the nature and composition of our income and assets, we believe that we were a PFIC for our taxable year ended December 31, 2022. We believe we were also a PFIC for our taxable year ended December 31, 2020, but we do not believe we were a PFIC for our taxable year ended December 31, 2021.

PFIC status for a taxable year is based on an annual determination that cannot be made until the close of such taxable year and involves extensive factual investigation, including ascertaining the fair market value of all of our assets on a quarterly basis and the character of each item of income that we earn during the relevant taxable year, and is subject to uncertainty in several respects (including with respect to our treatment of the Consolidated Affiliated Entities as being owned by us for United States federal income tax purposes). The determination of whether we will be a PFIC for any taxable year may also depend in part upon the value of our goodwill and other unbooked intangibles not reflected on our balance sheet (which may depend upon the market price of our ADSs or ordinary shares from time to time, which may fluctuate significantly) and also may be affected by how, and how quickly, we spend our liquid assets and the cash we generate from our operations and raise in any offering. Accordingly, there can be no assurance that we will not be a PFIC for our current or any future taxable year. The U.S. Internal Revenue Service, or the IRS, does not issue rulings with respect to PFIC status, and we cannot assure you that the IRS, or a court, will agree with any determination we make.

Because we believe that we were a PFIC for our taxable year ended December 31, 2022, a U.S. Holder (as defined in "Item 10. Additional Information—E. Taxation—U.S. Federal Income Tax Considerations") could be subject to certain adverse U.S. federal income tax consequences and related reporting requirements. See "Item 10. Additional Information—E. Taxation—U.S. Federal Income Tax Considerations—Passive Foreign Investment Company."

### The Common Reporting Standard could subject us to certain new information reporting and withholding requirements.

The Organization for Economic Cooperation and Development has developed a Common Reporting Standard (the "CRS") and model competent authority agreement to enable the multilateral and automatic exchange of financial account information, which were adopted by many jurisdictions. Effective on January 1, 2017, CRS and its implementing legislations in mainland China and Hong Kong require financial institutions to identify and report the tax residency and account details of non-resident customers to the relevant authorities in jurisdictions adhering to CRS. On September 6, 2018, the arrangements for the multilateral and automatic exchange of financial account information between mainland China and Hong Kong officially came into effect. Hong Kong and mainland China conducted the first automatic exchange of financial account information in September 2018, and many jurisdictions (including Hong Kong) have promised to implement the multilateral and automatic exchange of financial account information. While CRS was modeled on the U.S. Foreign Account Tax Compliance Act (the "FATCA"), the scope, coverage and volume under CRS are significantly greater than that under FATCA, which requires non-U.S. institutions to report to the IRS if U.S. tax payers have an account with the non-U.S. financial institution and have met the standard of the overseas financial assets. As the reporting requirement under CRS is burdensome, we cannot assure you that we will not be adversely affected by the information reporting and withholding requirements imposed by CRS and its implementing legislations in mainland China, Hong Kong and other jurisdictions subject to CRS in which we conduct or may conduct business in the future.

## We could be adversely affected by violations of the U.S. Foreign Corrupt Practices Act and anti-corruption laws in other applicable jurisdictions.

As an NYSE listed company with operations in various countries, we are subject to the U.S. Foreign Corrupt Practices Act of 1977 (the "FCPA") and other anti-corruption laws and regulations in applicable jurisdictions. The FCPA generally prohibits companies and their intermediaries from making improper payments to government officials for the purpose of obtaining or retaining business. Companies subject to the FCPA may be held liable for actions taken by partners or representatives. We may be subject to these and similar anti-corruption laws in other applicable jurisdictions. Failure to comply with legal requirements could expose us to civil and/or criminal penalties, including fines, prosecution and significant reputational damage, all of which could materially and adversely affect our business, results of operations, including our relationships with our clients, and our financial results. Compliance with the FCPA and other applicable anti-corruption laws and related regulations and policies imposes potentially significant costs and operational burdens on us. Moreover, the compliance and monitoring mechanisms that we have in place, including our Code of Ethics and our anti-bribery and anti-corruption legislation.

## We are a foreign private issuer within the meaning of the rules under the U.S. Exchange Act, and as such we are exempt from certain provisions applicable to United States domestic public companies.

Because we are a foreign private issuer under the U.S. Exchange Act, we are exempt from certain provisions of the securities rules and regulations in the United States that are applicable to U.S. domestic issuers, including:

- the rules under the U.S. Exchange Act requiring the filing of quarterly reports on Form 10-Q or current reports on Form 8-K with the SEC;
- the sections of the U.S. Exchange Act regulating the solicitation of proxies, consents, or authorizations in respect of a security registered under the U.S. Exchange Act;
- the sections of the U.S. Exchange Act requiring insiders to file public reports of their stock ownership and trading activities and liability for insiders who profit from trades made in a short period of time; and
- the selective disclosure rules by issuers of material nonpublic information under Regulation FD.

We are required to file an annual report on Form 20-F within four months of the end of each fiscal year. In addition, we intend to publish our results on a quarterly basis through press releases, distributed pursuant to the rules and regulations of the NYSE. Press releases relating to financial results and material events will also be furnished to the SEC on Form 6-K. However, the information we are required to file with or furnish to the SEC will be less extensive and less timely compared to that required to be filed with the SEC by U.S. domestic issuers. As a result, holders of our ADSs may not be afforded the same protections or information, which would be made available to ADS holders, were they investing in a U.S. domestic issuer.

## As a company incorporated in the Cayman Islands, we are permitted to adopt certain home country practices in relation to corporate governance matters that differ significantly from NYSE corporate governance listing standards; these practices may afford less protection to shareholders than they would enjoy if we complied fully with NYSE corporate governance listing standards.

As a Cayman Islands company listed on the NYSE, we are subject to NYSE corporate governance listing standards. However, the NYSE rules permit a foreign private issuer like us to follow the corporate governance practices of its home country. Certain corporate governance practices in the Cayman Islands, which is our home country, may differ significantly from the NYSE corporate governance listing standards. Shareholders of Cayman Islands exempted companies like us have no general rights under Cayman Islands law to inspect corporate records or to obtain copies of lists of shareholders of these companies. Our directors have discretion under our memorandum and articles of association to determine whether or not, and under what conditions, our corporate records may be inspected by our shareholders, but are not obliged to make them available to our shareholders. This may make it more difficult for you to obtain the information needed to establish any facts necessary for a shareholder motion or to solicit proxies from other shareholders in connection with a proxy contest. Currently, we elect to rely on home country practices to be exempted from the corporate governance requirements to have a corporate governance and nominating committee composed entirely of independent directors. Our shareholders may be afforded less protection than they otherwise would under rules and regulations applicable to U.S. domestic issuers.

#### There is uncertainty as to whether Hong Kong stamp duty will apply to the trading or conversion of our ADSs.

In connection with our public offering of ordinary shares in Hong Kong in July 2022, or the Hong Kong IPO, we established a branch register of members in Hong Kong, or the Hong Kong share register. Our ordinary shares that are traded on the Hong Kong Stock Exchange, including those issued in the Hong Kong IPO and those that may be converted from ADSs, are registered on the Hong Kong share register, and the trading of these ordinary shares on the Hong Kong Stock Exchange are subject to the Hong Kong stamp duty. To facilitate ADS-ordinary share conversion and trading between the NYSE and the Hong Kong Stock Exchange, we have moved a portion of our issued ordinary shares from our Cayman Islands share register to our Hong Kong share register.

Under the Hong Kong Stamp Duty Ordinance, any person who effects any sale or purchase of Hong Kong stock, defined as stock the transfer of which is required to be registered in Hong Kong, is required to pay Hong Kong stamp duty. The stamp duty is currently set at a total rate of 0.26% of the greater of the consideration for, or the value of, shares transferred, with 0.13% payable by each of the buyer and the seller.

To the best of our knowledge, Hong Kong stamp duty has not been levied in practice on the trading or conversion of ADSs of companies that are listed in both the United States and Hong Kong and that have maintained all or a portion of their ordinary shares, including ordinary shares underlying ADSs, in their Hong Kong share registers. However, it is unclear whether, as a matter of Hong Kong law, the trading or conversion of ADSs of these dual-listed companies constitutes a sale or purchase of the underlying Hong Kong-registered ordinary shares that is subject to Hong Kong stamp duty. We advise investors to consult their own tax advisors on this matter. If Hong Kong stamp duty is determined by the competent authority to apply to the trading or conversion of our ADSs, the trading price and the value of your investment in our ADSs and/or ordinary shares may be affected.

### Item 4. Information on the Company

### A. <u>History and Development of the Company</u>

Founded in August 2005, we are a leading wealth management service provider in the PRC offering comprehensive one-stop advisory services on global investment and asset allocation primarily for HNW investors.

We are an exempted company incorporated with limited liability under the laws of the Cayman Islands with subsidiaries and affiliated entities primarily in China. In August 2005, our founders started our business when Noah Investment was incorporated. We exercise effective control over Noah Investment and its subsidiaries through Contractual Arrangements. In 2007, Sequoia Capital China, a well-known venture capital firm based in China, invested in our business. In November 2010, we were listed on the New York Stock Exchange as the first independent wealth management company from China. In July 2022, we were listed on the Hong Kong Stock Echange as the first independent wealth management company listed on both NYSE and Hong Kong Stock Exchange from China.

We commenced our asset management business in 2010 when Gopher Asset Management Co., Ltd. and its subsidiaries (collectively, "Gopher Asset Management" or "Gopher") were established. The business scope of Gopher covers private equity and venture capital investment, real estate investment, public securities investment, and multi-strategy investment. In 2012, Noah Upright (formerly known as Noah Upright (Shanghai) Fund Investment Consulting Co. Ltd.), a wholly owned subsidiary of Noah, obtained the "No. 001" fund distribution license issued by the China Securities Regulatory Commission (the "CSRC") in China.

We officially launched our overseas business expansion in early 2012. We first established Noah HK and obtained Type 1 (Dealing in Securities), Type 4 (Advising on Securities), and Type 9 (Asset Management) licenses from the Hong Kong Securities and Futures Commission, Hong Kong SFC or the SFC, as well as an insurance broker license in Hong Kong (China). Subsequently, we further expanded our overseas presence by launching offices in Taiwan (China), Silicon Valley, New York and Singapore. We have obtained and maintained family trust licenses in Hong Kong and Jersey Island, investment advisor license and insurance brokerage license in the United States, as well as capital market services license, family trust license and exempt financial advisor license in Singapore.

In July 2022, our ordinary shares commenced trading on the Main Board of the Hong Kong Stock Exchange under the stock code "6686". We raised from our global offering in connection with the listing in Hong Kong approximately HK\$315.6 million (US\$40.2 million) in net proceeds after deducting underwriters' commissions and offering expenses. Upon our listing on the Hong Kong Stock Exchange, all the Class B ordinary shares were converted into Class A ordinary shares on a one-for-one basis. Subsequently, no Class B ordinary shares will be issued or outstanding and we will cease to have a dual-class voting structure. On December 23, 2022, we adopted the sixth amended and restated memorandum and articles of association to reflect the removal of the dual-class voting structure, among other things.

Our principal executive offices are located at Building 2, Changyang Valley, 1687 Changyang Road, Shanghai, China. In May 2021, we purchased office premises with a gross floor area of approximately 72,000 square meters at 218, Shaohong Road, 1226 and 1256, South Shenbin Road, Minhang District, Shanghai, which will be used as our new headquarters. Our telephone number is (86) 21 8035-9221. Our registered office in the Cayman Islands is located at the offices of Maples Corporate Services Limited, PO Box 309, Ugland House, Grand Cayman, KY1-1104, Cayman Islands.

### B. Business Overview

We are a leading wealth management service provider in China offering comprehensive one-stop advisory services on global investment and asset allocation primarily for HNW investors. Substantially all our RMB-denominated investment products are managed and distributed in China, and most of our foreign currency denominated products are managed and distributed through our Hong Kong subsidiary, Noah HK, which serves as our offshore booking center.

With over 18 years of operating experience, we continue to distribute and manage investment products and provide comprehensive financial services to our HNW clients globally, while at the same time constantly optimizing and improving our risk and asset management procedures to strengthen our core competitiveness.

### **Our Business Model**

We provide comprehensive financial services through our subsidiaries and Consolidated Affiliated Entities, comprising our wealth management business, asset management business and other businesses, to our clients. In 2022, our wealth management business, asset management businesses contributed to 71.0%, 26.9% and 2.1% of our total net revenues, respectively.

- *Wealth management business.* Through the licensed distribution channels operated by our subsidiaries, we offer various investment products, including primarily domestic and overseas mutual fund products, private secondary products and other products, on behalf of our third-party product partners and Gopher, our asset management arm. We also provide customized value-added financial services to our clients, including investor education and trust services.
- Asset management business. Through Gopher, our asset management arm, we manage our clients' investments in private equity, real estate, public securities, multi-strategy and other investment products. We conduct our domestic asset management business through the Consolidated Affiliated Entities, and overseas asset management business through our subsidiaries Noah HK and Gopher GP.
- Other businesses. This segment mainly includes lending services whereby we make secured loans to creditworthy clients
  through our subsidiaries. Since the third quarter of 2019, we have decreased lending and other businesses as we strategically
  shifted focus to our core wealth management and asset management businesses.

Historically, we also offered private equity products through our wealth management business. Following the enactment of the Supervision Measures on Distribution Institutions of Publicly-Raised Securities Investment Fund, or the Supervision Measures in October 2020, which provides that independent fund distribution institutions shall specialize in the distribution of funds that invest in public securities, our wealth management business ceased offering private equity products, and now primarily focuses on distributing mutual fund products and private secondary products. We now provide domestic private equity products only through our asset management arm, Gopher, which forms funds and raises capital directly from our clients.

We operate our business to cater to the needs of our clients by leveraging (i) our unique ecosystem with leading product partners, including fund managers and top PE/VC general partners, (ii) a diversified product mix that contributes to a favorable revenue structure with competitive profit margins and delivers successful investment results, and (iii) significant synergies and high operating efficiency. We are a pioneer in China's HNW wealth management services industry with various market-first achievements, and are the first wealth manager to have built an ecosystem with leading private secondary funds and PE/VC firms in China. Leveraging our early-mover advantage, deep understanding of the industry, strong execution capabilities and rigorous risk management, we have developed a comprehensive set of product offerings in collaboration with our product partners.

Set forth below is a diagram illustrating our unique ecosystem:



<sup>&</sup>lt;sup>1</sup> Following the enactment of the Supervision Measures in October 2020, we ceased offering domestic private equity products through our wealth management business, and we now provide domestic private equity products only through our asset management arm, Gopher, which forms funds and raises capital directly from our clients.

<sup>2</sup> Others include insurance products, multi-strategies products and others.

### **Our Clients**

We primarily serve Chinese HNW clients who reside in mainland China or overseas with total investable assets exceeding RMB6.0 million. In addition to individual clients, we also strategically provide services to certain institutional clients, including entities affiliated with such individuals, such as their family offices, as well as other institutional investors. In 2021, we started to provide mutual funds and related wealth management services to satisfy our corporate and institutional clients' money market and liquidity management demands through our mutual fund SaaS platform, "Smile Treasury", operated by our PRC subsidiary Noah Upright. We have attracted a loyal and high quality client base, with approximately 35,877 active clients (including mutual fund-only clients) as of December 31, 2022.

The table below sets forth certain information regarding our clients as of or for the periods indicated.

	Year l	Year Ended December 31,			
	2020	2021	2022		
Number of active clients (excluding mutual fund-only clients)	12,161	12,831	6,520		
Number of active clients (including mutual fund-only clients)	34,213	42,764	35,877		

r	2
	7
~	-

In order to provide targeted and personalized services to our clients, we classify our clients into five categories based on their AUA with us, namely ivory, gold, platinum, diamond, and black card clients, with the black card clients being the highest level. The number of our black card clients and diamond card clients reached 2,104 and 7,585 as of December 31, 2022, with an AUA per client of RMB66.6 million (US\$9.7 million) and RMB13.0 million (US\$1.9 million), respectively. The table below sets forth the number of our core clients as of the periods indicated.

	As	As of December 31,			
	2020(3)	2021(3)	2022		
Number of black card clients <sup>(1)</sup>	1,250	1,722	2,104		
Number of diamond card clients <sup>(2)</sup>	5,685	6,475	7,585		

(1) Black card clients refer to clients with an AUA of over RMB50 million (approximately US\$7 million).

- (2) Diamond card clients refer to clients with an AUA of over RMB10 million (approximately US\$1.5 million) but less than RMB50 million (approximately US\$7 million).
- (3) Starting from the second quarter of 2021, in order to more accurately identify our core client group, we have made certain adjustments to our client membership AUA calculation mechanism to align with the AUA basis for charging recurring service fees. Specifically, private equity products are calculated based on subscription amount while public securities products are calculated based on NAV under the new mechanism. We have also retrospectively adjusted the calculation for the prior periods to conform to the current mechanism.

### **Client Onboard Process and Key Contractual Terms**

We have implemented comprehensive know-your-client ("KYC") and anti-money laundering ("AML") procedures and policies in compliance with applicable laws and regulations in the PRC and other jurisdictions where we operate, as well as our internal control policies. When a client opens an account with us, we require the client to complete our KYC and AML review process. In terms of our KYC process, we collect documentations including, among others, proof of client's identity and source of funds for investments and verify such information against reliable supporting documents and official database, as well as conduct risk tolerance assessment to better understand clients' risk appetite. We also perform due diligence procedures on clients that specifically focus on and attest to their qualification to invest in accordance with relevant laws and regulations in different jurisdictions. For example, for clients who intend to purchase private fund products in the PRC, we require them to provide proof that their financial conditions and risk tolerance have met the thresholds of qualified investors under relevant PRC regulations, and conduct ongoing due diligence on such clients to verify their qualification. In addition, our relationship managers follow up with our clients on a regular basis to maintain up-to-date client risk profile and investment preferences. In terms of our AML process, we have established rigorous AML internal control policies, including a realname policy in the process of business operations and a record keeping policy on client information covering their identification, transaction records as well as source of funds. We have an AML information reporting system aimed at detecting, reporting on and preventing money laundering activities. We also provide trainings to our employees to enhance their AML awareness. Moreover, we enter into a set of standard client service agreements with our clients at account opening. Such client service agreements set forth rights and obligations of our clients when using service provided by us and authorizes us to collect and use certain personal information of our clients. Clients will also receive an investor right notification form setting forth their interest and risks in purchasing a specific product.

### **Our Key Products and Services**

### **Our Wealth Management Business**

We provide diversified investment products, customized asset allocation and value-added services to our clients inside and outside of China for our wealth management business through our subsidiaries. Our dedicated relationship managers work with clients to build an asset allocation objective and a dynamic investment portfolio for each of them with the diversified investment products we offer, aiming to meet our clients' wealth management needs, minimizing their risks while generating attractive returns. Our clients benefit from our comprehensive services, expertise and capacities, including, among others, investor education services and trust services. In 2020, 2021 and 2022, net revenues contributed by our wealth management business were RMB2,366.3 million, RMB3,194.9 million and RMB2,200.0 million (US\$319.0 million), representing 71.6%, 74.2% and 71.0% of our total net revenues, respectively.

### Revenue Model

For our wealth management business, we generate revenue primarily from the offering of investment products and services to our clients through our subsidiaries in four ways: (i) one-time commissions paid by funds managed by our product partners, (ii) recurring service fees paid by our product partners or funds managed by them over the duration of the investment product, (iii) sharing of a portion of the performance-based income earned by product partners who manage the products, and (iv) revenue from comprehensive services we provide, especially the revenue from our investor education business. We also earn one-time commissions from insurance companies by referring clients to purchase insurance products from them, and recognize revenue when the underlying insurance contracts become effective. We do not bear any loss from our clients' investments nor do we provide guarantees of return with respect to the products we distribute, in accordance with the investment agreements with our clients.

Set forth below is a diagram illustrating the business and revenue model of our wealth management business:



#### Investment Product Offerings

We have a proven track record of consistently pioneering a broad array of innovative and high-quality investment products and service offerings which provide comprehensive and tailored investment opportunities to meet the specific wealth management requirements of our clients. During the three years ended December 31, 2020, 2021 and 2022, the domestic and overseas investment products provided by our product partners and Gopher primarily consist of:

- mutual fund products, which are publicly-raised, public securities investment funds;
- private secondary products, which are privately-raised investment funds with underlying assets consisting of publicly listed securities and bonds in the secondary market;

- private equity products, including investments in (i) various PE/VC funds sponsored by third party domestic and
  international asset management firms, (ii) real estate equity funds, and (iii) PE/VC funds managed by Gopher, including
  FoFs, feeder funds, S funds and direct and co-investment funds. Following the enactment of the Supervision Measures in
  October 2020, we ceased offering domestic private equity products through our wealth management business, and we now
  provide domestic private equity products only through our asset management arm, Gopher, which forms funds and raises
  capital directly from our clients;
- other products we distribute or provide or manage but cannot be classified into any of the above product categories, such as insurance and multi-strategy products.

The table below sets out the aggregate transaction value of the different types of investment products that we distributed during the periods indicated:

	Year Ended December 31,						
	2020		202	2021		2022	
	RMB	%	RMB	%	RMB	US\$	%
	(in millions, except for percentages)						
Product type							
Mutual fund products	37,981	40.1	37,169	5,833	44,726	6,485	63.6
Private secondary products	35,162	37.1	37,776	5,928	11,516	1,670	16.4
Private equity products	17,876 (1)	18.9	18,069 (1)	2,835	11,037 (1)	1,600	15.7
Other products	3,717	3.9	4,189	657	3,001	435	4.3
All products	94,736	100.0	97,203	15,253	70,280	10,190	100.0

(1) Following the enactment of Supervision Measures in October 2020, we ceased offering domestic private equity products through our wealth management business, and we now provide private domestic equity products only through our asset management arm, Gopher, which forms funds and raises capital directly from our clients. In particular, in 2020, a total of RMB5.2 billion private equity products were offered by Gopher. The figures are included in the table for illustration and comparison purposes only.

### **Overseas Wealth Management**

In addition to our well-established domestic and RMB-denominated product offerings, we also offer a variety of overseas products denominated in a variety of currencies to our clients. The diversification of our investment product offerings distinguishes us from many of our competitors in China, who typically only have domestic and RMB-denominated product offerings. In 2022, revenue from our overseas products accounted for 26.5% of our total revenues.

### Comprehensive Services

In addition to the investment products we provide to our clients, we develop and provide customized value-added financial and related services to our clients to better serve their needs.

• **Investor Education**: We primarily provide our investor education services under the brand name "Enoch Education", organizing various types of online and offline training programs to our individual clients and their families. These programs include wealth planning, market insights and entrepreneurship camps. We charge attendees fees for these events primarily based on the duration (which typically last up to one year) and location of each program.

Since the launch of our investor education services, we have organized more than 400 training sessions, which have attracted more than 20,000 investors. We believe that Enoch Education is an important tool for building our business as it raises the financial sophistication of our clients, enables us to deepen our relationships with them, and broadens the clients' investment knowledge, all of which are believed to further enhance their loyalty and willingness to invest with us, especially for long-duration products.

• **Trust Services**: We currently offer international trust services in Hong Kong, Jersey Island and Singapore through Ark Trust (Hong Kong) Limited ("Ark Trust"), Ark Trust (Jersey) Limited and Ark Trust (Singapore) Ltd., respectively. Ark Trust was founded in 2014 and is one of the first family trust service companies registered outside of mainland China among the independent wealth management companies in China. Ark Trust provides a full range of services to our clients, including family trust and fiduciary services, employee stock ownership plans, charitable trust services and wealth planning services.

#### **Our Asset Management Business**

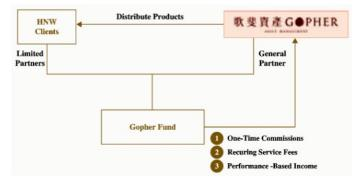
To further address the asset allocation needs of our clients, we started our asset management business in 2010 under the brand name Gopher. We manage investments with underlying assets in mainland China through the Consolidated Affiliated Entities and outside of mainland China through our subsidiaries Noah HK and Gopher GP, denominated in Renminbi or other currencies. Our AUM were RMB152.8 billion, RMB156.0 billion and RMB157.1 billion (US\$22.8 billion), respectively, as of December 31, 2020, 2021 and 2022.

### Revenue Model

We generate revenue from our asset management business through the Consolidated Affiliated Entities and certain overseas subsidiaries primarily in the form of (i) one-time commissions from funds managed by Gopher when the investment product was distributed directly by Gopher, (ii) recurring service fees paid by funds managed by Gopher over the duration of the investment products and (iii) performance-based income from funds for which we serve as the fund managers.

Gopher, as a proprietary product provider, enters into agreements on an arm's length basis with our wealth management branch for product distribution, and in accordance with such agreements, shares a portion of recurring service fees and performance-based income with the wealth management branch in certain cases. To the extent that recurring service fees and performance-based income are shared with the wealth management branch, such intragroup revenue are deducted from our consolidated statements of operations.

Set forth below is a diagram illustrating the business and revenue model of our asset management business:

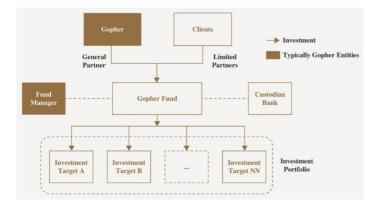


Given that over 80% of Gopher's AUM as of December 31, 2022 consisted of private equity investments which generally have a long duration with no contractual redemption rights or high redemption costs as provided under the relevant subscription agreements, we believe that the recurring service fees we earn are relatively predictable and sustainable.

### Investment Structure

Gopher establishes fund vehicles (the "Gopher Funds") as investment vehicles to raise capital from clients and manage the investments. The investment portfolio of Gopher Funds includes primarily (i) private equity investments, including equity investments into private companies and commitments in private equity funds; (ii) public securities investments, including direct investments in public securities and commitments in money market funds, mutual funds and private secondary funds. In particular, Gopher launched its target-strategy products in 2021, a series of NAV-based products utilizing different investment strategies aiming to deliver stable investment returns with relatively low volatilities, to meet clients' investment targets; (iii) real estate investments, typically in the form of equity of private companies holding such investments; and (iv) multi-strategy and other investments, primarily consisting of multi-asset portfolios.

We act as the fund manager and/or general partner for the Gopher Funds and collect management fees and performance-based income. We also invest in certain Gopher Funds as general partners, and our equity interests in each individual fund are normally less than 3%. The following table sets forth the typical structure of a Gopher Fund:

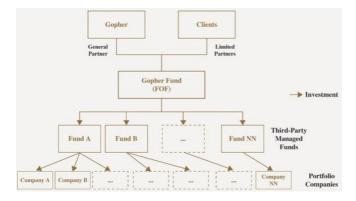


### Product Offerings

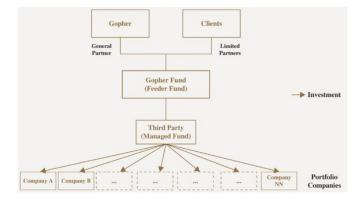
As a multi-asset management service provider, Gopher invests in different categories of assets, including:

• private equity investments, including investments in the leading domestic and overseas private equity funds through FoFs, feeder funds and S funds, as well as direct and co-investments in sectors such as TMT, financial services and healthcare. As of December 31, 2022, the AUM of Gopher's private equity investments was RMB133.1 billion (US\$19.3 billion), covering over 120 Gopher PE/VC FoFs, and directly or indirectly through these funds, invested in more than 7,500 companies.

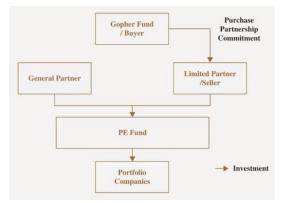
*FoFs.* In 2010, we established the first market-oriented FoF by private capital in China. Our asset management business has historically focused primarily on investments in FoFs, whereby the Gopher Funds invest in one or more third-party managed funds, which directly or indirectly invest in portfolio companies or other investment portfolios. The graph below illustrates the portfolio structure of a simple FoF. Major Gopher PE/VC FoFs typically involve several layers of FoFs and/or feeder funds structure. Under such structure, multiple Gopher Funds are set up as intermediate investment vehicles, which are managed by Gopher for the purpose of asset and ownership segregation.



*Feeder funds.* We also manage feeder funds that invest in certain single third-party managed funds. Such third-party managed funds usually have multiple feeder funds as capital sources. Following the enactment of the Supervision Measures, we leverage primarily feeder funds to raise capital for our PE/VC investment partners. The graph below illustrates the investment structure of our feeder funds that invest in single third-party managed funds.



*S funds*. In May 2013, we introduced the first S fund to HNW investors in China. The S funds explore investment opportunities by investing in pre-existing limited partner commitments in the private equity market, which allows private equity investors to sell their investments in private equity funds. S funds typically invest in more diversified investment portfolios than primary PE funds, and typically deploy capital faster and have a shorter investment term than other private equity investments ranging from 2 years to 3 years. The graph below illustrates the portfolio structure of our S funds.



- Public securities investments, mainly including Target Strategy, namely a series of NAV-based products utilizing multiple
  investment strategies to manage underlying assets consisting of publicly listed securities, FoF and MoM investments, as well
  as direct investments in listed companies. Gopher has a dedicated investment team managing Target Strategy products,
  which consist of active, balanced and conservative types of funds, utilizing diverse strategies with an aim to create long-term
  and stable investment returns with relatively low volatility. For the MoM approach, we as the fund manager choose thirdparty fund managers for certain investment programs of the Gopher Funds and monitor their performances. The third-party
  fund managers specialize in utilizing different investment strategies to diversify risks and achieve different investing goals
  amid market volatilities. These third-party fund managers receive an incentive service fee.
- Real estate investments, including funds investing in residential as well as commercial real estate properties such as office buildings and shopping malls, in the form of both credit and equity investments. As of December 31, 2022, our real estate investments primarily included two office buildings in Shanghai through a FoF investment, namely Gopher Aroma Plaza and Gopher Garden Place. Our real estate investments as of December 31, 2022 also included seven rental apartment projects in the United States.
- Multi-strategy and other investments. Our multi-strategy investments primarily include multi-asset portfolios and family
  office accounts. We use asset allocation principles to build multi-asset portfolios and multi- or single-family office accounts.
  Starting from the third quarter in 2019, we stopped investing in private credit products and started to redeem all outstanding
  private credit products. By the end of the second quarter in 2021, Gopher had successfully exited approximately RMB30
  billion of private credit product investments, marking an important milestone of transformation to NAV-based products.

For a discussion of the change of our asset management product mix during the three years ended December 31, 2020, 2021 and 2022, see "Item 5. Operating and Financial Review and Prospects—A. Operating Results—Factors Affecting Our Results of Operations— Key Performance Indicators—AUM."

#### Overseas Asset Management

In response to our clients' increasing demands for overseas investment opportunities, we have cooperated with more overseas partners and increased the number of non-RMB-denominated funds of funds offered. We have built a global Gopher platform to identify and source non-RMB-denominated investment products for offshore individuals, with our Hong Kong office focusing on global investments, Silicon Valley office focusing on technology-related venture capital funds and direct investment opportunities, and New York office focusing on U.S. real estate investments. As of December 31, 2022, the overseas AUM of Gopher reached RMB32.5 billion (US\$4.7 billion), representing 20.7% of the total AUM for our asset management business.

# **Our Portfolio Companies**

Our Gopher Funds strive to invest into companies with great growth potential through private equity investments to generate attractive investment returns. Over the years, our Gopher Funds have invested in many portfolio companies that have achieved outstanding performance and hence generating more performance-based income, which demonstrates our strong asset management capabilities. As of December 31, 2022, Gopher's AUM included over 120 Gopher PE/VC FoFs, which in aggregate invested in more than 200 funds managed by third parties, and directly or indirectly through these funds, invested in more than 7,500 companies, many of which had achieved substantial growth. As of December 31, 2022, more than 600 companies Gopher invested in had successfully become listed companies and more than 100 companies had grown into unicorn companies with a valuation over US\$1.0 billion.

### **Our Product Partners and Investment Partners**

We have established extensive business relationships with reputable product partners and investment partners both in China and globally, in connection with our distribution of investment products. Our product partners and investment partners are typically the issuers or managers of investment products. The product partners and investment partners with which we collaborate encompass a variety of institutions and companies, mainly including PE/VC general partners, mutual fund managers and private secondary fund managers. We distribute investment products provided by these product partners directly, and for our asset management business, our Gopher Funds invest into the investment products provided by our investment partners, whereby we offer limited partnership commitments to our Gopher Funds as asset management products to our clients. In certain occasions, our Gopher Funds also co-invest with our investment partners into portfolio companies directly. During the three years ended December 31, 2020, 2021 and 2022, we collaborated with over 100 product partners and investment partners in aggregate. A certain partner can either act as a product partner for our wealth management business or an investment partner for our asset management business.

We have a strong presence in private equity investment industry, and has built collaborative relationships with 15 out of the top 20 VC fund managers as named in the "2021 Annual List of Chinese Venture Capital Investment Institutions" in December 2021 by CV Info, one of China's leading third-party private equity information providers, and nine of the top 25 international PE firms as named in "Private Equity International's PEI 300 list" for 2022.

In addition to leading PE/VC firms, we also collaborate with other financial institutions to provide a variety of investment products. Specifically, we currently collaborate with private secondary fund managers, such as Perseverance Asset Management and Greenwoods, as one of their exclusive distribution channels for public securities. Our onshore mutual fund platform, "Fund Smile", currently works with all of the top 20 non-money market funds and 47 out of the top 50 non-money market funds in China in terms of AUM as of the end of 2022.

### Key Contractual Terms with Product Partners for Our Wealth Management Business

We enter into service agreements with the product partners for the majority of the products we distribute through our wealth management business. These service agreements usually expire upon the redemption of the underlying investment products. Under these agreements, we typically undertake to provide the counterparty with services relating to our clients' purchases of the relevant products. Such services generally include providing our clients with information on the relevant products, evaluating the financial condition and risk profiles of those clients who desire to purchase the relevant products, educating them on the transaction documentation as well as furnishing other assistance to facilitate their communications with the product partners.

Under our service agreements with respect to our fund products distributed through our wealth management business, we also undertake to assist the product partners to maintain investor relationships by providing our clients who have purchased the relevant products with various post-investment services, including investor communications assistance and periodic portfolio management reports.

# Key Contractual Terms with Investment Partners for Our Asset Management Business

As for the investment partners we collaborate within our asset management business through FoF investments, our Gopher Fund invest in the funds set up and managed by the investment partners. Our investment partner set up fund vehicles to raise capital, which subsequently invest into asset portfolios. In connection with such investment, Gopher Fund enters into a limited partnership agreement as a limited partner of the fund and the investment partner as the general partner of the fund. In accordance with the limited partnership agreements, our investment partner actively manages the investment on behalf of Gopher Fund and other limited partners. Gopher Fund is obligated to provide capital to the fund in due course. The limited partnership agreements set forth the duration and redemption terms of the fund.

In case of co-investment with our investment partners, Gopher Fund and the fund managed by our investment partners both invest in the investment portfolio directly. For such investments, we generally enter into a set of agreements in connection with such investments including share purchase agreement and shareholders' agreements to protect the interest of our clients and us.

### **Product Development and Selection**

We have a rigorous product development and selection process is key to our business. In light of the tightened regulatory environment in China in recent years, we have been further enhancing our comprehensive risk management system.

### Product Development and Selection Philosophy

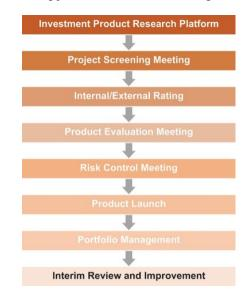
Our product development team focuses on meeting the evolving demands of clients by balancing the investment return, investment risk, and liquidity of the products we offer. For our wealth management business, our team is primarily responsible for selection of wealth management products to be distributed by our wealth management segment, whereby for our asset management business, our team strives to develop and structure the investment products offered by Gopher. Our product selection efforts are guided by our comprehensive research, which provides a top-down review on our overall tactical asset allocation strategy at least quarterly, based on which our product team develops strategies in each asset class.

We strive to provide a variety of investment products to our clients. Based on our research, we strategically select products that captures current investment opportunities, as well as products of stable long-term performance. We believe such product mix allows our investors to customize their investment portfolio based on their risk appetite and return expectations.

As for our asset management business, Gopher's investment philosophy focuses on identifying and capturing opportunities from emerging trends in the market, evaluating a wide range of assets and investment opportunities from numerous investment partners, and constructing investment portfolios through vigorous due diligence process. Moreover, we seek to minimize volatility of the performance of our investments by investing in a wide range of asset classes and investment structures, which enhances the sustainability of our revenue streams under various economic circumstances.

# Product Development and Selection Process

Each product offered to our clients, including the investment products we distribute and asset management products we offer, must go through a strictly implemented product screening procedure as indicated in the diagram below:



Our product development and selection process involves three key stages: project screening, project evaluation and risk control. In-house experts and professionals, including high-level management team members from our legal department, risk management department, compliance department and product department will gather periodically to carefully screen and evaluate each product we offer and distribute.

- In the project screening stage, our professionals select the potential product or the proposed investment portfolio from a broad range of investment products and review our internal due diligence findings to determine whether the product may be suitable for investment and/or distribution to our clients. A prospective product or investment needs to be approved by at least a majority of the members participating in the project screening meeting before the product or investment moves onto the next stage.
  - For investment products, we have adopted an effective screening mechanism that analyzes and evaluates the proposed investment product or portfolio both qualitatively and quantitatively. To facilitate the screening of the fund products, we maintain a whitelist of fund product providers that we update on real-time basis. Our wealth management arm conducts independent assessment of investment products developed by Gopher.
  - For each proposed investment under our asset management business, in particular private equity direct or coinvestments, we designate a dedicated project team to conduct preliminary due diligence on the potential investment target. After conducting the preliminary review, the project team submits an investment analysis and due diligence memorandum on the investment targets, focusing on investment overview and recommendation, market opportunities, investment strategies, investment return analysis, eligible investors, key risks and risk control solutions, among other considerations. If necessary, we will also engage qualified third-party services providers such as independent auditors and law firms to conduct independent research and analysis on our proposed investment portfolio.
- In the project evaluation stage, our professionals analyze the legal structure, financial statistics and other aspects of the
  product and evaluate the potential returns to our clients and the risks of the investment.



• In the risk control stage, our core management team meets to fully evaluate the risk of the product and determine whether appropriate risk management is in place for the investment in the portfolio and/or distribution of the product. After approved by the risk control meeting, the product will be reviewed by our in-house risk analysts before it is officially launched.

We have also established a complete risk management system for our daily operations. On the product provider side, we have policies and procedures regarding, among other things, periodically reviewed product ratings, anti-bribery control, as well as post investment portfolio monitor and alert system. See "—Risk Management and Internal Control."

In particular, we rigorously monitor the performance of our asset management products offered by Gopher on a real-time basis. We have established a systematic post-investment monitoring mechanism to track the performance of funds we manage and to establish a long-term relationship with the fund managers whose funds we invested in. We have built a proprietary system, the GIMSP, which tracks the profiles and performance of all invested funds and underlying projects and consolidates such information in our internal database. This enables us to understand investment trends and develop the corresponding strategies in an innovative way. See "—Our Technologies."

# **Product Distribution**

We have established a dedicated client services team for our wealth management business and asset management business. Through the licensed distribution channels of our wealth management business, we offer various investment products such as public securities investments and private secondary products on behalf of third-party product partners and Gopher. In addition, Gopher's direct sales team raises capital for the private equity products directly.

Our integrated client service team adopts the "Noah Triangle" solution to provide efficient professional services to our clients. Based on our clients' specific needs, a typical Noah Triangle consists of: (i) one account representative who is a client relationship manager primarily for originating and maintaining client relationships, as well as providing asset allocation advisory services, (ii) one or more solution representatives, each with certain specialized knowledge to provide detailed and more technical advice regarding our domestic and overseas investment products, such as primary and secondary market products as well as comprehensive services including family trust, respectively; and (iii) one fulfillment representative who primarily serves investment execution, administration and other back-office functions.

Our clients enjoy the flexibility to either choose the products provided by third-party product partners or select the products offered by Gopher based on their specific investment needs. We strive to provide unbiased product recommendations as well as trustworthy advice to our clients and facilitate the most suitable products available tailored to their individual investment preferences and risk appetites, regardless of whether the recommended products are provided by third-party product partners or by Gopher under wealth management business or asset management business.

The "Noah Triangle" solution is a three-dimensional service team in which members support each other by timely responding to the needs of our clients. A typical service process we provide to a client under the "Noah Triangle" service model is as follows:

- Onboarding. An account representative will be assigned to a client seeking to openaccount with us and assist the client
  in completing KYC and AML procedures, including but not limited to identification and source of funds verification,
  risk tolerance assessment as well as attestation to his or her qualification to invest.
- Understanding investment needs. After the client passes KYC and AML procedures, our account representative will
  work closely with the client to understand his or her asset allocation needs, investment preferences and risk appetite.
  Before the client indicates any specific investment needs or preferences or forms any preliminary investment plan, we
  typically only offer him or her investor education and other client event opportunities to familiarize him or her with the
  latest market trends and our product offerings, which in turn could facilitate the client's understanding of his or her
  investment needs.

- Product recommendation and risk matching. When the client has developed an investment need, our account representative will work with one or more solution representatives with certain specialized knowledge of a product or service depending on the client's specific need and preference, to collectively provide investment solutions. Our solution representatives offer customized investment strategies by taking into account, among others, the client's preferences for primary or secondary market products, preferred product providers and/or fund managers, available funds for investment, return expectations as well as risk tolerance, and recommend to the client a broad selection of investment products from both third-party product providers and Gopher that meet the client's requirements. In addition, building upon our proprietary risk rating model to assign risk scores to both clients and investment products, we are able to ensure that appropriate products with matching risk profiles are recommended to suitable clients.
- Decision making and more. With our accurate recommendation of products based on the client's investment preference and risk appetite, the client will exercise his or her own independent judgment to make the final investment decision as to whether to purchase any product recommended or which product, from third-party product providers or Gopher, he or she desires to purchase. Our fulfillment representative will then assist the client with the procedures and documentation of the investment process, and later on delivers portfolio management reports to the client after the investment.

We believe this "Noah Triangle" solution enables us to provide in-depth services to our clients more efficiently and professionally.

Our sales and marketing efforts are designed to attract and retain clients and build brand awareness and reputation. We focus on maintaining long-term relationships with our clients through regular, personalized interaction to build trust with our clients, as well as enhancing and sustaining their loyalty. We also believe that the various other value-added services we offer to our clients, such as investor education services and trust planning, further enhance the loyalty of our clients.

#### Wealth Management

Noah Upright, our primary distribution channel, is among the first batch of independent financial service companies in mainland China which has obtained the fund distribution license from the CSRC. Furthermore, we have established offices in Hong Kong (China), Taiwan (China), Silicon Valley, New York, and Singapore to offer our clients global investment opportunities.

We distribute investment products on behalf of third-party product partners and Gopher, primarily through our network of relationship managers, and we use an array of marketing channels to attract potential clients. Furthermore, we also enjoy continued organic growth in clients from word-of-mouth referrals.

Our dedicated relationship managers strive to provide tailored investment services to our clients based on a deep understanding of each client's financial position and objectives, utilizing our specialty in asset allocation and manager selection and the wide range of multiasset class investments that we offer. We optimized and condensed our sales force in 2020 to further improve our operational efficiency, and as a result, the total number of relationship managers decreased to 1,231 as of December 31, 2020, as compared to 1,288 as of December 31, 2019. In 2021, we made strategic investments in our talents to capture market opportunities and seek for long-term growth potential. As a result, the total number of relationship managers increased to 1,316 as of December 31, 2021. In 2022, in order to mitigate the risk of the macro environment volatility, we further condensed our sales force and the total number of relationship managers decreased to 1,259 as of December 31, 2022. Meanwhile, in 2022, we also started to establish our offshore "Noah Triangle" team who resides in Hong Kong to provide more dedicated and globalized services to our offshore HNW investors, we have 17 overseas relationship managers as of December 31, 2022.

# Asset Management

Historically, the majority of the funds managed by Gopher were distributed through Noah Upright, the distribution network of our wealth management business. Following the enactment of the Supervision Measures in October 2020, which provides that independent fund distribution institutions shall specialize in the distribution of funds that invest in public securities, only mutual fund products and private secondary products are distributed through Noah Upright. Gopher has built its direct sales team to raise capital for Gopher Funds it establishes that invest in domestic private equity investments. When a client of the wealth management business shows interest in asset management products Gopher offers, a relationship manager of Gopher, typically a PE solution representative, will introduce the product to the client and handle the investment process. Gopher's direct sales team also targets institutional investors and family offices.

The following table sets forth a selection of licenses that are material to our business operations held by us as of December 31, 2022.

Location	Licenses	Expiration Date
Mainland China	Certificate for privately-raised investment fund manager	N/A
	Fund distribution license	N/A
Hong Kong	Type 1 (Dealing in securities)	N/A
	Type 4 (Advising on securities)	N/A
	Type 9 (Asset management)	N/A
	Insurance brokerage license	July 14, 2024
	TCSP (trust or company service provider) license	November 4, 2023
	Money lenders license	September 1, 2023
Jersey Islands	Family trust license	N/A
United States	Investment advisor license	N/A
	Insurance brokerage license	May 31, 2023
Singapore	Capital market service license	N/A
	Family trust license	N/A
	Exempt financial advisor license	N/A

### Integrated Client Service Team

Our relationship managers are all full-time employees who typically receive a base salary as well as performance-based quarterly and annual bonuses. We focus on recruiting, training and motivating our relationship managers, with the goal of enabling our relationship managers to deliver thoughtful advice and investment solutions tailored for each client.

We provide a comprehensive training system for relationship managers in different career stages, helping them understand the asset allocation theory promoted by Noah and investment philosophy within different asset categories. Upon recruitment, our relationship managers will receive required training before interacting with clients. We also provide routine training to our relationship managers from time to time. These specialized training opportunities enhance the skills of our top relationship managers and also serve as an important motivational tool for all of our relationship managers as they compete to attend these events.

We also provide training to our account representatives, solution representatives and fulfillment representatives to familiarize them with relevant regulations, industry practices, product strategies, and client services, and require them to pass internal exams before they can be assigned to the client service team. For example, fulfillment representatives are required to be proficient in various fields, including but not limited to fund operations, online account opening process for different markets, fund transactions, redemptions, distributions, portfolio management reports and investor communications.

#### **Client Service Centers**

We believe our high-quality client service enhances our client loyalty and brand image. We serve our clients primarily through our network of relationship managers. Headquartered in Shanghai, our client service network covered 75 cities in mainland China as of December 31, 2022, multiple developed regions where the country's HNW population is concentrated, including the Yangtze River Delta, the Pearl River Delta, the Bohai Rim and other regions. Our strategy is to open offices at locations with concentrated HNW population and strong regional economies. We have opened offices in tier-one and tier-two cities and key provincial capitals in mainland China. We also have offices in Hong Kong (China), Taiwan (China), Silicon Valley, New York and Singapore.

We also operate a call center network providing real-time assistance to our clients. Our call center representatives work with our clients to record their requests and complaints, and we have also integrated AI-based client service robots into our mobile applications. We provide regular trainings to our representatives and periodically review callers' level of satisfaction with the service they received from us. At the end of each call, each caller is asked to grade the quality of our client service, and a designated call-back team follows up on all incidences of dissatisfaction. We have also invested in ChatBot, a software tool that enhances verbal and textual conversations with our clients and our call center representatives, for our call center to provide better services for our clients.

#### **Our Online Transaction and Service Platforms**

Investments in substantially all of our wealth management and asset management products can be facilitated online. We have developed a comprehensive wealth management product mobile application "WeNoah" as a one-stop and integrated client service portal. In addition to WeNoah, we also developed "Fund Smile" and "iNoah", mobile applications specifically for investing in domestic and overseas mutual funds, respectively. WeNoah automatically directs clients who intend to execute mutual fund transactions to our mutual fund transaction systems Fund Smile, which are incorporated into WeNoah. Furthermore, WeNoah is also connected with our investment platforms for private secondary funds and private equity investments, and facilitate a transaction process that could be completed wholly online. In 2021, we started to provide mutual funds and related wealth management services to satisfy our corporate and institutional clients' money market and liquidity management demands through our mutual fund SaaS platform, "Smile Treasury". We also provide services on web-based client service channels. Utilizing these online platforms, our relationship managers are able to provide real-time online assistance and personalized investment experience to a broader client base.

#### **Other Businesses**

In addition to our wealth management business and asset management business, we also provide other services through our subsidiaries. These services serve as value-added services that we provide to our clients to broaden and deepen client relationships. In 2020, 2021 and 2022, other businesses represented 1.9%, 1.3% and 2.1% of our net revenues, respectively.

# **Marketing and Brand Promotion**

Our relationship managers target potential HNW clients and adopts effective marketing based on thorough data analytics. Our client engagement and branding initiatives primarily include the following:

# Offline and Online Investor Seminars and Wealth Management Forums

In order to attract new clients and develop client loyalty, we organize targeted client events on a regular basis, such as high-profile investor seminars and workshops, industry conferences and other investor education and social events, where we present our market outlook and highlight our product selections. We invite experts or authorities in the industry to share the latest market trends, newly promulgated laws and regulations, and other updates with our clients. We organize these events offline as well as online. In 2022, we organized over 600 investor seminars and wealth management forums, which were attended by an aggregate of over 50,000 clients onlince and offline.

#### **Online Client Service Channels**

To improve the efficiency of our sales team and better serve our expanding client base, we connect with our client community through WeNoah, as well as online social media networks such as WeChat's enterprise version, WeCom.

WeNoah allows us to keep close relationships with our clients and provide a convenient and efficient platform for these clients to access the products and services offered by us. We maintain proprietary databases on a broad range of investment products and client online behavior, and leverage them to provide personalized services and initiate targeted marketing initiatives.

### Strategic Client Management

In 2021, we established a Strategic Client Center at group level to systematically go through Gopher's portfolio companies, leading unlisted firms, listed companies and trust clients, provide business-to-business treasury management services, and work under the "Noah Triangle" service model for new client acquisition and existing client conversion.

#### Word-of-Mouth Referral

Word-of-mouth is one of the most effective marketing tools for our business. Although we employ a variety of methods to promote our brand, we believe the reputation and high level of awareness of our brand in China and, increasingly, abroad and references from clients is our best and most cost-efficient marketing channel. We believe once clients are satisfied with their experiences, they will continue investing in investment products we distribute, or referring their friends and colleagues to our products and services.

#### **Risk Management and Internal Control**

We have adopted risk management and internal control policies and procedures designed to provide reasonable assurance for achieving our business objectives, including efficient operations, reliable financial reporting and compliance with applicable laws and regulations. Highlights of our risk management and internal control system include the following:

- Board of Directors, Audit Committee and Internal Audit. Our board of directors and audit committee are responsible for our
  overall risk management and internal controls. We also maintain an internal control and internal audit department, which is
  responsible for reviewing the effectiveness of our internal controls and submitting internal audit reports to our audit
  committee quarterly. Our internal audit department, with the help of our business division managers, prepares and updates
  questionnaires for our various business departments to conduct self-assessment of internal control and risk management each
  year, and our internal audit department will follow up with the business personnel to timely rectify any deficiencies so
  identified.
- *Regulatory compliance*. We have adopted and implemented various internal control and risk management policies, including insider trading, whistleblowing, related party transaction, anti-corruption, anti-money laundering and sanctions related policies, as well as code of business conduct and ethics. We provide regular training to our employees on these policies. We also engage outside counsel to provide training to our legal department and other senior personnel from time to time to keep them abreast of recent regulatory developments.
- Treasury management. We have established and implemented treasury management policies and procedures in managing our investments, including:

- *budget plans:* we require our subisidiaries and Consolidated Affiliated Entities to prepare budget plans on a periodic basis to optimize our Group's use of funds, according to which we could allocate proper amount of funds to be used in investment projects.
- *approval process:* we have adopted approval processes related to investments, including (i) preliminary review and analysis of the proposed investment project (including but not limited to, background search, due diligence and compliance analysis), and (ii) the final review and approval by our treasury management committee.
- monitoring: our treasury department and treasury management committee will continuously monitor the approved investment projects.
- *Licenses and approvals.* We maintain policies to ensure that we have required licenses and approvals in place. Our compliance department reviews the licenses obtained before we adopt new business initiatives, and our internal control department conducts annual reviews to monitor the status and effectiveness of those licenses and approvals. We also regularly review and update all policies and measures related to licenses and approvals.
- *Data security.* We have adopted measures to protect our client data and other confidential information. We also have a dedicated information security team of IT professionals to carry out our data and system related risk management. See "— Privacy and Data Security."
- Know-your-client. As part of our risk management and compliance practice, we operate a strict client due diligence process, including:
  - At account opening: we require individuals seeking to open account with us to complete standard know-your-client and anti-money laundering procedures, including documents for proof of their identity, automatic real-person biometric recognition for our individual clients and declaring source of funds for investment.
  - *Before product purchase*: we require our clients to complete a more comprehensive know-your-client questionnaire specifically designed for the proposed investment product in accordance with laws and regulations of the competent jurisdiction in which we distribute the product. Such questionnaires are designed to collect a wide array of personal and financial information, including the individuals' professional background, investment experience, level of investable assets and risk tolerance. We also require our clients to provide supporting documents, such as trading statements and proof of assets.
  - *Regular updates*: our relationship managers follow up with a registered client to complete questionnaires in order to update the client's risk profile and investment preferences on a regular basis.
- Client suitability assessment and recordkeeping. We have adopted various measures to ensure that the client's risk profile matches the risk profile of investment products recommended to them. We have designed a risk scoring model for our clients, which accounts for information on clients' risk tolerance we obtained in the know-your-client process. Similarly, we also assign a risk rating score for each product we distribute, considering factors such as industry risk, concentration risk, level of leverage and risks related to the investment portfolio. Both scores are reviewed by our specialists in accordance with relevant guidelines, and may be adjusted if inconsistent with supporting documents and due diligence results. We provide investor right and risk disclosure statement to our clients, and recommend to them only investment products with matching risk scores or lower. For each newly launched product, we provide training to our relationship managers with a focus on the risk profile of such products.

Anti-money laundering. In addition to our know-your-client measures, we have also implemented anti-money laundering
policies, including (i) a real-name policy in the process of business operations, (ii) requirement of complete client
information, (iii) requirement of trackable transaction records and (iv) requiring and source of fund information. We have
further established an anti-money laundering information reporting system, as part of the policies and procedures aimed at
preventing money laundering activities. Our employees collect, analyze, monitor and preserve client information and
transaction records, and are required to report any suspicious transactions detected to our anti-money laundering committee.
We deal with any suspicious activities on a timely basis to mitigate the risk of money laundering. We also actively carry out
training on anti-money laundering to enhance the awareness of anti-money laundering among our employees.

We continually review the implementation of our risk management and internal control policies and procedures to enhance their effectiveness and sufficiency.

# **Our Technologies**

Our technology infrastructure is integrated and readily scalable to support the growth of all of our business segments and digitalization across front-end, middle-end and back-end operations. Each aspect of our business operations is supported by its innovative technology infrastructure, and the success of our business is dependent on our strong technological capabilities that support us in delivering superior user experience, increasing operational efficiency and providing future growth opportunities. Principal components of our technology system primarily include:

- Convenient online transaction platforms. Our online platforms WeNoah, Fund Smile and iNoah facilitate investments in substantially all of our wealth management and asset management products online, providing a smooth investment experience. These convenient online transaction platforms allow us to serve a broader client base and increase our transaction value, in particular in mutual fund products. We have launched our domestic and overseas mutual fund platforms Fund Smile and iNoah in July 2019 and June 2020, respectively. Investments of RMB77.1 billion and US\$720.1 million, respectively, were completed through Fund Smile and iNoah for the year ended December 31, 2022. Furthermore, leveraging our extensive coverage of mutual funds in the industry as well as our comprehensive fund screening process, our self-developed treasury management interface, Smile Treasury, is able to fulfil our institutional clients' diversified money market and liquidity management needs by providing them with customized plans. Through a fully automated online account opening option, Smile Treasury helps small and dedium-size enterprises to optimize cash returns while maintaining liquidity of working capital. In addition, our online transaction capabilities allow us to serve our clients and facilitate transactions in a more convenient and cost-effective manner, in particular during the COVID-19 pandemic when face-to-face meetings were limited due to quarantine measures and travel bans.
- 24/7 digitalized client service experience. Our client service platforms enable our relationship managers to provide 24/7 real time client services to our clients, including providing professional investment advices, guiding our clients through the investment process and providing various post-investment services. In addition, we also organize various investor education sessions and product roadshows through our online platforms, which enhances the client stickiness.
- Automated investment management system. We developed and launched GIMSP, an automated investment management system that digitalizes almost all aspects of Gopher's asset management business. GIMSP functions as a digitalized and structured database designed for private equity investments, which includes information on more than 7,000 potential portfolio companies. GIMSP visualizes data in a clear and systematic fashion using techniques such as knowledge mapping, allowing specialists to extract and analyze information easily amidst large volumes of documents, which is particularly helpful for private equity investments and portfolio management. Leveraging proprietary technology, GIMSP incorporates work flow engines that automate various tasks during the lifespan of investment funds, saving substantial amounts of tedious manual labor that would have otherwise been done by personnel. GIMSP is able to swiftly update its data based on information uploaded and retrieved, and shortens the lead time for commitment share mapping for targeted portfolios after capital calls, from traditional "T+N" to "T+1", with T being the wire date, "T+1" being the date after wire date and "T+N" being a few business days after wire date. GIMSP is the first and only investment management system in the HNW wealth management services industry in China to have achieved this function.

- Intelligent investment advisory tools for relationship managers. Our upgraded CRM (client relationship management) platform is an intelligent online wealth management system that significantly improves the work efficiency and productivity of our relationship managers. In particular, our Mutual Fund Work Station, one of the key modules in our CRM platform, provides our relationship managers with in-depth and up-to-date market data, including real-time trading updates of different mutual fund products, to help them update their clients from time to time. Furthermore, leveraging big data technology and its extensive database of investment products, Mutual Fund Work Station also enables our relationship managers to quantitatively analyze expected return and risk of investment products, automatically alert risk events and generate investment recommendations based on clients' investment preferences, expected returns and risk appetite, among others.
- *Open service platform.* Starting from the fourth quarter of 2020, we have been integrating our internal resources to launch "Noah Digital International", a new consolidated division to facilitate our offering of comprehensive services such as investor education and family trust.
- Digitalized KYC/KYA/KYP management. We have adopted a digitalized approach to manage our operations, especially our
   "know-your-client," "know-your-agent" and "know-your products" practices. Based on our extensive industry knowledge
   and experience, we label our clients, relationship managers and products based on different segmentations, and utilize such
   segmentation to optimize our resource allocation. For instance, leveraging our digitalized KYC/KYA/KYP management, we
   are able to accurately match our products with a suitable client base, and therefore enhance our operating efficiency.

## **Research and Development**

Our business innovations and developments are empowered by our innovative technology infrastructure and strong research and development capabilities in creating and identifying suitable investment products.

We had a dedicated research and development team of 344 employees out of the total 2,884 employees as of December 31, 2022, representing approximately 11.9% of our total workforce. Our research and development team is led by a team of visionary and experienced industry experts. It is an industry veteran team with extensive experience in software platform research and development and structuring. Core members of the team have previously worked in managerial positions at leading technology or finance companies including Tencent, Alibaba, eBay, Vipshop, China Mobile, Lufax, Goldman Sachs and Morgan Stanley.

We devote significant resources to our research and development efforts, focusing on developing our technology infrastructure and proprietary systems, expanding our technological footprint and leading the digitalization of our business operations.

Certain of our subsidiaries have been recognized as high-tech enterprises in China. In addition, Noah Upright, our distribution channel, has received many awards and recognitions due to its development and ownership of many software copyrights and patents, including Model Enterprise with Four New Technologies in Hongkou District and the Center of Technology for Enterprises in Hongkou District.

### **Privacy and Data Security**

We place a strong emphasis on our clients' privacy and data security. To achieve the objective, we have an information security team comprised of experts who specialize in different areas, including network security, data security, compliance, and risk management. Our information security team is deeply involved in the key aspects of our business operations, providing professional advisory services to other departments.

We have made great efforts to improve our client privacy and data security systems and processes. We have built a secure Software Development Lifecycle (SDLC) to ensure the security of all the software systems we develop before launch. We have also established a security management framework and obtained ISO 27001 (information security management) and ISO 29151 (personally identifiable information protection) certifications issued by DNV. To ensure our compliance with applicable laws and regulations, we have also implemented a series of internal policies on cybersecurity and data protection. We collect clients' personal information legally required for our business operations only, including account opening procedures, know-your-client and anti-money laundering review processes, as well as for their investments with us. For our daily operations, we collect and store personal identity information (PII), including sensitive information such as client ID numbers, bank accounts information, proof of income and assets, in an encrypted form, to preserve the confidentiality of all clients' information. We have formulated our own privacy policies that are embedded with our mobile applications and websites to inform our clients of the purposes and methods of processing personal information, the type of personal information to be processed and its retention period, as well as the procedures for the clients to exercise their rights under the Personal Information Protection Law. Before any personal information can be provided to any third parties or transferred abroad, we will inform our clients of the name and contact information of the receiving parties, the type of personal information involved, and the purposes and methods of providing such information, as well as how they can exercise their rights under applicable laws and regulations. If any sensitive personal information is to be processed, we will also inform the relevant individuals of the necessity of processing such information and the potential impact on their rights and interests.

We use personal information of our clients only for limited purposes as authorized by the individuals or required by laws and regulations. If the use of such personal information is beyond the original scope authorized, a separate authorization is required. In addition, we will conduct Personal Information Protection Assessment according to Noah Personal Information Protection Impact Assessment Policy on our personal information processing activities that involve greater risks, such as processing sensitive personal information, providing personal information to other third parties, as well as transferring personal information abroad. From an internal policy perspective, we have set up access control mechanisms to ensure that our employees are granted access to data to the minimum extent that is necessary to fulfill their job responsibilities and on a "need-to-know" basis.

Personal information of our clients will only be preserved in our server for a minimum period of time, unless otherwise required by applicable laws and regulations. We also implement multiple layers of security protections to insulate our database from unauthorized access, and use secure protocols (HTTPS) for data transmission. Where the purpose of processing personal information has been achieved or is unable to be achieved, or the personal information is no longer necessary for achieving such purpose, we will delete relevant personal information in a timely manner. At the same time, we have specified the requirements for deleting and destroying data in our Noah Data Security Management Measures.

To reduce the risk of cyber-attacks and protect our network and computer systems, we deploy a variety of cyber security techniques, including but not limited to Network Firewall, Web Application Firewall (WAF), Anti-Virus, Host-based Intrusion Detection System (HIDS) and Data loss prevention (DLP). We also develop and maintain a Cyber Security Operation Center (SOC) platform to monitor and respond to all types of cyber-attacks effectively on a real-time basis. Our SOC system is designed to automatically detect suspicious activities and an alert will be instantly sent to our information security team for analysis and solutions.

To keep improving our staff's information security awareness and reduce human factors, we have organized various internal training sessions and prepared quizzes on information security. In 2022, our employees participated in a total of over 10,000 hours of trainings.

# **Intellectual Property**

We believe that the protection of our brand, trade names, domain names, trademarks, trade secrets, patents, and other intellectual property rights is critical to our business. Such intellectual properties distinguish the products we distribute and the services we provide from those of our competitors and contribute to our competitive advantage in both wealth management and asset management industries. We rely on a combination of copyright, trade secret, trademark, competition laws and contractual arrangements to protect our intellectual property rights. We enter into confidentiality agreements and non-compete covenants with all of our employees and our third-party product partners.

As of December 31, 2022, we had 678 registered trademarks (557 registered trademarks in mainland China and 121 registered trademarks in Hong Kong (China), Taiwan (China), the U.S., Europe, Singapore, Canada, India, Australia and several other countries and regions), 110 software copyrights, 231 registered domain names, and three issued invention patents in mainland China. Specifically, the

Trademark and by Noah Investment has been recognized as a "Well-known Trademark" in China. The trademark with the trademark owned by Gopher has also been recognized as a "Well-known Trademark" in mainland China.

Our intellectual property is subject to risks of theft and other unauthorized use, and our ability to protect our intellectual property from unauthorized use is limited. In addition, we may be subject to claims that we have infringed the intellectual property rights of others. See "Item 3. Key Information—D. Risk Factors—Risks Related to Our Business—We may not be able to prevent unauthorized use of our intellectual property, which could reduce demands for our products and services, adversely affect our revenues and harm our competitive position" and "Item 3. Key Information—D. Risk Factors—Risks Related to Our Business—We may face intellectual property infringement claims against us, which could be time-consuming and costly to defend and may result in the loss of significant rights by us."

## Competition

The independent HNW wealth management services industry in China is concentrated. We primarily compete with other independent HNW wealth management service providers in China, which are providers primarily engaged in providing diversified investment products and comprehensive services to HNW clients and are not associated with any financial institutions. We believe that our sophisticated and loyal client base, ecosystem with product and investment partners, unique investment opportunities we provide, domestic and overseas capabilities and leading technology infrastructure provide us a competitive advantage. We also compete with private banking arms of financial institutions, typically the private banking departments of commercial banks in China.

#### Insurance

We participate in government sponsored social security plans including endowment insurance, unemployment insurance, maternity insurance, employment injury insurance, medical insurance and housing provident funds. We also maintain a director and officer liability insurance policy for our board directors, executives and employees. In Hong Kong, we maintain investment structure insurance as required by the SFC. We do not maintain business interruption insurance or key-man life insurance. We consider our insurance coverage to be adequate for our existing operations and in line with that of other wealth management companies of similar size in China.

### **Occupational Health and Safety**

Our operations are subject to regulation and periodic monitoring by local work safety authorities. If we fail to comply with present or future laws and regulations, we would be subject to fines, suspension of business or cessation of operations. As such, we emphasize occupational health and safety and have established work safety policies and procedures to ensure that our operations are in compliance with applicable safety laws and regulations. During the three years ended December 31, 20220, 2021 and 2022 and up to the date of this annual report, none of our employees had been involved in any major workplace accident in the course of their employment, and we had not been subject to any material disciplinary actions with respect to labor protection issues.

# **Environment, Social and Corporate Governance**

We pay close attention to environmental, social and corporate governance ("ESG") matters and take actions in our day-to-day operations and investment services. Since 2014, we have been voluntarily releasing a Corporate Social Responsibility ("CSR") Report on an annual basis, which are well recognized both domestically and internationally. In 2022, we were awarded ESG Responsibility Model Enterprise from China Business News, and 2022 ESG Pioneer Award and Green Finance Product Innovation Award from Cailian News.



We actively work to promote our growth and operations in a sustainable and responsible manner and aim to become a company built on sustainable development and responsible strategies, aligned with our core corporate values—client-centricity, integrity, professionalism, embracing changes, self-improvement, and passion. We updated our corporate mission in 2018 as "enriching life with wealth and wisdom" and envision ourselves to become a trustworthy partner by developing a deep understanding of clients through the pursuit of professionalism and excellence. We have been continuously investing in training and education programs for employees and clients.

We believe that our operations do not produce material industrial waste and have a relatively limited impact on the environment compared to companies that directly engage in production. During the three years ended December 31, 2020, 2021 and 2022 and up to the date of this annual report, we were not subject to any administrative penalty for violating the applicable PRC or other environmental laws and regulations that are material to our group.

Our 2022 Noah Holdings Limited Sustainability Report will be released in April 2023, prepared in accordance with Global Reporting Initiative (GRI) G4 Core Option and Standard AA1000 (2008). The report will highlight our efforts in ESG matters during the period, including corporate governance, employee compensation, anti-bribery and anti-corruption, sustainable management, human capital management, client-oriented innovation and investor education, digitalization, charity as well as other ESG matters. We hope our efforts will help create a healthy ecosystem in our business operations and promote sustainable development in the industry.

In March 2021, Ms. Jingbo Wang, our founder, chairwomen and chief executive officer, signed the Statement of Support for Women's Empowerment Principles at UN Women. As of December 31, 2022, female employees accounted for 62.1% of our total employees and 33.9% of our senior management team. The average training hours of our employees are approximately 83.8 hours in the year. We endeavor to include ESG-related topics into the decision-making process of risk management, product and service development and provision, as well as marketing activities.

In October 2021, we were recognized by the international certification agency SGS and obtained ISO 14064-1:2018 (qualification and reporting of greenhouse gas emission and removal, becoming the first company in China to meet the standard. The new office premises we purchased in Hongqiao Transporation Hub consists of four office buildings, one of which was certified as LEED platinum level with the other three as LEED gold level by LEED certification, a globally recognized symbol of sustainability achievement and leaderships.

In April 2020, our company and Gopher Asset Management both joined the UN supported Principles for Responsible Investment initiatives as official signatories, to promote responsible investments from both wealth management and asset management ends, and practice sustainable development. Our company signed as a service provider and Gopher Asset Management signed as an investment manager. Our company became the first independent wealth management firm in China to participate in this initiative.

In 2020, we also established an ESG sustainability committee consisting of directors and senior management members, to report to our board of directors and to oversee the sustainable development of our company. In addition, the key performance indicators of our senior management members have incorporated ESG indicators. The ESG sustainability committee, together with the strategy committee, talent committee, operation committee, science and technology revolution committee, product committee, ethics compliance committee (including compliance and discipline supervision committee), client interest committee, contributes to our organizational leadership capability and forms an effective collective decision-making mechanism.

In 2020, Gopher Asset Management jointly initiated China Asset Manager ESG Investment Alliance with 50 fund managers. In July 2021, Gopher Asset Management released its ESG Responsible Investment Report, introducing the development trends of international and domestic ESG responsible investment, analyzing ESG-related investment opportunities, stating Gopher Asset Management's research and investment actions, as well as presenting a group of excellent investment cases in line with sustainable business models.

Since 2021, Noah's domestic and overseas mutual fund platform, "Smile Fund" and "iNoah" have both launched special ESG zone, with a professional team that regularly updates long-term tracking to screen high-quality ESG funds for customers and create more social value while protecting their assets.

In 2022, Rayliant and our company jointly established an ESG committee and set up ESG fundamental quantitative products, aiming to bring long-term relatively stable returns to investors through ESG strategies.

As of December 31, 2022, we, our employees and clients had donated more than 387,000 saxaul trees that have been planted in Tengger Desert in China, covering more than 1,365.2 acres of land and helping to stabilize 3.8 square kilometers of sand. Noah also supports the "Noah Ark – Biodiversity Conservation" program in the South West China to help protect animals such as green peafowls and Asian elephants. In February 2022, the program has entered into an agreement for renting 235.6 acres of forest in Yuxi, Yunnan province, which will be used in protecting Green Peafowl and the ecological restoration of their habitat for next 20 years.

From 2015 to 2022, we organized 220 series of Noah Care courses in more than 50 cities in China, covering topics of happiness, well-being, and psychological health, which have been attended by or benefited more than 27,000 people. A social program we launched has helped thousands of beneficiaries including children in underdeveloped villages in China to receive education and community non-resident children to receive healthcare, as well as providing training sessions for children with infantile autism.

In April 2022, in order to help combat the serious COVID-19 pandemic in Shanghai, we have donated a total of more than RMB2.5 million in materials, helping our employees, clients and the front-line epidemic protection institutions to overcome the hard time.

Our ESG efforts are recognized by various organizations, demonstrated by the awards we received, including the Outstanding Contributors to ESG Investment Services from The 6<sup>th</sup> Global CSR Summit, 2022 CWGM Awards and Transcendence Awards issued by Cailian Press.

We have launched a dedicated Noah ESG website in 2020 to promote ESG awareness and efforts in the industry. More information and the CSR reports are available at esg.noahgroup.com.

# **Regulations in China**

#### **Regulation on Foreign Investment**

Investment activities in the PRC by foreign investors were principally governed by the Catalogue for the Guidance of Foreign Investment Industry, or the Guidance Catalogue, which was promulgated and is amended from time to time by the MOFCOM and the NDRC, the Wholly Foreign-Owned Enterprise Law of the PRC, the Sino-Foreign Equity Joint Venture Enterprise Law of the PRC, the Law of the PRC on Chinese-Foreign Contractual Joint Ventures, or collectively the Old FIE Laws, and their respective implementation rules and ancillary regulations. The Guidance Catalogue laid out the basic framework for foreign investment in China, classifying businesses into three categories with regard to foreign investment: "encouraged," "restricted" and "prohibited". Industries not listed in the Guidance Catalogue are generally deemed as falling into a fourth category "permitted" unless specifically restricted by other PRC laws. Under the Guidance Catalogue, certain ownership requirements, requirements for senior executives and other special management measures shall apply to foreign investors with regard to the access of foreign investments in certain restricted categories, and foreign investors shall not engage in any business that falls into the prohibited categories.

On June 30, 2019, the MOFCOM and the NDRC released the Catalogue of Industries for Encouraging Foreign Investment (2019 Version), or the 2019 Encouraging Catalogue and the Special Management Measures (Negative List) for the Access of Foreign Investment (2019), or the 2019 Negative List, which became effective on July 30, 2019, to amend and supplement the Guidance Catalogue and replace the previous negative list thereunder. Under the 2019 Negative List, foreign investment in companies providing value-added telecommunications services, excluding e-commerce, domestic multi-party communications, data collection and transmission services and call centers, should not exceed 50% of the total equity interests.

On December 27, 2020, the MOFCOM and the NDRC released the Catalogue of Industries for Encouraging Foreign Investment (2020 Version), which became effective on January 27, 2021, to replace the 2019 Encouraging Catalogue. On December 27, 2021, the MOFCOM and the NDRC released the Special Management Measures (Negative List) for the Access of Foreign Investment (2021 Version), or the 2021 Negative List, which became effective on January 1, 2022, to further reduce restrictions on the foreign investment and replace the previous negative list.

On March 15, 2019, the National People's Congress promulgated the Foreign Investment Law of the PRC, or the Foreign Investment Law, which came into effect on January 1, 2020 and replaced the Old FIE Laws. The Foreign Investment Law, by means of legislation, establishes the basic framework for the access, promotion, protection and administration of foreign investment in view of investment protection and fair competition. According to the Foreign Investment Law, a foreign invested entity shall be treated no different than a domestic company, except for those foreign invested entities that operate in industries deemed to be either "restricted" or "prohibited" in the "negative list". The Foreign Investment Law provides that foreign invested entities operating in the "restricted" industries will be required to conform to relevant investment conditions before they can operate in such industries and foreign invested entities shall not invest in any "prohibited" industry. The Foreign Investment Law also provides several protective rules and principles for foreign investors and their investments in the PRC, including, among others, that foreign investors' funds can be freely transferred out and into the territory of PRC, which run through the entire life cycle from the entry to the exit of foreign investment, and that a comprehensive system to guarantee fair competition among foreign-invested enterprises and domestic enterprises is to be established. If these protective rules and principles are so implemented via specific rules and regulations, it could mean that the restrictions on the injection of our company's funds into our PRC subsidiary and the distribution of the PRC subsidiary's profits and dividends to our company may further loosen. In addition, foreign investors and foreign-invested enterprises are subject to legal liabilities for failing to report their investment information in accordance with the requirements of the information reporting system to be further established. Furthermore, the Foreign Investment Law provides that foreign invested enterprises established according to the existing laws regulating foreign investment may maintain their structure and corporate governance within five years after the implementation of the Foreign Investment Law, which means that after the five-year grace period, foreign invested enterprises may be required to adjust their structure and corporate governance in accordance with the then current PRC Company Law and other laws and regulations governing the corporate governance.

On December 26, 2019, the State Council promulgated the Implementation Rules to the Foreign Investment Law of the PRC, which became effective on January 1, 2020. The implementation rules further clarified that the state encourages and promotes foreign investment, protects the lawful rights and interests of foreign investors, regulates foreign investment administration, continues to optimize foreign investment environment, and advances a higher-level opening.

On December 30, 2019, the MOFCOM and the State Administration for Market Regulation, or the SAMR, jointly promulgated the Measures for Information Reporting on Foreign Investment, which became effective on January 1, 2020. Pursuant to the Measures for Information Reporting on Foreign Investment, where a foreign investor carries out investment activities in China directly or indirectly, the foreign investor or the foreign-invested enterprise shall submit the investment information to the competent commerce department.

On December 19, 2020, the MOFCOM and the NDRC, jointly promulgated the Measures for the Security Review of Foreign Investments, or the Security Review Measures, which took effect on January 18, 2021. Pursuant to the Security Review Measures, for foreign investments which affect or may affect national security, security review shall be conducted in accordance with the provisions of the Security Review Measures. The State establishes a working mechanism for the security review of foreign investments, the "Working Mechanism", and be responsible for organizing, coordinating and guiding the security review of foreign investments. For foreign investments related to important financial services, important information technology and internet products and services, etc., the foreign investors who obtains the actual controlling stake in the investee enterprise or relevant parties in the PRC shall proactively declare to the office of the Working Mechanism prior to implementation of the investments.

### **Regulations on Private Funds**

On August 21, 2014, the CSRC promulgated Interim Measures for the Supervision and Administration of Private Investment Funds, or the Interim Measures, which became effective on the same date. According to the Interim Measures, private funds refer to the investment funds established by way of raising capitals from qualified investors in a non-public manner within the territory of the PRC. The qualified investors shall be (i) institutional investors with net assets of not less than RMB10 million, (ii) individual investors with financial assets of not less than RMB3 million or the average annual income of not less than RMB500,000 for the past three years, and (iii) other types of investors that have been prescribed in the Interim Measures. The Interim Measures mainly cover the following five aspects: specifying the registration of fund manager and record-filing of private funds of all types, setting up a qualified investor system, specifying the fund raising regulations of private funds, presenting the investment operations and introducing industry self-regulation and supervision and administration measures for private funds. Apart from the Interim Measures, other laws or regulations applying to private funds shall still apply, including the Company Law of the PRC, or the PRC Company Law, which applies to fund managers or private funds taking the form of limited liability company or company limited by shares and the Partnership Law of the PRC, which applies to fund managers or private funds taking the form of limited liability partnership or general partnership. Unlike general partnerships, limited partnerships allow investors to join as partners with their liability for the partnership's debts limited by the amount of their capital commitment. A limited partnership must consist of no more than 49 limited partners and at least one general partner, who will be responsible for the operation of the partnership and bear unlimited liability for the partnership's debts.

According to the Interim Measures, the establishment of management institutions of private funds and the formation of private funds are not subject to administrative examination or approvals. All types of fund managers are allowed to set up private funds to a cumulative number of investors not exceeding the number specified by laws. Managers of private funds of all types are, however, required to register with the AMAC and apply with the AMAC for record filing after the fund raising of a private fund of any type is completed. Accordingly, the AMAC formulated the Measures for the Registration of Private Investment Fund Managers and Filing of Private Investment Funds (for Trial Implementation) on January 17, 2014, and recently issued the Measures for Registration and Filing of Private Investment Fund, or the New Registration and Filing Measures, on February 24, 2023 to replace the former, the Registration and Filing Measures will take effect on May 1, 2023, setting forth the procedures and requirements for the registration of private fund managers and record filing of private funds to perform self-regulatory administration of private funds.

Since late 2015, the AMAC promulgated a series of detailed measures and guidance to enhance the supervision in the private fund industry, including the Administration of Information Disclosure of Private Investment Funds, the Notice to Further Regulate Several Issues on the Registration of Private Funds Managers, Rules on the Management of Private Asset Management Plan Filing by Securities and Futures Institutions No. 1 to 3 and Rules on the Management of Private Asset Management Plan Filing by Securities Institutions No. 4. These regulations have the effect of (i) expanding the self-discipline rules regarding the private fund industry, (ii) intensifying the registration of private fund manager and record-filing of private funds, (iii) establishing the qualification censorship of fund manager by attorney and (iv) strengthening the practice qualifications of management.

In December 2018, the AMAC updated the Notice for Private Fund Manager Registration, or the Private Fund Manager Registration Notice, which will be replaced by the the New Registration and Filing Measures, setting further requirements for the registration and ongoing compliance matters for private fund managers. Among others, the Private Fund Manager Registration Notice mentioned that: (i) if a new entity under the common control with a private fund manager intends to file a new application for private fund manager registration with the AMAC, it shall state in its application the purpose and rationale of setting up multiple private fund managers, the difference in the business of such private fund managers, and how horizontal competition among such private fund managers can be avoided, the de facto control person and the registered related private fund manager under its control shall undertake in writing that it shall bear the joint and several liability for any violations of such private fund manages during their operations; and (ii) except for its legal representative, other senior officers of a private fund manager shall not have any other part-time jobs, and in the event that such senior officers have any part-time job in addition to the position in such private fund manager, the fund manager shall provide relevant documentations for the rationale for such additional part-time job; the number of the senior officers who have such additional part-time jobs shall not exceed 50% of the total number of the senior officers of the private fund manager.

On November 9, 2017, the State Council promulgated the Notice of Implementation Measures to Transfer a Portion of Stateowned Capital to Social Security Fund, or the State-owned Capital Transfer Notice, which amended the previous mechanism of stateowned capital transfer. In the past, if the portion of state-owned capital of an entity is more than 50% or otherwise considered as significant by competent authorities (State-owned Assets Supervision and Administration Committee, Ministry of Finance or CSRC in different occasions), the entity shall voluntarily transfer a portion of shares to the Social Security Fund in its initial public offering. In practice, before the State-owned Capital Transfer Notice, the limited partners with state-owned capital had the liberty to determine the portion and status of state-owned capital in its own shareholding/equity structure, which will eventually impact the state-owned capital percentage of the private fund the limited partner invested in. In addition, before the State-owned Capital Transfer Notice, when a private fund, or its invested enterprise, is considered to be in fact controlled by state-owned capital, the invested enterprise will likely have to transfer the relevant shares in its first public offering. Pursuant to the State-owned Capital Transfer Notice, only the prescribed type of entities shall transfer the shares to Social Security Fund and unless otherwise clarified by the State Council, a private fund is not a prescribed type entity.

On April 27, 2018, the PBOC, China Banking and Insurance Regulatory Commission, or the CBIRC, CSRC and State Administration of Foreign Exchange, or the SAFE, jointly released the Guidance Opinions on Regulating the Asset Management Business of Financial Institutions, or the Guidance Opinions, which provides that specific laws and regulations relating to private investment funds will be applied to private investment funds. However, if there are no such laws and regulations addressing particular topics, then the Guidance Opinions applies. On July 20, 2018, PBOC issued the Circular on Further Clarifying Matters concerning the Guidance Opinions on Regulating the Asset Management Business of Financial Institutions. On October 22, 2018, CSRC issued the Administrative Measures on Private Asset Management Business of Securities and Futures Institutions. CBIRC has also issued specific implementation rules in the industries subject to its regulation. On October 19, 2019, NDRC, PBOC, the Ministry of Finance, CBIRC, CSRC and SAFE jointly released the Notice on Further Clarifying the Matters Concerning Regulating Asset Management Products for Financial Institutions to Invest in Venture Capital Funds and Government-funded Industry Investment Funds, specifying how Guidance Opinions applies to venture capital funds and government-funded industry investment funds. On December 23, 2019, the AMAC updated the Instructions for the Filing of Privately-Raised Investment Funds (2019 Version), which reflects certain provisions set forth in the Guidance Opinions, such as the prohibition of the establishment of multiple private funds in disguised forms in order to contravene restrictions on the number of investors or other regulatory requirements and the requirement for leverage ratios in respect of the private funds.

On February 14, 2020, the CSRC released the Decision on the Revision to the Administrative Measures for the Offering of Securities by Listed Companies, the Decision on the Revision to the Implementing Rules for Private Placement of Shares by Listed Companies and the Supervision Q&A for Offering - Supervision Requirements for Guiding and Regulating Financing Acts of List Companies (the abovementioned rules, collectively, the "Refinancing Rules (2020)"), relaxing the supervision requirements for refinancing by PRC listed companies and participation in private placement by investors. According to the Refinancing Rules (2020), the CSRC (i) shortens the lock period for transfer of the newly subscribed shares held by the subscribers; and (ii) increases the offering price discount and the maximum amount of shares for private placement etc. On February 17, 2023, the CSRC issued the Measures for the Administration of Registration of Securities Offering by Listed Companies, or the New Refinancing Measures, which took effect on the same day and replaced the Refinancing Rules (2020), the New Refinancing Measures further regulated the lock-up period for the newly subscribed shares for private placement.

On December 30, 2020, the CSRC promulgated the Several Provisions on Strengthening the Regulation of Private Investment Funds, or the Private Investment Funds Regulation Provisions, putting forward a series of prohibitive requirements for private fund managers and their practitioners. The Private Investment Funds Regulation Provisions mainly covers the following six aspects: (i) regulating the name and business scope of private fund managers; (ii) optimizing the regulation of group private fund managers; (iii) restating that private funds shall be offered to qualified investors in a non-public manner; (iv) clarifying the property investment requirements for private equity funds; (v) strengthening the normative requirements for private equity fund managers, practitioners and other subjects, and standardizing related-party transactions; (vi) clarifying legal liability and grace period arrangements.

On February 24, 2023, the AMAC issued the New Registration and Filing Measures, which will take effect on May 1, 2023 and would replace the Measures for the Registration of Private Investment Fund Managers and Filing of Private Investment Funds (for Trial Implementation), the Notice for Private Fund Manager Registration and Answers to questions related to the registration and filing of private equity funds (IV), (XIII) and (XIIII), (collectively, the Replaced Measures). The New Registration and Filing Measures further standardized and clarified the relevant issues and requirements relating to registration and filing of private fund managers and private funds, and the submission of private fund operation information, besides, it also further improved the standards for the requirement in regards to the registration and filing of private fund managers and private funds, as well as the operation requirements of private fund managers must meet the paid-in monetary capital of not less than 10 million yuan and have not less than 5 full-time employees when registering.

#### **Regulations on Fund Distribution**

According to the Administrative Measures on Securities Investment Fund Distribution, or the Fund Distribution Administrative Measures, issued by the CSRC on March 15, 2013, fund distribution institutions refer to the fund managers and other institutions registered with the CSRC or its branches. Other institutions, including commercial banks, securities companies, futures companies, insurance institutions, securities investment consulting institutions and independent institutions, are required to register with the local CSRC branch and obtain the relevant fund distribution license, in order to carry out fund distribution services regulated under the Fund Distribution Administrative Measures refer to marketing and promotion, sales and distribution, subscription and redemption services of mutual funds in particular.

The AMAC issued the Measures for the Administration of the Fund Raising Conducts of the Private Investment Funds, or the Fund Raising Measures, on April 15, 2016 and the Implementation Guidance of the Management of Investor Suitability for Fund Raising Institutions (Trial), or the Investor Suitability Management Guidance, on June 28, 2017 in consistent with the Administrative Measures of the Securities and Futures Investor Suitability issued by the CSRC on December 12, 2016 and took effect on July 1, 2017 (last amended on August 12, 2022), which both made significant changes to the fund raising procedures and fund distribution institutions. According to the Fund Raising Measures, only two kinds of institutions are qualified to conduct the fund raising of private investment funds: (a) private fund managers which have registered with the AMAC (only applicable when raising fund for the funds established and managed by themselves); and (b) the fund distributors which have obtained the fund distribution license and also become members of the AMAC. In addition, the Fund Raising Measures set forth detailed procedures for conducting fund raising business and introduced new processes such as the "cooling-off period" and the "re-visit."

The Investor Suitability Management Guidance categorized fund investors into two types: common investors and sophisticated investors. Sophisticated investors include (i) financial institutions approved by relevant financial bureaus and the products they distribute, (ii) entities with net asset of no less than RMB20 million as of the end of the previous year and financial asset of no less than RMB10 million as of the end of the previous year, and with at least two years of relevant investment experience, and (iii) individuals with financial asset of no less than RMB5 million or average annual income of no less than RMB500,000 for the past three years, and with at least two years of relevant investors other than the sophisticated investors are common investors (including investors with the lowest risk tolerance), who are further divided into 5 categories according to their risk tolerance level. The Investor Suitability Management Guidance listed the requirements and steps for identifying the risk tolerance and category of each investor, which shall be the first step to take in a fund-raising process when determining the product with corresponding risk level that such investor can subscribe to.

On November 8, 2019, the Supreme People's Court of the PRC issued the Notice by the Supreme People's Court of Issuing the Minutes of the National Courts' Civil and Commercial Trial Work Conference, or the Conference Minutes, which identifies the liability of sellers of financial products in respect of the trial of cases relating to disputes over protection of the rights and interests of financial consumers. According to the Conference Minutes, where an issuer or seller of a financial product fails to perform its suitability obligations, causing damages to any financial consumer in the course of purchasing the financial product, the financial consumer is entitled to compensations from either the issuer or the seller of the financial product, or, in accordance with Article 167 of the General Provisions of the Civil Law (the predecessor of the General Provisions of Civil Code of the PRC), from both the issuer and the seller. Further, the Conference Minutes also clearly states that if a financial service provider fails to follow the suitability principle, that is, to sell suitable products to suitable customers, causing damages to any financial consumer participating in high-risk investment activities after providing its financial services, the financial consumer may request the financial service provider to assume its liability for compensations.

On August 28, 2020, the CSRC issued the Supervision Measures on Distribution Institutions of Publicly-Raised Securities Investment Fund, or the Supervision Measures, which came into effect on October 1, 2020 and replaced the Fund Distribution Administrative Measures. The Supervision Measures set out various requirements on fund distribution institutions distributing publiclyraised securities investment funds as well as privately-raised securities investment funds, including registration, operational standards, internal control and risk management. Fund distribution institutions distributing publicly-raised securities investment funds are required to obtain a fund distribution license. The Supervision Measures provide that independent fund distribution institutions shall specialize in the distribution of publicly-raised securities investment funds and privately-raised securities investment funds, and no other business shall be engaged, except as otherwise prescribed by the CSRC. In addition, pursuant to the Provisions on the Implementation of the Supervision Measures on Distribution Institutions of Publicly-Raised Securities Investment Fund issued by the CSRC on August 28, 2020 and effective from October 1, 2020, an independent fund distribution institution engaging in the distribution of products other than publicly-raised securities investment funds and privately-raised securities investment funds shall, within two years from the implementation date of the Supervision Measures, complete the rectification, and during the rectification period, cut the scale of holdings of relevant products under distribution in an orderly manner and after the expiration of the rectification period, only provide services for existing shares held by relevant stock product investors.

### **Regulations on Microloan Business**

The Guidance on the Pilot Establishment of Microloan Companies, jointly promulgated by the China Banking Regulatory Commission, or the CBRC, and the PBOC on May 4, 2008, allows provincial governments to approve the establishment of microloan companies on a trial basis. This guidance set the basic principles and requirements to set up microloan company, which requires that the registered capital shall be fully paid in and that the capital from one individual, entity or other association (including the capital from affiliates) shall not exceed 10% of the total registered capital.

On October 10, 2008, the People's Government of Anhui Province promulgated the Pilot Administrative Measures (for Trial implementation) on Microloan Company in Anhui, and on May 18, 2009, the Anhui Government promulgated the Interim Regulations on the Supervision and Administration of Microloan Business of Anhui Province. According to such measures and regulations, a microloan company is not allowed to accept public deposits. The major sources of funds of a microloan company shall be the capital paid in by shareholders, donated capital and the capital borrowed from a maximum of two banking financial institutions. The balance of the capital borrowed from banking financial institutions shall not exceed 50% of the net capital. When applying for the establishment of a microloan company, the shareholding percentage of the founding shareholder shall not exceed 20% in principle, and the capital contribution from one individual, entity or other association (including the capital from affiliates) to a company in this business may not exceed 10% of the company's total registered capital. In addition, the total amount of loans of the same borrower shall not exceed 5% of the registered capital of the microloan company. On October 24, 2011, the government of Anhui Province published the Opinions of Finance Office of Anhui Province on Promoting the Standardized Development of Microloan Companies across Anhui Province, or the Anhui Microloan Company Development Notice, which explicitly states that microloan companies cannot raise money through authorized loans, and cannot receive public deposits. The Anhui Microloan Company Development Notice relaxes the restrictions on the equity proportion of microloan companies, according to which, when applying for the establishment of a microloan company, the shareholding percentage of the founding shareholder shall not exceed 35% in principle, the shareholding percentage of the founding shareholder and its affiliated shareholder shall not exceed 50% and the capital contribution from the other affiliated shareholders of the company may not exceed 30% of the company's total registered capital.

The Notice on Regulation and Renovation of the Cash Loan Business promulgated on December 1, 2017 and the Implementation Plan for Renovation of the Risk of Online Microloan Business for Microloan Company issued on December 8, 2017 (collectively, the "Microloan Renovation Plan") set forth the requirements for cash loan or online loan making. The previous practice such as loan without prescribed usage, extensive borrowing from third parties or public deposits to carry out lending business, transfer or sell of the credit assets through online platform or local exchange is expressly prohibited. In addition, the Notice on Regulation and Renovation of the Cash Loan Business prescribed that engaging credit asset transfer or ABS business through Internet finance is prohibited. Further, it provides that the capital from credit asset transfer or ABS business shall be counted together with capital from other financing methods of microloan company, and the total amount of capital shall not exceed the prescribed percentage of a microloan company's net asset in the Microloan Renovation Plan. On July 23, 2019, the Opinions on Illegal Lending, jointly promulgated by the Supreme People's Court, the Supreme People's Procuratorate, the Ministry of Public Security, and the Ministry of Justice and became effective on October 21, 2019, provides rules on the supervision of and punishment for illegal lending, including (i) regularly granting loans to the public for profits in violation of the provisions issued by the state, without the approval of the regulatory authorities, or beyond the scope of business, (ii) granting illegal loans as stipulated in (i) under circumstances where the annual interest rate of the loan exceeds 36%; and (iii) debt-collection by means of violence.

On September 7, 2020, the CBIRC issued the Notice of the General Office of the CBIRC on Strengthening Regulation on Microloan Companies, or the Microloan Companies Notice. The Microloan Companies Notice requires microloan companies to primarily engage in loan business and limits the amount of debt they can borrow. Specifically, the balance of funds borrowed from banks, shareholders and through other non-standard financings should not exceed microloan companies' net assets and the balance of debt raised via issuance of bonds, asset-backed securities and other standard debt instruments should not exceed four times the microloan companies' net assets. The Microloan Companies Notice also sets out requirements on various aspects of microloan companies' business operations, including credit concentration, use of loan proceeds, territorial scope, interests rate and prohibited activities. In particular, microloan companies should strengthen funds management and improve credit process, including pre-loan approval check, loan approval review and post-loan monitoring, separation of loan application investigation and approval, and loan classification. Additionally, microloan companies are required to improve various practices, such as loan collection process, information disclosure, and customer data safekeeping and cooperate in regulatory reviews.

#### **Regulations on Internet Financial Services**

Due to the relatively short history of the Internet financial service industry in China, the PRC government has not adopted a clear regulatory framework governing the industry. There are ad hoc laws and regulations applicable to elements of Internet financial service-related businesses, such as laws and regulations governing value-added telecommunication services.

On July 14, 2015, the PBOC together with nine other PRC regulatory agencies jointly issued a series of policy measures applicable to Internet financial services titled the Guidelines on Promoting the Healthy Development of Internet Finance, or the Guidelines. On April 12, 2016, the General Office of the PRC State Council issued the Implementation Plan for Special Rectification of Internet Financial Risks, or the Rectification Implementation Plan. The Guidelines introduced formally for the first time the regulatory framework and basic principles for Internet financial services industry in China as "law-abiding regulation, appropriate regulation, classified regulation, collaborative regulation and innovative regulation." The Guidelines further stated the definitions and basic principles for Internet financial services in the areas of Internet fund distribution and others.

The Guidelines also specified several basic rules for Internet financial services industry administration, such as: (i) any organization or individual that intends to set up a website to provide Internet financial services shall, in addition to going through relevant financial regulatory procedures as required, also undergo website record-filing procedures with telecommunications authorities pursuant to the law; (ii) unless otherwise specified, an industry player shall select qualified banking financial institutions as fund depository institutions to manage and oversee client funds, and manage client funds and its proprietary funds under separate accounts; and (iii) such industry player shall comply with basic rules of information disclosure, risk reminder and qualified investors, information security and anti-money laundering. The Rectification Implementation Plan further provides that: (i) the regulators will adopt the see-through way of supervision; and (ii) the non-financial institutions, or the enterprises which do not carry out financial business, shall not use the wordings, such as "exchange," "finance," "asset management," "wealth management," "fund," "fund management," "investment management," "equity investment fund," "online lending," "peer-to-peer," "equity crowd-funding," "Internet insurance," "payment" or the like, as their enterprise name or registered business. If the enterprise chooses to use the aforementioned word/words, the Administration of Industry and Commerce will inform the financial regulators.

### **Regulations Relating to Cyber Security**

On November 7, 2016, the Standing Committee of the National People's Congress, or the SCNPC, promulgated the Cyber Security Law of the People's Republic of China, or the Cyber Security Law, effective on June 1, 2017, to protect cyberspace security and order. Pursuant to the Cyber Security Law, any individual or organization using the network must comply with the PRC constitution and the applicable laws, follow the public order, respect social ethics, and must not endanger cyber security, or engage in activities by making use of the network that endanger the national security, honor or interests, or infringe on the fame, privacy, intellectual property or other legitimate rights and interests of others. The Cyber Security Law sets forth various security protection obligations for network operators, which are defined as "owners and administrators of networks and network service providers," including, among other obligations, complying with a series of requirements of tiered cyber protection systems, verifying users' real identities, localizing the personal information and important data gathered and produced by key information infrastructure operators during operations within the PRC and providing assistance and support to government authorities where necessary for protecting national security and investigating crimes.

On September 14, 2022, the CAC published a draft amendment to the Cyber Security Law for public comment (the "Draft Amendment") which was formulated to align the Cyber Security Law with several new laws that were released after the Cyber Security Law came into effect in June 2017, including the Administrative Punishment Law, the Data Security Law, and the Personal Information Protection Law, all of which were adopted or amended in 2021. The Draft Amendment mainly proposes revisions on legal responsibility to adjust the types and ranges of administrative penalties for violating the Cyber Security Law and to align them with other laws. Generally, the fines and penalties to be imposed by Chinese cyberspace regulators have been significantly increased and expanded.

On December 28, 2021, the CAC, together with certain other PRC governmental authorities, jointly released the Revised Cybersecurity Review Measures, which took effect on February 15, 2022. Pursuant to the Revised Cybersecurity Review Measures, operators of critical information infrastructure that intend to purchase network products and services, or online platform operators that conduct data processing activities, that affect or may affect national security must apply for a cybersecurity review. In addition, any online platform operator holding over one million users' individual information must apply for a cybersecurity review before listing abroad. The cybersecurity review will evaluate, among others, the risk of critical information infrastructure, core data, important data, or the risk of a large amount of personal information being influenced, controlled or maliciously used by foreign governments after going public, and cyber information security risk. The Revised Cybersecurity Review Measures set out certain general factors which would be the focus in assessing the national security risk during a cybersecurity review. However, the scope of network product or service or data processing activities that will or may affect national security is still unclear, and the PRC government authorities may have wide discretion in the interpretation and enforcement of these laws, rules and regulations.

Furthermore, on 14 November 2021, the CAC publicly solicited opinions on the Regulations on the Administration of Cyber Data Security (Draft for Comments), or the Draft Data Security Regulations. According to the Draft Data Security Regulations, data processors shall, in accordance with relevant state provisions, apply for cyber security review when carrying out the following activities:(i) the merger, reorganization or separation of Internet platform operators that have acquired a large number of data resources related to national security, economic development or public interests, which affects or may affect national security; (ii) data processors that handle the personal information of more than one million people intends to be listed abroad; (iii) the data processor intends to be listed in Hong Kong, which affects or may affect national security; (iv) other data processing activities that affect or may affect national security. However, substantial uncertainties exist with respect to its enactment timetable, interpretation and implementation of the Draft Data Security Regulations.

### **Regulations Relating to Internet Privacy**

In recent years, PRC government authorities have enacted laws and regulations on Internet use to protect personal information from any unauthorized disclosure. The Administrative Measures on Internet Information Services prohibit ICP service operators from insulting or slandering a third party or infringing upon the lawful rights and interests of a third party. Under the Several Provisions on Regulating the Market Order of Internet Information Services, issued by the MIIT on December 29, 2011, an ICP service operator may not collect any user's personal information or provide any such information to third parties without the consent of the user. An ICP service operator must expressly inform the users of the method, content and purpose of the collection and processing of such user's personal information and may only collect such information necessary for the provision of its services. An ICP service operator is also required to properly keep the user personal information, and in the case of any leak or potential leak of the user's personal information, the ICP service operator must take immediate remedial measures and, in severe circumstances, to make an immediate report to the telecommunications regulatory authority. In addition, pursuant to the Decision on Strengthening the Protection of Online Information issued by the SCNPC on December 28, 2012 and the Order for the Protection of Telecommunication and Internet User's Personal Information issued by the MIIT in July 2013, any collection and use of user's personal information must be subject to the consent of the users, abide by the principles of legality, rationality and necessity and be within the specified purposes, methods and scopes. An ICP service operator must also keep such information strictly confidential, and is further prohibited from divulging, tampering or destroying any such information, or selling or providing such information to other parties. Any violation of the above decision or order may subject the ICP service operator to warnings, fines, confiscation of illegal gains, revocation of licenses, cancelation of filings, closedown of websites or even criminal liabilities.

Furthermore, in June 2016, the CAC issued the Administrative Provisions on Mobile Internet Applications Information Services, which became effective on August 1, 2016, and was further amended and took effect on August 1, 2022, to further strengthen the regulation of the mobile application information services. Pursuant to these provisions, owners or operators of mobile Internet applications that provide information services are required to be responsible for information security management, establish and improve the protective mechanism for user information, observe the principles of legality, rightfulness, necessity and integrity, and expressly state the purpose, method and scope of, and obtain user consent to, the collection and use of users' personal information. In addition, the new Cyber Security Law also requires network operators to strictly keep users' personal information that they have collected confidential and to establish and improve their user information protective mechanisms.

On November 28, 2019, the Secretary Bureau of the Cyberspace Administration of China, the General Office of the MIIT, the General Office of the Ministry of Public Security and the General Office of the SAMR promulgated the Identification Method of Illegal Collection and Use of Personal Information Through App, which provides guidance for the regulatory authorities to identify the illegal collection and use of personal information through mobile apps, and for the app operators to conduct self-examination and self-correction and for other participants to voluntarily monitor compliance. On February 13, 2020, the PBOC issued Personal Financial Information Protection Technical Specification, which sets forth the security protection requirements, including the security technology requirements and security management requirements, for the collection, transmission, storage, use, deletion, destroying and other aspects of the personal financial information. On July 22, 2020, the MIIT issued the Notice on Carrying out Special Rectification Actions in Depth against the Infringement upon Users' Rights and Interests by Apps, the tasks of which includes rectification of (i) illegally collection and use of personal information of users by the APP and the SDK; (ii) conduct of setting up obstacles and frequently harassing users; (iii) cheating and misleading users; (iv) inadequate fulfillment of application distribution platforms' responsibilities. In addition, the SAMR and Standardization Administration issued the Standard of Information Security Technology-Personal Information Security Specification (2020 edition), which took effect on October 1, 2020. Pursuant to the standard, any entity or person who has the authority or right to determine the purposes for and methods of using or processing personal information are seen as a personal information controller. Such personal information controller is required to collect information in accordance with applicable laws, and except in certain specific events that are expressly exempted in the standard, to obtain the information provider's consent prior to collection of such data.

Pursuant to the Civil Code of the PRC which came into effect on January 1, 2021, the personal information of a natural person shall be protected by the law. Any organization or individual that needs to obtain personal information of others shall obtain such information legally and ensure the safety of such information, and shall not illegally collect, use, process or transmit personal information of others, or illegally purchase or sell, provide or make public personal information of others.

### Table of Contents

On August 20, 2021, the Standing Committee of the National People's Congress promulgated the PRC Personal Information Protection Law, or the PIPL, which became effective on November 1, 2021. Pursuant to the PIPL, personal information refers to the information related to an identified or identifiable individual recorded electronically or by other means, excluding the anonymized information, and processing of personal information includes among others, the collection, storage, use, handling, transmission, provision, disclosure, deletion of personal information. The PIPL explicitly sets forth the circumstances where it is allowed to process personal information, including (i) the consent from the individual has been obtained; (ii) it is necessary for the conclusion and performance of a contract under which an individual is a party, or it is necessary for human resource management in accordance with the labor related rules and regulations and the collective contracts formulated or concluded in accordance with laws; (iii) it is necessary to perform statutory duties or statutory obligations; (iv) it is necessary to respond to public health emergencies, or to protect the life, health and property safety of individuals in emergencies; (v) carrying out news reports, public opinion supervision and other acts for the public interest, and processing personal information within a reasonable scope; (vi) processing personal information disclosed by individuals or other legally disclosed personal information within a reasonable scope in accordance with this law; or (vii) other circumstances stipulated by laws and administrative regulations. In addition, this law emphasizes that individuals have the right to withdraw their consent to process their personal information, and the processors must not refuse to provide products or services on the grounds that the individuals do not agree to the processing of their personal information or withdraw their consent, unless processing of personal information is necessary for the provision of products or services. Before processing the personal information, the processors should truthfully, accurately and completely inform individuals of the following matters in a conspicuous manner and in clear and easy-to-understand language: (i) the name and contact information of the personal information processor; (ii) the purpose of processing personal information, processing method, type of personal information processed, and the retention period; (iii) methods and procedures for individuals to exercise their rights under this law; (iv) other matters that should be notified according to laws and administrative regulations. Furthermore, the law provides that personal information processors who use personal information to make automated decisions should ensure the transparency of decisionmaking and the fairness and impartiality of the results, and must not impose unreasonable differential treatment on individuals in terms of transaction prices and other transaction conditions.

In addition to the aforementioned general rules, the PIPL also introduces the rules for processing sensitive personal information, which refers to the personal information that, once leaked or illegally used, can easily lead to the infringement of the personal dignity of natural persons or harm personal and property safety, including biometrics, religious beliefs, specific identities, medical health, financial accounts, whereabouts and other information, as well as personal information of minors under the age of fourteen. Personal information processors can process sensitive personal information only if they have a specific purpose and sufficient necessity, and take strict protective measures. In addition, the law provides rules for cross-border provision of personal information. In particular, it is provided that the operators of critical information infrastructures and the personal information processors that process personal information up to the number prescribed by the national cyberspace administration shall store personal information collected and generated within the PRC. If it is really necessary to provide such personal information overseas, they shall pass the security assessment organized by the national cyberspace administration. Any processor in violation of this law may be subject to administrative penalties including rectifications, warnings, fines, confiscation of illegal gains, suspension of the apps illegally processing personal information or suspension of the relevant business, revocation of business operation permits or business licenses, civil liabilities or even criminal liabilities. The directly responsible personnel in charge and other directly responsible personnel may be imposed with fines and prohibited from serving as directors, supervisors, senior management personnel and personal information protection officers of related companies within a certain period of time.

#### **Regulations Relating to Data Cross-border Transfer**

On July 7, 2022, the CAC promulgated the Measures for the Security Assessment of Data Cross-border Transfer, or the Security Assessment Measures, which took effect on September 1, 2022 and requires that any data processor providing important data collected and generated during operations within the territory of the PRC or personal information that should be subject to security assessment according to law to an overseas recipient shall conduct security assessment. The Security Assessment Measures provides four circumstances, under any of which data processors shall, through the local cyberspace administration at the provincial level, apply to the national cyberspace administration for security assessment of data cross-border transfer. These circumstances include: (i) where the data to be transferred to an overseas recipient contain important data collected and generated by data processors; (ii) where the data to be transferred to an overseas recipient are personal information collected and generated by operators of critical information infrastructure or data processors processing over one million users' individual information; (iii) where the personal information of more than 100,000 people or sensitive personal information of more than 100,000 people or sensitive personal information of more than 10,000 people are transferred overseas accumulatively since January 1 of the previous year; or (iv) other circumstances under which security assessment of data cross-border transfer is required as prescribed by the national cyberspace administration.

On August 31, 2022, the CAC promulgated the first edition of the Guide to Applications for Security Assessment of Outbound Data Transfers, or the Security Assessment Guide. The Security Assessment Guide provides practical guidance to the implementation of the Security Assessment Measures. The Security Assessment Guide also reaffirms CAC's position that a cross-border data transfer out of mainland China includes where a data processor stores data collected or generated in its operations in mainland China to an overseas recipient, and where a data processor allows an overseas entity, organization, or individual to access, retrieve, download, or export data the data processor collects or generates and stores in mainland China.

On February 22, 2023, the CAC promulgated the Measures for Standard Contract for Outbound Data Transfer of Personal Information, or the Measures, which will come into effect on June 1, 2023. The Measures provide a transitional period of six months from the effective date for companies to take necessary measures to comply with the requirements. According to the Measures, in the cases where the personal information processor provides personal information abroad by concluding a standard contract, the contract shall be concluded in strict compliance with the form Standard Contract that is attached as an annex to the Measures. The Measures further provide that personal information processors may agree on other terms with overseas recipients, but they shall not conflict with the Standard Contract. According to the Measures, the personal information processor shall, within ten working days from the effective date of the standard contract, file with the local provincial cyberspace administration and submit the standard contract and personal information protection impact assessment report for record.

#### **Regulations on Labor Protection**

On June 29, 2007, the SCNPC promulgated the Labor Contract Law of the PRC, as amended on December 28, 2012, which formalizes employees' rights concerning employment contracts, overtime hours, layoffs and the role of trade unions and provides for specific standards and procedure for the termination of an employment contract. In addition, the Labor Contract Law requires the payment of a statutory severance pay upon the termination of an employment contract in most cases, including in cases of the expiration of a fixed-term employment contract. In addition, under the Regulations on Paid Annual Leave for Employees and its implementation rules, which became effective on January 1, 2008 and on September 18, 2008 respectively, employees are entitled to a paid vacation ranging from 5 to 15 days, depending on their length of service and to enjoy compensation of three times their regular salaries for each such vacation day in case such employees are deprived of such vacation time by employers, unless the employees waive such vacation days in writing.

Enterprises in China are required by PRC laws and regulations to participate in certain employee benefit plans, including social insurance funds, namely a pension plan, a medical insurance plan, an unemployment insurance plan, a work-related injury insurance plan and a maternity insurance plan, and a housing provident fund, and contribute to the plans or funds in amounts equal to certain percentages of salaries, including bonuses and allowances, of the employees as specified by the local government from time to time at locations where they operate their businesses or where they are located. According to the Social Insurance Law of the PRC, an employer that fails to make social insurance contributions may be ordered to pay the required contributions within a stipulated deadline and be subject to a late fee of 0.05% of the amount overdue per day from the original due date by the relevant authority. If the employer still fails to rectify the failure to make social insurance contributions by such stipulated deadline, it may be subject to a fine ranging from one to three times the amount overdue. According to the Regulations on Management of Housing Fund issued by the State Council on March 24, 2002, an enterprise that fails to make housing fund contributions may be ordered to rectify the noncompliance and pay the required contributions within a stipulated deadline; otherwise, an application may be made to a local court for compulsory enforcement.

# **Regulations on Tax**

# PRC Enterprise Income Tax

The PRC enterprise income tax is calculated based on the taxable income determined under the PRC laws and accounting standards. On March 16, 2007, the National People's Congress of China enacted Law of the PRC on Enterprise Income Tax, or the EIT Law, which became effective on January 1, 2008 and was revised on February 24, 2017 and December 29, 2018. On December 6, 2007, the State Council promulgated Implementing Regulations of the Enterprise Income Tax Law of the PRC, or the EIT Implementation Rules, which also became effective on January 1, 2008 and was further amended on April 23, 2019. The EIT Law imposes a uniform enterprise income tax rate of 25% on all domestic enterprises, including Foreign Investment Enterprises, or FIEs, unless they qualify for certain exceptions, and terminates most of the tax exemptions, reductions and preferential treatments available under previous tax laws and regulations.

Moreover, under the EIT Law, enterprises organized under the laws of jurisdictions outside China with their "de facto management bodies" located within China may be considered PRC resident enterprises and therefore subject to PRC enterprise income tax at the rate of 25% of their worldwide income. The EIT Implementation Rules define the term "de facto management body" as the management body that exercises full and substantial control and overall management over the business, productions, personnel, accounts and properties of an enterprise. In addition, the Circular Related to Relevant Issues on the Identification of a Chinese-Holding Enterprise Incorporated Overseas as a Resident Enterprise in accordance with the Actual Standards of Organizational Management issued by the State Administration of Taxation, or the SAT, on April 22, 2009 and amended on January 29, 2014, provides that a foreign enterprise controlled by a PRC enterprise or a PRC enterprise group will be classified as a "resident enterprise" with its "de facto management bodies" located within China if the following requirements are satisfied: (i) the senior management and core management departments in charge of its daily operations function mainly in the PRC; (ii) its financial and human resources decisions are subject to determination or approval by persons or bodies in the PRC; (iii) its major assets, accounting books, company seals and minutes and files of its board and shareholders' meetings are located or kept in the PRC; and (iv) not less than half of the enterprise's directors or senior management with voting rights reside in the PRC. Although the circular only applies to offshore enterprises controlled by PRC enterprises and not those controlled by PRC individuals or foreigners, the determining criteria set forth in the circular may reflect the SAT's general position on how the "de facto management body" test should be applied in determining the tax resident status of offshore enterprises, regardless of whether they are controlled by PRC enterprises, individuals or foreigners.

#### Value-added Tax

On March 23, 2016, the Ministry of Finance and the SAT jointly issued the Circular on the Pilot Program for Overall Implementation of the Collection of Value Added Tax Instead of Business Tax, or Circular 36, which took effect on May 1, 2016. Pursuant to the Circular 36, all companies operating in construction industry, real estate industry, finance industry, modern service industry or other industries which were required to pay business tax are required to pay value-added tax, or VAT, in lieu of business tax. The applicable VAT tax rates are 3%, 6%, 11%, and 17%, according to the Circular 36.

On December 21, 2016, the Notice on Clarification of Value-Added Tax Policies for Finance, Real Estate Development, Education Support Services, or Notice No. 140, was issued to explain the application of the Circular 36. According to Notice No. 140, for activities subject to value-added tax occurring in the course of asset management services, the manager of the asset management investment shall be the taxpayer. On December 30, 2016, the Tax Policy Division of the Ministry of Finance and the Goods and Services Tax Division of the SAT further explain several provisions in the Notice No. 140, stating that the asset management investments refer to the fund products, trust plans, and financial products managed by asset management service provider.

On June 30, 2017, the Ministry of Finance and the SAT jointly issued the Notice on Relevant Issues Regarding the Value Added Tax of the Asset Management Products, or Notice No.56, which clarifies the rate that shall apply to the asset management product. Notice No.56 further states that the tax for the taxable act before January 1, 2018 shall not be required to be paid and the notice itself has become effective since January 1, 2018. The Circular 36, Notice No.140 and Notice No.56 will influence the investment return of the investors of the asset management products. But the regulator has not clarified the detailed operation for the structured products and the influence on these products is hard to value at current stage.

In addition, on November 19, 2017, the State Council promulgated the Decisions on Abolishing the Provisional Regulations of the PRC on Business Tax and Amending the Provisional Regulations of the PRC on Value-added Tax, or the Order 691. According to the Provisional Regulations of the PRC on Value-added Tax and the Order 691, all enterprises and individuals engaged in the sale of goods, the provision of processing, repair and replacement services, sales of services, intangible assets, real property and the importation of goods within the territory of the PRC are the taxpayers of VAT. The VAT tax rates generally applicable are simplified as 17%, 11%, 6% and 0%, and the VAT tax rate applicable to the small-scale taxpayers is 3%. On April 4, 2018, the Ministry of Finance and the SAT jointly issued the Notice of the Ministry of Finance and the State Administration of Taxation on the Adjustment to VAT Rates and the Circular on Unifying the Criteria for Small-scale Value-added Tax Payers, which became effective on May 1, 2018. Pursuant to these circulars, the deduction rates of 17% and 11% applicable to the taxpayers who have VAT taxable sales activities or imported goods were adjusted to 16% and 10%, respectively. In addition, the small-scale VAT taxpayer are now defined as those whose annual sales are no more than RMB5 million.

On November 7, 2018, the Ministry of Finance and the SAT jointly issued the Circular on Policies on Enterprise Income Tax and Value-added Tax for Overseas Institutions Investing in the Domestic Bond Market, or Circular 108. Pursuant to the Circular 108, effective from November 7, 2018 to November 6, 2021, enterprise income tax and VAT shall be temporarily exempted on income from bond interests derived by overseas institutions from investments in domestic bond market. The scope of the aforesaid temporary exemption of enterprise income tax shall exclude bond interests derived by the institutions or establishments that are set up within China by overseas institutions if such income has an actual connection with the institutions or establishments. On March 20, 2019, the Ministry of Finance, SAT and General Administration of Customs issued the Announcement on Relevant Policies for Deepening Value-Added Tax Reform, or Circular 39, which became effective on April 1, 2019. Under the Circular 39, among others, (i) the applicable VAT rate of 16% for taxable sales or imported goods of a VAT general taxpayer, is adjusted to 13%, and the applicable VAT rate of 10% is adjusted to 9%; and (ii) the range for VAT input deduction is expanded by adding the domestic transport services, the applicable deduction rate for airline and railway tickets is 9% of ticket value, and 3% for the waterway and highway tickets; (iii) taxpayers of manufacturing and living service industries shall be allowed to add an extra 10% based on the offsetable input VAT for the current period for deduction of the tax payable from April 1, 2019 to December 31, 2022.

#### Dividend Withholding Tax

Pursuant to the EIT Law and the EIT Implementation Rules, dividends generated after January 1, 2008 and payable by a foreigninvested enterprise in China to its foreign investors are subject to a 10% withholding tax, unless any such foreign investor's jurisdiction of incorporation has a tax treaty with China that provides for a different withholding arrangement. We are a Cayman Islands holding company and the majority of our income may come from dividends we receive from our PRC subsidiaries directly or indirectly. Since there is no such tax treaty between China and the Cayman Islands, dividends we receive from our PRC subsidiaries will generally be subject to a 10% withholding tax.

Pursuant to the Arrangement between the Mainland China and the Hong Kong Special Administrative Region for the Avoidance of Double Taxation and Tax Evasion on Income, or the Tax Arrangement, where a Hong Kong resident enterprise which is considered a non-PRC tax resident enterprise directly holds at least 25% equity interests in a PRC enterprise, the withholding tax rate in respect of the payment of dividends by such PRC enterprise to such Hong Kong resident enterprise is reduced to 5% from a standard rate of 10%, subject to approval of the PRC local tax authority. Pursuant to the Notice of the SAT on the Issues concerning the Application of the Dividend Clauses of Tax Agreements, or SAT Circular 81, issued on February 20, 2009, a resident enterprise of the counter-party to such Tax Arrangement should meet the following conditions, among others, in order to enjoy the reduced withholding tax under the Tax Arrangement: (i) it must directly own the required percentage of equity interests and voting rights in such PRC resident enterprise; and (ii) it should directly own such percentage in the PRC resident enterprise anytime in the 12 months prior to receiving the dividends. There are also other conditions for enjoying such reduced withholding tax rate according to other relevant tax rules and regulations. Pursuant to the Administrative Measures for Non-Resident Taxpayer to Enjoy Treatments under Tax Treaties issued by the SAT, or SAT Circular 60, on August 27, 2015, which became effective on November 1, 2015, any non-resident taxpayer may be entitled to such reduced withholding tax rate automatically if such non-resident taxpayer satisfies the conditions prescribed in the relevant tax rules and regulations, and obtains the approvals required under the administrative measures described in the preceding sentence. The SAT issued the Announcement of State Taxation Administration on Promulgation of the Administrative Measures on Non-resident Taxpayers Enjoying Treaty Benefits, or SAT Circular 35, on October 14, 2019, which became effective on January 1, 2020. The SAT Circular 35 further simplified the procedures for enjoying treaty benefits and replaced the SAT Circular 60. According to the SAT Circular 35, no approvals from the tax authorities are required for a non-resident taxpayer to enjoy treaty benefits. Where a non-resident taxpayer self-assesses and concludes that it satisfies the criteria for claiming treaty benefits, it may enjoy treaty benefits at the time of tax declaration or at the time of withholding through the withholding agent, but it shall gather and retain the relevant materials as required for future inspection, and accept follow-up administration by the tax authorities. However, according to the SAT Circular 81, if the relevant tax authorities consider the transactions or arrangements we have are for the primary purpose of enjoying a favorable tax treatment, the relevant tax authorities may adjust the favorable withholding tax in the future.

On February 3, 2018, the SAT issued the Announcement of the SAT on Issues concerning the "Beneficial Owner" in Tax Treaties, which clarifies the interpretation of the beneficial ownership requirement in the dividends, interest and royalty articles of Chinese double tax agreements and provides a more flexible guidance to determine whether the applicant engages in substantive business activities.

On September 29, 2018, the Ministry of Finance, SAT, NDRC and MOFCOM jointly released the Notice on Expanding the Application Scope of Withholding Tax Deferral Treatment on Direct Reinvestments Made by Foreign Investors, or Circular 102, to further encourage foreign investments in China. According to the Circular 102, when certain conditions are met, increase of paid-in capital/capital reserve in the existing investee company by its foreign investor using its attributable/distributable profits is considered a direct equity investment and withholding tax deferral treatment may apply.

### U.S. Foreign Account Tax Compliance Act

Under Sections 1471 through 1474 of the Internal Revenue Code of 1986, as amended, commonly referred to as the Foreign Account Tax Compliance Act ("FATCA"), withholding at a rate of 30% will generally be required on certain U.S.-source payments made to certain non-U.S. entities (including investment funds and non-U.S. entities acting as intermediaries). In general, the 30% withholding tax applies to certain payments made to a non-U.S. entity unless (i) the non-U.S. entity is a "foreign financial institution" and the non-U.S. entity undertakes certain due diligence, reporting, withholding, and certification obligations, (ii) the non-U.S. entity is a "non-financial foreign entity" and the non-U.S. entity identifies certain of its U.S. investors or provides certification that it does not have any such investors, or (iii) the non-U.S. entity is otherwise exempt from FATCA. An intergovernmental agreement between the United States and another country may also modify these requirements. The Cayman Islands has entered into a Model 1 intergovernmental agreement with the United States, which gives effect to the automatic tax information exchange requirements of FATCA, and a similar intergovernmental agreement with the United Kingdom. We will be required to comply with the Cayman Islands Tax Information Authority Law (2014 Revision) (as amended) together with regulations and guidance notes made pursuant to such law that give effect to the intergovernmental agreements with the United States and the United Kingdom. We do not believe FATCA will have a material impact on its business or operations, but because FATCA is particularly complex and the intergovernmental agreement with the PRC, though agreed to in substance, has not been published, and PRC regulations or guidance notes have not been published, we cannot assure you that it will not be adversely affected by this legislation in the future.

# Common Reporting Standard

Similarly, the OECD has developed the CRS and modeled competent authority agreement to enable the multilateral and automatic exchange of financial account information, which has been adopted by many jurisdictions. CRS and its implementing legislations in China and Hong Kong require financial institutions to identify and report the tax residency and account details of non-resident customers to the relevant authorities in jurisdictions adhering to CRS.

On May 9, 2017, the SAT, Ministry of Finance, PBOC, CBRC, CSRC, and CIRC promulgated the Administrative Measures on Due Diligence Checks on Tax-related Information of Non-residents' Financial Accounts, or the CRS Due Diligence Measures, which requires that financial institutions shall register with the SAT official website and report the information in a timely manner. As the CRS Due Diligence Measures requires, the private fund in the form of limited partnership or limited liability company and its fund manager are defined as qualified financial institution; the foregoing private funds and fund managers and other qualified financial institutions prescribed in the CRS Due Diligence Measures shall comply with their obligations thereunder. Several subsidiaries of our company, as well as the private funds under our management, have complied with the CRS Due Diligence Measures and reported to the SAT as required. On September 6, 2018, the arrangements for the multilateral and automatic exchange of financial account information in September 2018, and many jurisdictions (including Hong Kong) have promised to implement the multilateral and automatic exchange of financial account information.

# **Regulations on Foreign Exchange**

Foreign exchange regulations in China are primarily governed by the following rules:

- Foreign Exchange Administration Rules (1996), most recently amende on August 5, 2008, or the Exchange Rules; and
- Administration Rules of the Settlement, Sale and Payment of Foreign Exchange (1996), or the Administration Rules.

Under the Exchange Rules, the Renminbi is convertible for current account items, including the distribution of dividends, interest and royalty payments, trade and service-related foreign exchange transactions. Conversion of Renminbi for capital account items, such as direct investment, loan, securities investment and repatriation of investment, however, is still subject to the approval of the SAFE.

Under the Administration Rules, FIEs may only buy, sell and/or remit foreign currencies at banks authorized to conduct foreign exchange business after providing valid commercial documents required and, in the case of capital account item transactions, obtaining approval from SAFE. Capital investments by FIEs outside of China are also subject to limitations, including approval by regulatory government bodies like the MOFCOM, SAFE and the NDRC or their local counterparts.

On May 11, 2013, SAFE promulgated the Circular on Printing and Distributing the Provisions on Foreign Exchange Administration over Domestic Direct Investment by Foreign Investors and the Supporting Documents, which specifies that the administration by SAFE or its local branches over direct investment by foreign investors in the PRC shall be conducted by way of registration. Institutions and individuals shall register with SAFE and/or its branches for their direct investment in the PRC. Banks shall process foreign exchange business relating to the direct investment in the PRC based on the registration information provided by SAFE and its branches.

On March 30, 2015, the SAFE issued the Circular of the State Administration of Foreign Exchange on Reforming the Management Approach regarding the Settlement of Foreign Exchange Capital of Foreign-invested Enterprises, or the SAFE Circular 19, which took effect and replaced previous regulations from June 1, 2015. Pursuant to SAFE Circular 19, up to 100% of foreign currency capital of a foreign-invested enterprise may be converted into RMB capital according to the actual operation of the enterprise within the business scope at its will and the RMB capital converted from foreign currency registered capital of a foreign-invested enterprise may be used for equity investments within the PRC provided that such usage shall fall into the business scope of the foreign-invested enterprise, which will be regarded as the reinvestment of foreign-invested enterprise. Although the SAFE Circular 19 allows for the use of RMB converted from the foreign currency-denominated capital for equity investments in the PRC, the restrictions continue to apply as to foreign- invested enterprises' use of the converted RMB for purposes beyond the business scope, for entrusted loans or for inter-company RMB loans. If the Consolidated Affiliated Entities require financial support from us or our wholly owned subsidiary in the future and we find it necessary to use foreign currency-denominated capital to provide such financial support, our ability to fund the Consolidated Affiliated Entities' operations will be subject to statutory limits and restrictions, including those described above. On June 9, 2016, the SAFE promulgated the Notice of the State Administration of Foreign Exchange on Reforming and Standardizing the Foreign Exchange Settlement Management Policy of Capital Account, or the SAFE Circular 16, which reiterates some of the rules set forth in Circular 19, but changes the prohibition against using RMB capital converted from foreign currency-denominated registered capital of a foreigninvested company to issue RMB entrusted loans to a prohibition against using such capital to issue loans to non-affiliated enterprises. In addition, the SAFE promulgated the Circular Regarding Further Promotion of the Facilitation of Cross-Border Trade and Investment on October 23, 2019, or the SAFE Circular 28, pursuant to which all foreign-invested enterprises can make equity investments in the PRC with their capital funds in accordance with laws and regulations. On April 10, 2020, the SAFE promulgated Notice of the SAFE on Optimizing Foreign Exchange Administration to Support the Development of Foreign-related Business, or the SAFE Circular 8, which took effect on the same date. According to the SAFE Circular 8, under the prerequisite of ensuring true and compliant use of funds and compliance with the prevailing administrative provisions on use of income under the capital account, enterprises which satisfy the criteria are allowed to use income under the capital account, such as capital funds, foreign debt and overseas listing, etc. for domestic payment, without prior provision of proof materials for veracity to the bank for each transaction.

On February 13, 2015, the SAFE promulgated the Notice of the State Administration of Foreign Exchange on Further Simplifying and Improving the Foreign Exchange Administration Policies on Direct Investments, or the SAFE Circular 13, which took effect on June 1, 2015 and was amended in December 2019. The SAFE Circular 13 specifies that the administrative examination and approval procedures with the SAFE or its local branches relating to the foreign exchange registration approval for domestic direct investments as well as overseas direct investments have been canceled, and qualified banks are delegated the power to directly conduct such foreign exchange registrations under the supervision of the SAFE or its local branches.

#### **Regulations on Dividend Distribution**

As the Foreign Investment Law came into effect on January 1, 2020 and replaced the Old FIE Laws, the principal regulations governing dividend distributions of wholly foreign-owned companies include the PRC Company Law, the EIT Law, and its implementation rules.

Under the current regulatory regime in the PRC, foreign-invested enterprises in the PRC may pay dividends only out of their retained earnings, if any, determined in accordance with PRC accounting standards and regulations. A PRC company is required to set aside as statutory reserve funds at least 10% of its after-tax profit, until the cumulative amount of such reserve funds reaches 50% of its registered capital unless laws regarding foreign investment provide otherwise. A PRC company shall not distribute any profits until any losses from prior fiscal years have been offset. Profits retained from prior fiscal years may be distributed together with distributable profits from the current fiscal year.

#### **Regulations on Offshore Investment by PRC Residents**

On July 4, 2014, the SAFE promulgated the Circular on Relevant Issues Concerning Foreign Exchange Administration on Domestic Residents' Offshore Investment, Financing and Round-Trip Investment via Special Purpose Vehicles, or the SAFE Circular 37, which terminated the Circular on Relevant Issues Concerning Foreign Exchange Administration on PRC Residents' Financing and Round-Trip Investment via Offshore Special Purpose Vehicles, or the SAFE Circular 75, and became effective on the same date. The SAFE Circular 37 and its detailed guidelines require PRC residents to register with the local branch of the SAFE before contributing their legally owned onshore or offshore assets or equity interests into any special purpose vehicle directly established, or indirectly controlled, by them for the purpose of investment or financing; and when there is (a) any change to the basic information of the SPV, such as any change relating to its individual PRC resident shareholders, name or operation period or (b) any material change, such as increase or decrease in the share capital held by its individual PRC resident shareholders, a share transfer or exchange of the shares in the SPV, or a merger or split of the SPV, the PRC resident must register such changes with the local branch of SAFE on a timely basis.

On February 13, 2015, the SAFE further enacted the SAFE Circular 13 which took effect on June 1, 2015 and was further amended on December 30, 2019. The SAFE Circular 13 has delegated to the qualified banks the authority to register all PRC residents or entities' investment and financing in special purpose vehicles pursuant to the SAFE Circular 37, except that those PRC residents who have failed to comply with SAFE Circular 37 will remain to fall into the jurisdiction of the local SAFE branch and must make their supplementary registration application with the local SAFE branch. In the event that a PRC shareholder holding interests in a special purpose vehicle fails to fulfill the required SAFE registration, the PRC subsidiaries of that special purpose vehicle may be prohibited from distributing profits to the offshore parent and from carrying out subsequent cross-border foreign exchange activities. In addition, the special purpose vehicle may be restricted in its ability to contribute additional capital into its PRC subsidiary. Moreover, failure to comply with various SAFE registration requirements described above would result in liability for foreign exchange evasion under PRC laws.

#### **Regulations on Stock Incentive Plans**

On December 25, 2006, the PBOC promulgated the Administrative Measures of Foreign Exchange Matters for Individuals, setting forth the respective requirements for foreign exchange transactions by individuals (both PRC or non-PRC citizens) under either the current account or the capital account. On January 5, 2007, the SAFE issued the Implementing Rules of the Administrative Measures for Personal Foreign Exchange, which, among other things, specified approval requirements for certain capital account transactions such as a PRC citizen's participation in the employee stock ownership plans or stock option plans of an overseas publicly-listed company. On February 15, 2012, the SAFE issued the Circular of the State Administration of Foreign Exchange on Issues Related to Foreign Exchange Administration in Domestic Individuals' Participation in Equity Incentive Plans of Companies Listed Abroad, or the Stock Incentive Plan Rules, which terminated the Operation Rules on the Foreign Exchange Administration of the Participation of Domestic Individuals in Overseas Listed Companies' Employee Stock Ownership Plans and Share Option Schemes issued by the SAFE on March 28, 2007. The purpose of the Stock Incentive Plan Rules is to regulate foreign exchange administration of PRC domestic individuals who participate in employee stock holding plans or stock option plans of overseas listed companies.

According to the Stock Incentive Plan Rules, if PRC "domestic individuals" (both PRC residents and non-PRC residents who reside in the PRC for a continuous period of not less than one year, excluding the foreign diplomatic personnel and representatives of international organizations) participate in any stock incentive plan of an overseas listed company, a PRC domestic qualified agent, which could be the PRC subsidiary of such overseas listed company, shall, among others things, file, on behalf of such individual, an application with the SAFE to conduct the SAFE registration with respect to such stock incentive plan, and obtain approval for an annual allowance with respect to the purchase of foreign exchange in connection with stock holding or stock option exercises. With the SAFE registration certificate for stock incentive plan, the PRC domestic qualified agent shall open a special foreign exchange account at a PRC domestic bank to hold the funds required in connection with the stock purchase or option exercise, any returned principal or profits upon sales of stock, any dividends issued upon the stock and any other income or expenditures approved by SAFE. Such PRC individuals' foreign exchange income received from the sale of stock and dividends distributed by the overseas listed company and any other income shall be fully remitted into a special foreign currency account opened and managed by the PRC domestic qualified agent before distribution to such individuals.

# Regulations on Securities Offering and Listing Outside of the PRC

On February 17, 2023, the CSRC promulgated a new set of regulations consists of the Trial Administrative Measures of Overseas Securities Offering and Listing by Domestic Companies, or the Trial Measures, and five supporting guidelines (collectively, the "Filing Measures"), which came into effect on March 31, 2023 to regulate overseas securities offering and listing activities by domestic companies either in direct or indirect form.

The Filing Measures apply to overseas securities offering or listing activities by domestic companies, the term "securities" under the Filing Measures refers to equity shares, depository receipts, corporate bonds convertible to equity shares and other equity securities. Both direct and indirect overseas securities offering or listing by domestic companies will be regulated, of which the former refers to securities offering or listing in an overseas market made by a joint-stock company incorporated domestically, and the latter refers to overseas offering or listing by a company in the name of an overseas incorporated entity, whereas the company's major business operations are located domestically and such offering and listing is based on the underlying equity, assets, earnings or other similar rights of a domestic company. According to the Filing Measures, any overseas offering or listing made by an issuer that meets both the following conditions will be determined as indirect: (i) 50% or more of the issuer's operating revenue, total profit, total assets or net assets as documented in its audited consolidated financial statements for the most recent accounting year is accounted for by domestic companies; and; (ii) the main parts of the issuer's business activities are conducted in the Chinese Mainland, or its main places of business are located in the Chinese Mainland. The determination as to whether or not an overseas offering and listing by domestic companies is indirect, shall be made on a substance-over-form basis.

Under the Filing Measures, a filing-based regulatory system would be implemented covering both direct and indirect overseas offering or listing. For an issuer applying to or having completed indirect overseas offering or listing, it shall designate a major domestic operating entity as the domestic responsible entity to submit the filing documents to the CSRC within 3 working days (i) after the application for overseas initial offering or listing is submitted; (ii) after the subsequent securities offerings in the same overseas market; and (iii) after the application for offering or listing or listing in other overseas markets. The CSRC would, within 20 working days if filing documents are complete and in compliance with the stipulated requirements, complete the filing and publish the filing information on the CSRC's official website. While for confidential filings of overseas offering and listing application documents, the designated filing entity may apply for an extension of the publication of such filing. The issuer shall report to the CSRC within 3 working days after the overseas offering and listing application documents become public. In addition, subsequent securities offerings of an issuer in the same overseas market where it has previously offered or listed securities shall be filed with the CSRC within 3 working days after the offering is completed.

Meanwhile, no overseas offering and listing shall be made under any of the following circumstances:(i) where such securities offering and listing is explicitly prohibited by provisions in laws, administrative regulations and relevant state rules; (ii) where the intended securities offering and listing may endanger national security as reviewed and determined by competent authorities under the State Council in accordance with law; (iii) where the domestic company intending to make the securities offering and listing, or its controlling shareholders and the actual controller, have committed crimes such as corruption, bribery, embezzlement, misappropriation of property or undermining the order of the socialist market economy during the latest three years;. (iv) where the domestic company intending to make the securities offering and listing and listing is suspected of committing crimes or major violations of laws and regulations, and is under investigation according to law, and no conclusion has yet been made thereof; (v) where there are material ownership disputes over equity held by the domestic company falls into the above circumstances, the domestic company shall postpone or terminate the intended overseas offering and listing, and report to the CSRC and competent authorities under the State Council in a timely manner.

If domestic companies fail to fulfill the above-mentioned filing procedures or offer and list in an overseas market against the prohibited circumstances, they would be warned and fined up to RMB10 million. The controlling shareholders and actual controllers of such domestic companies that organize or instruct the aforementioned violations would be fined up to RMB10 million and directly liable persons-in-charge and other directly liable persons would be each fined up to RMB 5 million.

On February 24, 2023, the CSRC, the National Administration of State Secrets Protection, the National Archives Administration of China and the MOF jointly promulgated the Provisions on Strengthening the Confidentiality and Archives Administration Related to Overseas Issuance and Listing of Securities by Domestic Enterprises, which came into effect on March 31, 2023, together with the Filing Measures, and replaced the Provisions on Strengthening Confidentiality and Archives Administration in Overseas Issuance and Listing of Securities issued in 2009. The provisions aim to develop a gatekeeping mechanism in provision of information by domestic enterprises to the relevant securities companies, securities service institutions, overseas regulatory authorities or other entity or individual, so as to prevent sensitive information from leakage and prescribe protective protocols for any residual sensitive information that still has to be provided. The provisions apply to both domestic issuer applying to or having completed direct overseas offering or listing and domestic operating entity of the issuer applying to or having completed indirect overseas offering or listing.

### **U.S. Foreign Account Tax Compliance Act**

Under Sections 1471 through 1474 of the Internal Revenue Code of 1986, as amended, commonly referred to as the Foreign Account Tax Compliance Act, or FATCA, withholding at a rate of 30% will generally be required on certain non-U.S. entities (including investment funds and non-U.S. entities acting as intermediaries). In general, the 30% withholding tax applies to certain payments made to a non-U.S. entity unless (i) the non-U.S. entity is a "foreign financial institution" and the non-U.S. entity undertakes certain due diligence, reporting, withholding, and certification obligations, (ii) the non-U.S. entity is a "nonfinancial foreign entity" and the non-U.S. entity identifies certain of its U.S. investors or provides certification that it does not have any such investors, or (iii) the non-U.S. entity is otherwise exempt from FATCA. An intergovernmental agreement between the United States and another country may also modify these requirements. The Cayman Islands has entered into a Model 1 intergovernmental agreement with the United States, which gives effect to the automatic tax information exchange requirements of FATCA, and a similar intergovernmental agreement with the United Kingdom. We will be required to comply with the Cayman Islands Tax Information Authority Act (As Revised) together with regulations and guidance notes made pursuant to such law that give effect to the intergovernmental agreements with the United States and the United Kingdom.

# **Regulations in Hong Kong**

### Securities and Futures Ordinance (Cap. 571 of the Laws of Hong Kong), or SFO

Licensed entities that conduct regulated activities within the meaning of the SFO in Hong Kong are regulated by the Hong Kong Securities Futures Commission ("SFC"), a statutory body independent from the government of Hong Kong to regulate Hong Kong's securities and futures markets. It is funded mainly by transaction levies and licensing fees.

Under the SFO, any corporation carrying on one or more regulated activities must apply to the SFC for a license in respect of the regulated activities that they plan to carry on, and any individual who carries on one or more regulated activities on behalf of a licensed corporation is also required to apply for approval as a "licensed representative" accredited to that corporation.

Noah HK, our wholly owned subsidiary, was licensed with the SFC on January 4, 2012 to carry out Type 1 regulated activity (dealing in securities), Type 4 regulated activity (advising on securities) and Type 9 regulated activity (asset management). Noah HK serves as an offshore product and service center which offers wealth management and asset management services to professional investors as defined in the SFO. With the aforementioned licenses in place, Noah HK is able to provide investment advisory services and distribute, offer and manage investment products for our clients in Hong Kong.

Licensed entities are required to comply with the SFO, its sub-legislations and other relevant codes and guidelines including the (i) Code of Conduct for Persons Licensed by or Registered with the SFC ("Code of Conduct"), (ii) Guideline on Anti-Money Laundering and Counter-Financing of Terrorism ("Guideline on AML"), (iii) Management, Supervision and Internal Control Guidelines for Persons Licensed by or Registered with the SFC ("Internal Control Guideline"), (iv) Suggested Control Techniques and Procedures for Enhancing a Firm's Ability to Comply with the Securities and Futures (Client Securities) Rules and the Securities and Futures (Client Money) Rules ("Client Securities/Money Rules"), (v) the Fund Manager Code of Conduct ("FM Code of Conduct"), and (vi) suitability circulars/FAQs and other relevant regulatory requirements.

The Client Securities/Money Rules provide guidelines on the treatment of client assets and how they should be properly safeguarded. The Code of Conduct sets out the general conduct requirements for licensed persons and other regulatory expectations on topics such as know you client (KYC), diligence, responsibility of senior management and conflicts of interest. The Guideline on AML set outs the requirements and the standards on the subjects of anti-money laundering and counter-terrorist financing (AML/CTF) and practical guidance to assist licensed persons and their senior management in designing and implementing policies, procedures and controls in the relevant operational areas, taking into consideration their special circumstances so as to meet the relevant AML/CTF statutory and regulatory requirements.

The suitability circulars/FAQs outlines the general requirements and factors to be considered when providing investment advices to client.

The FM Code of Conduct sets out conduct requirements for licensed persons whose business involves the discretionary management of collective investment schemes and/or discretionary accounts.

### Insurance Ordinance (Cap. 41 of the Laws of Hong Kong)

Noah Insurance was validly registered with The Hong Kong Confederation of Insurance Brokers (a former self-regulatory organization for insurance brokers approved by the Office of the Commissioner of Insurance) as an authorized insurance broker from 2014 until the commencement of the new regulatory regime for insurance intermediaries on 23 September 2019 on which date the Insurance Authority (IA) took over from relevant self-regulatory organizations all aspects of the regulation of insurance intermediaries in Hong Kong pursuant to the Insurance Ordinance (Cap. 41). Under the new regulatory regime, Noah Insurance is deemed to be a licensed insurance intermediary as a licensed insurance broker company for a period of 3 years from the commencement of the new regime unless the licence is revoked in accordance with the Insurance Ordinance. Noah Insurance is permitted to carry on the Long Term Business (excluding linked long term) within the meaning of the Insurance Ordinance. As an insurance broker, Noah Insurance must comply with the minimum requirements specified in the guideline issued pursuant to the Insurance by IA.

# Trustee Ordinance (Cap. 29 of the Laws of Hong Kong)

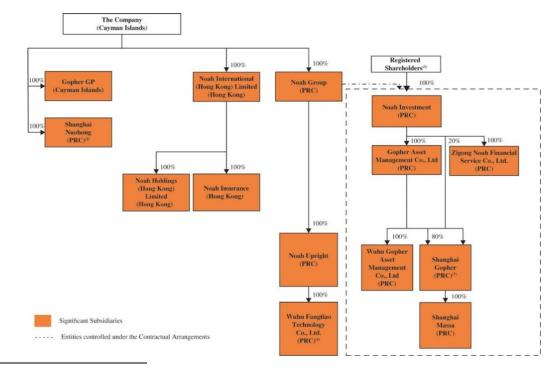
ARK Trust (Hong Kong) Limited has complied with the requirements of section 77 of the Trustee Ordinance and has been registered as a trust company under section 78(1) of the Trustee Ordinance since 2014. Accordingly, ARK Trust (Hong Kong) Limited may act as trustee in accordance with the Trustee Ordinance.83

# C. Organizational Structure

We are an exempted company incorporated with limited liability under the laws of the Cayman Islands with major subsidiaries and Consolidated Affiliated Entities in mainland China, Hong Kong, the United States and other jurisdictions. We mainly operate our business through the following significant subsidiaries and Consolidated Affiliated Entities, as of December 31, 2022:

	Date of Incorporation	Place of Incorporation	Percentage of Ownership
Noah Upright Fund Distribution Co., Ltd. (formerly known			
as Noah Upright (Shanghai) Fund Investment Consulting			100.0/
Co., Ltd.)	November 18, 2003	PRC	100 %
Shanghai Noah Investment (Group) Co., Ltd. (formerly			
known as Shanghai Noah Rongyao Investment Consulting			
Co., Ltd.)	August 24, 2007	PRC	100 %
Noah Insurance (Hong Kong) Limited	January 3, 2011	Hong Kong	100 %
Noah Holdings (Hong Kong) Limited	September 1, 2011	Hong Kong	100 %
Gopher Capital GP Limited	May 11, 2012	Cayman Islands	100 %
Zigong Noah Financial Service Co., Ltd.	October 22, 2012	PRC	100 %
Wuhu Fangtiao Technology Co., Ltd.	November 28, 2019	PRC	100 %
Shanghai Nuohong Real Estate Co., Ltd.	May 30, 2013	PRC	100 %
Noah International (Hong Kong) Limited	January 7, 2015	Hong Kong	100 %
Shanghai Noah Investment Management Co., Ltd.			Controlled under the
	August 26, 2005	PRC	Contractual Arrangement
Gopher Asset Management Co., Ltd.			Controlled under the
	February 9, 2012	PRC	Contractual Arrangement
Wuhu Gopher Asset Management Co., Ltd.			Controlled under the
	October 10, 2012	PRC	Contractual Arrangement
Shanghai Gopher Asset Management Co., Ltd.			Controlled under the
	December 14, 2012	PRC	Contractual Arrangement
Shanghai Gopher Massa Asset Management Co., Ltd.			Controlled under the
	June 29, 2015	PRC	Contractual Arrangement

Our corporate structure, for the purpose of reflecting Noah Holdings Limited and its relationship with its significant subsidiaries, as that term is defined under Section 1-02 of Regulation S-X under the Securities Act, as well as the Consolidated Affiliated Entities, is as follows:



Note:

- (1) The registered shareholders of Noah Investment consisted of (i) Ms. Jingbo Wang, (ii) Mr. Zhe Yin, (iii) Mr. Boquan He, (iv) Ms. Xinjun Zhang, (v) Ms. Yan Wei, and (vi) Ms. Qianghua Yan.
- (2) Our company indirectly held all the equity interests in Shanghai Nuohong through certain insignificant subsidiaries.
- (3) Wuhu Fangtiao Technology Co., Ltd. was indirectly held as to 100% by Noah Upright.
- (4) Shanghai Gopher was directly held as to 80% by Gopher Asset Management Co., Ltd. and indirectly held as to 20% by Noah Investment.

#### **Contractual Arrangements**

**Exclusive Option Agreement**. Pursuant to an exclusive option agreement entered into by the Registered Shareholders and Noah Group in September 2007, or the Exclusive Option Agreement, the Registered Shareholders granted Noah Group or its third-party designee an irrevocable and exclusive option to purchase all or part of their equity interests in Noah Investment when and to the extent permitted by PRC law. The purchase price shall be the higher of the minimum amount required by PRC law or an amount determined by Noah Group. Noah Group may exercise such option at any time and from time to time until it has acquired all equity interests of Noah Investment. During the term of this agreement, the shareholders of Noah Investment are prohibited from transferring their equity interests in Noah Investment to any third party, and Noah Investment is prohibited from declaring and paying any dividend without Noah Group's prior consent. The term of this exclusive option agreement is ten years and will be automatically renewed upon expiration of each ten-year period if there has been no objection by the parties thereunder. In June 2022, the Registered Shareholders have amended the Exclusive Option Agreement, will remain effective without subject to the consent of the parties thereunder until all of the equity interests held by the Registered Shareholders in Noah Investment have been transferred to Noah Group or its designee according to the terms and conditions thereunder.

**Exclusive Support Service Agreement**. Pursuant to an the exclusive support service agreement entered into by Noah Investment and Noah Group in September 2007, or the Exclusive Support Service Agreement, Noah Investment engages Noah Group as its exclusive technical and operational consultant to support Noah Investment's operational activities. Noah Group has agreed to provide certain support services to Noah Investment, including client management, technical and operational support and other services, for which Noah Investment has agreed to pay to Noah Group service fees determined based on actual services provided, which shall be the income of Noah Investment, less (i) expenses and costs, and (ii) the License Fee (as defined below). Noah Group is also obligated to grant Noah Investment licenses to use certain intellectual property rights, for which Noah Investment has agreed to pay license fees, or the License Fee, at the rates set by the board of Noah Group. The term of the Exclusive Support Service Agreement is ten years and will be automatically renewed upon expiration of each ten-year period if no objection by each party thereunder. In June 2022, Noah Investment and the Registered Shareholders have amended the Exclusive Support Service Agreement, removing the above ten year team and the automatic renewal arrangement, upon which the Exclusive Support Service Agreement will remain effective without subject to the consent of the parties thereunder until all of the equity interests held by the Registered Shareholders in Noah Investment have been transferred to Noah Group or its designee according to the Exclusive Option Agreement.

**Share Pledge Agreement**. Pursuant to the a share pledge agreement entered into by each of the Registered Shareholders and Noah Group in September 2007, or the Share Pledge Agreement, the Registered Shareholders pledged all of their equity interests in Noah Investment, or the Pledge Equity Interests, to Noah Group as collateral to secure their obligations under the Exclusive Option Agreement. and Noah Investment's obligations under the Exclusive Support Service Agreement. In the case that Noah Investment increases its registered capital upon prior written consent of Noah Group, the Pledge Equity Interests shall include all the additional equity interests subscribed by the Registered Shareholders in such capital increase. If Noah Investment or the Registered Shareholders breach any of their respective obligations under the Exclusive Support Service Agreement or the Exclusive Option Agreement, Noah Group, as the pledgee, will be entitled to certain rights, including being repaid in priority by the proceeds from auction or sale of the Pledge Equity Interests. The term of the share pledge is same as that of Exclusive Option Agreement. The share pledges under the Share Pledge Agreement have been registered with competent branches of the SAMR.

**Powers of Attorney**. Each of the Registered Shareholders of Noah Investment has executed a power of attorney in September 2007, or the Power of Attorney, respectively, to grant Noah Group or its designee the power of attorney to act on his or her behalf on all matters pertaining to Noah Investment and to exercise all of his or her rights as a shareholder of Noah Investment, including the right to attend shareholders meetings, appoint board members and senior management members, other voting rights and the right to transfer all or a part of his or her equity interests in Noah Investment. The Powers of Attorney shall remain irrevocable and effective during the period that the Registered Shareholders are shareholders of Noah Investment.

In the opinion of Zhong Lun Law Firm, our PRC legal counsel:

 the ownership structure of Noah Investment and Noah Group does not result in a violation of any applicable PRC laws and regulations currently in effect; and • the Contractual Arrangements among Noah Group, Noah Investment, and the Registered Shareholders governed by PRC laws are valid, legal and binding, and do not result in a violation of any applicable PRC laws or regulations currently in effect.

We have been advised by our PRC legal counsel that there are substantial uncertainties regarding the interpretation and application of current and future PRC laws and regulations, and accordingly, the PRC regulatory authorities or courts may take a view that is contrary to the above opinion of our PRC legal counsel. It is uncertain whether any other new PRC laws or regulations relating to contractual arrangements will be adopted or if adopted, what they would provide. If our corporate structure and the Contractual Arrangements are deemed by relevant regulatory authority or court to be illegal or invalid, either in whole or in part, we may lose control of the Consolidated Affiliated Entities and have to modify such structure to comply with regulatory requirements. However, there can be no assurance that we can achieve this without material disruption to our business. Further, if our corporate structure and the Contractual Arrangements are found to be in violation of any existing or future PRC laws or regulations, the relevant regulatory authority would have broad discretion to take action in dealing with the violation or failure, in which case, we could be subject to severe penalties, including being prohibited from continuing our operations or unwinding the Contractual Arrangements. See "Item 3. Key Information-D. Risk Factors-Risks Related to Corporate Structure-We are a Cayman Islands holding company primarily operating in China through our subsidiaries and Consolidated Affiliated Entities, including Noah Investment with which we have maintained Contractual Arrangements and its subsidiaries in the PRC. Investors thus are not purchasing, and may never directly hold, equity interests in the Consolidated Affiliated Entities. There are substantial uncertainties regarding the interpretation and application of current and future PRC laws, regulations, and rules relating to such agreements that establish the Contractual Arrangements for a portion of our China operations, including potential future actions by the PRC government, which could affect the enforceability of the Contractual Arrangements with Noah Investment and its subsidiaries and, consequently, significantly affect the financial condition and results of operations of our company. If the PRC government finds that such agreements do not comply with PRC laws, regulations, and rules, or if these laws, regulations, and rules or the interpretation thereof change in the future, we could be subject to severe penalties or be forced to relinquish our interests in Noah Investment and its subsidiaries or forfeit its rights under the Contractual Arrangements."

# D. Property, Plants and Equipment

Our principal executive offices are located in leased office space at Building 2, Changyang Valley, 1687 Changyang Road, Shanghai, which occupy approximately a total of 19,246 square meters. As of December 31, 2022, we owned a total of two properties, with one property for office premises in Suzhou and one property to be used for headquarters in Shanghai. The aggregate gross floor area of our owned properties is approximately 74,000 square meters. In May 2021, we purchased office premises with a gross floor area of approximately 72,000 square meters at 218, Shaohong Road, 1226 and 1256, South Shenbin Road, Minhang District, Shanghai, which will be used as our new headquarters. As of December 31, 2022, we also leased offices in Hong Kong (China), Taiwan (China), Silicon Valley, New York and Singapore, as well as leased offices for our service centers and headquarters across China. We consider these facilities to be suitable and adequate for current and anticipated management and operations of our business.

### Item 4A. Unresolved Staff Comments

Not applicable.

#### Item 5. Operating and Financial Review and Prospects

You should read the following discussion and analysis of our financial condition and results of operations in conjunction with our consolidated financial statements and the related notes included elsewhere in this annual report on Form 20-F. This discussion may contain forward-looking statements based upon current expectations that involve risks and uncertainties. Our actual results may differ materially from those anticipated in these forward-looking statements as a result of various factors, including those set forth under "Item 3. Key Information—D. Risk Factors" or in other parts of this annual report on Form 20-F.

### A. Operating Results

# Factors Affecting Our Results of Operations

Our business is affected by factors relating to general economic conditions and the HNW wealth management services industry in China and other jurisdictions in which we operate, including:

- Levels of individual investable financial assets and HNW population in China. We have benefited from the overall economic growth of China and the corresponding increased levels of individual investable financial assets and growing HNW population. The growth of HNW wealth management services industry depends on the continuation of these trends.
- *Client awareness of HNW wealth management services.* As Chinese HNW individuals become more sophisticated with respect to their investment strategies and utilizing the value-added services provided by wealth management providers, an increasing number of qualified and experienced wealth management service providers have focused on the development and innovation of investment products, which will further boost the development of the industry.
- Development of capital markets in China. Recent reforms in Chinese capital markets, including establishment of the Shanghai Stock Exchange Science and Technology Innovation Board, the Beijing Stock Exchange and registration-based IPO regime, provide greater exit opportunities for private equity investments. The opening-up to foreign investments also facilitates globalization of China's capital market and encourages more trading and investment activities. These developments have in turn driven an expansion in the supply of investment products, both of which has furthered the growth of the HNW wealth management services industry.
- Macroeconomics and secondary market. Changes in investment demand or investment preferences brought about by factors such as perceived or actual general economic conditions in China and globally, including but not limited to changes in interest rates, inflation and political uncertainty, or performance of the secondary market could affect demand of our clients for our investment products and our operating results. Furthermore, as a portion of our revenues come from performance-based fees earned by investment product partners, our performance is particularly sensitive to cycles in the secondary market as our investment products primarily consist of mutual fund products and private secondary products. An active and booming secondary market generally provides more exit opportunities for our investments, better investment returns for our clients and more performance-based fees for us.
- *Regulatory and policy changes.* The wealth management and asset management markets are subject to extensive governmental regulation and policy changes, which may have a material impact on our performance. In particular, in recent years, PRC regulatory authorities published a series of new rules that restrict the issuance of non-standardized credit products, which had a material impact on our product mix, and accordingly affected our revenue structure and operating performance. See "Item 3. Key Information—D. Risk Factors—Risks Related to Our Business—Because the laws and regulations governing the industries of wealth management, asset management and other businesses in China are developing and subject to further change, any failure to obtain or maintain requisite approvals, licenses or permits necessary to conduct our operations or any failure to comply with laws and regulations applicable to our business and services could harm our business."

While our business is influenced by general factors affecting our industry, our operating results are more directly affected by the following Company-specific factors:

• Our ability to expand our client base and enhance client loyalty. Our revenue growth has been driven primarily by the increasing number of clients we serve, especially core clients including diamond and black card clients, and the investment products we offer or distribute to these clients. We maintain and expand our client base primarily through our dedicated team of relationship managers and strategic client center. We strive to enhance our client loyalty by offering attractive investment products, smooth and convenient investment process, various online and offline investor education and other client events.

- Our ability to increase transaction value, AUM and service fee rates. We generate revenues from the transaction value of investment products we distribute and the AUM we manage. Our ability to maintain and increase our transaction value, AUM and service fee rates in turn depends on the following factors:
  - Our ability to enhance cooperation with product partners and investment partners. We rely on cooperation with our product partners and investment partners to provide investment products to our clients, and we generate a majority of our revenues from services fees paid by our product partners and investment partners. Our ability to collaborate with leading product partners and investment partners affects our ability to offer attractive products to our clients, maintain and increase our client base, grow our transaction value and AUM and obtain a resilient and favorable revenue structure. In addition, our continued success also depends on our ability to negotiate favorable service fee rates with our product partners and investment partners.
  - Our ability to grow our AUM and enhance the performance of investments managed by Gopher. We generate a substantial portion of revenue from our asset management business, which correspond directly to our domestic and overseas AUM, respectively. Our ability to grow our AUM depends on Gopher's investment performance. To the extent that Gopher's historical investment performance is not satisfactory, or that Gopher's future investment performance is perceived to worsen in either relative or absolute terms, the revenue and profitability of our asset management business will likely decline and our ability to grow existing funds and raise new funds in the future will likely be impaired.
  - *Our ability to optimize our product mix.* As a multi-asset allocator, our ability to adjust and transform our product mix due to evolving economic conditions, risk appetite of our clients and regulatory environment is vital to our business growth. We typically charge different fee rates for different kinds of products we distribute or manage, and our profitability could vary depending on the mix our product offerings.
- Our ability to innovate and effectively invest in technology. Our ability to innovate our products and value-added services
  and continue investing effectively in technology is key to improving our client experience and enhance client intention and
  loyalty. By investing in our technology platforms and fulfillment infrastructure cost-efficiently, we also strive to increase our
  operating efficiency, which also affects our results of operations.
- Our ability to manage risks. Our business operation exposes us to a number of risks, including economic fluctuations, unexpected legal or regulatory changes as well as risks related to our product partners and investment, investment portfolios of the products we distribute or offer, and other business counterparties. Our performance depends on our ability to foresee, identify and effectively manage these risks. In the event of any default or unsatisfactory performance of the investment products we distribute or offer, our performance may be negatively affected even if we do not guarantee the return of the investment products. We have developed various risk management and internal control policies and procedures tailored to the characteristics of our business operations. To manage our investments, we have also established and implemented treasury management policies and procedures. For details of our risk management and internal control policies, see "Item 4 Information on the Company- B Business Overview- Risk Management and Internal Control".
- Our ability to enhance efficiency and productivity. The growth of our business will result in substantial demands on our management, operational, technological, financial and other resources. Our ability to control cost and manage working capital is key to our success. Our ability to streamline our operational human resources and improve efficiency of our relationship managers is key to our success.
- Our ability to recruit and retain our relationship managers in our "Noah Triangles" solution service team. We rely on our relationship managers in our "Noah Triangles" solution service team to distribute investment products and provide asset allocation and comprehensive services to our clients, from which we derive substantially all of our revenues. Our ability to recruit and retain sufficient high quality relationship managers in our "Noah Triangles" solution service team in a cost-effective manner is crucial to our results of operation.

# Impact of COVID-19

The COVID-19 pandemic has caused an adverse impact on the Chinese and global economy, as well as the HNW wealth management services industry. Perceived or actual changes in investable assets and client confidence in the economy could reduce the demand for HNW wealth management service we provide and negatively impact our operating results. We have experienced decrease in total revenues generated from our overseas businesses and domestic value-added services as a result of the COVID-19 pandemic. Nevertheless, we achieved 30.1% and 21.5% year-over-year increases, respectively, in our total revenues and non-GAAP adjusted net income attributable to Noah's shareholders from 2020 to 2021. Following the outbreak of the COVID-19 pandemic, we have increased our investment in technology to develop online transactional and operational capabilities. We are currently able to complete substantially all of our transactions and investor education online. In 2021, our business operation had substantially returned to normal levels.

However in 2022, there has been an increasing number of COVID-19 cases, including the COVID-19 Delta and Omicron variant cases, in multiple cities in China. As a result, various measures, including travel restrictions and stay-at-home orders, have been reinstated and we may have to adjust various aspects of our operations. Any prolonged suspension of or slowdown in business operations and the instability of a workforce arising from any potential mandatory quarantine requirements may negatively affect our business, financial condition and results of operations. In addition, the highly-contagious Delta and Omicron variants of COVID-19 have caused authorities in various countries to reimpose restrictions such as mask mandates, curfews and prohibitions on large gatherings, which adversely affect the macro-economic environment and our busiesness. Our net revenue was decreased by 27.8% for the year ended December 31, 2022 compared with 2021.

Starting in the middle of December, 2022, there were series of measures to ease the control of COVID-19 announced and adopted nationwide, such as cancellation of mandatory quarantine requirements, curfews, prohibitions on large gatherings and travel bans, and macro-economic activity had substantially returned to normal levels.

There might be policy uncertainties surrounding COVID-19 in the future, and the extent to which the COVID-19 pandemic may adversely affect the macro-economic environment and our business, our results of operations and financial condition depends on the severity of the conditions and policies. We cannot assure you that we will be able to achieve the same level of total revenues and non-GAAP adjusted net income attributable to Noah's shareholders that we previously achieved in the future. See "Item 3. Key Information—D. Risk Factors—Risks Related to Our Business—We may face risks related to natural disasters, health epidemics and other outbreaks, which could significantly disrupt our operations."

### **Key Performance Indicators**

We utilize a set of non-financial and financial key performance indicators which our senior management reviews frequently. The review of these indicators facilitates timely evaluation of the performance of our business and effective communication of results and key decisions, allowing our business to react promptly to changing client demands and market conditions.

### Number of Clients

Our revenue growth has been driven primarily by (i) the increasing number of clients we serve, and (ii) the increasing number of our core clients including diamond and black card clients. For our wealth management business, we closely monitor the numbers of both our core clients and active clients as key operating metrics. For our asset management business, the majority of the AUM is sourced from our clients' investments, so the number of clients will also have an influence on this segment.

We assign each of our registered clients a relationship manager, and the number of new clients we may acquire is affected by the breadth of our coverage network. Leveraging our broad coverage network and efficient "Noah Triangle" solution service team, we expect to increase our capability to cultivate and serve new clients, which may result in an increase in the number of new registered and active clients. For details on the number of our clients, see "Item 4. Information on the Company—B. Business Overview—Our Clients."

### **Transaction Value**

Transaction value is an operating metric specifically related to our wealth management business. It refers to the aggregate value of the investment products we distribute in a given period, which in turn affects the amount of our revenue, primarily one-time commissions and recurring service fees. We provide to our clients four types of investment products that are originated and distributed in and outside of the PRC, (i) mutual fund products, (ii) private secondary products, (iii) private equity products, and (iv) other products we distribute, provide or manage but cannot be classified into any of the above product categories. The product type determines whether we can receive one-time commissions, recurring service fees and/or performance-based income. For most investment products, we are entitled to one-time commissions and recurring service fees shared by fund managers over the duration of the investment in the products, and, in some cases, performance-based income shared by fund managers when determined.

The table below sets out the aggregate transaction value of the different types of investment products that we distributed during the periods indicated:

	Year Ended December 31,							
	2020		2021		2022			
	RMB	%	RMB	%	RMB	US\$	%	
			(in millions,	except for p	ercentages)			
Product type								
Mutual fund products	37,981	40.1	37,169	38.2	44,726	6,485	63.6	
Private secondary products	35,162	37.1	37,776	38.9	11,516	1,670	16.4	
Private equity products	17,876 (1)	18.9	18,069	18.6	11,037	1,600	15.7	
Other products	3,717	3.9	4,189	4.3	3,001	435	4.3	
All products	94,736	100.0	97,203	100.0	70,280	10,190	100.0	

(1) Following the enactment of Supervision Measures in October 2020, we ceased offering domestic private equity products through our wealth management business, and we now provide domestic private equity products only through our asset management arm, Gopher, which forms funds and raises capital directly from our clients. In particular, in 2020, a total of RMB5.2 billion private equity products were offered by Gopher. The figures are included in the table for illustration and comparison purposes only.

Over the last three years, our product mix has evolved due to the economic and market cycles in China and the changing regulatory environment. From the third quarter of 2019, we ceased the offering of private credit products (classified in "other products" in the table above) and transitioned to offer more standardized public securities products. This decision was based on a combination of (i) our understanding and anticipation of the changing regulatory and market environment, and (ii) our commercial evaluation of the risks related to private credit products. Our transaction value increased by 2.6% from RMB94.7 billion in 2020 to RMB97.2 billion in 2021, primarily due to a slight increase in the distribution of private secondary products. Due to the volatility of macro environment and global secondary market in 2022, our transaction value decreased by 27.7% from RMB97.2 billion in 2021 to RMB70.3 billion in 2022.

### AUM

We measure the performance of our asset management business primarily through AUM. AUM determines the recurring service fees and performance-based income that we are able to collect over the life cycle of the investment products managed by us. Gopher's AUM were RMB152.8 billion, RMB156.0 billion and RMB157.1 billion (US\$22.8 billion) as of December 31, 2020, 2021 and 2022, respectively. Gopher's AUM increased from RMB152.8 billion as of December 31, 2020 to RMB156.0 billion as of December 31, 2021, primarily due to continued increase in our management of private equity assets, partially offset by voluntary redemption of credit and real estate assets. Gopher's AUM increased from RMB156.0 billion as of December 31, 2021 to RMB157.1 billion (US\$22.8 billion) as of December 31, 2022, primarily due to continued increase in our management of private equity assets.

For our asset management business, Gopher develops and manages alternative investments with underlying assets in China and overseas, denominated in Renminbi and foreign currencies, respectively. Historically, it developed and managed principally FoFs which invest in third-party managed funds, but it is also increasingly making direct investments in portfolio companies and co-investments with fund managers. Gopher also manages feeder funds that invest in certain single third-party managed master funds. Gopher focuses on the following categories of investments across different types of asset classes:

- private equity investments, including investments in the leading domestic and overseas private equity and venture capital funds through FoFs, feeder funds and S funds, as well as direct and co-investments in companies and projects with investment partners;
- public securities investments, mainly including target strategy funds, secondary market equity and bond FoF and MoM
  investments which are sub-advised by outside fund managers, direct investments in listed companies as well as U.S. Dollar
  cash management products managed by Gopher;
- real estate investments, including funds primarily investing in commercial real estate properties such as office buildings in China, as well as rental residential developments in the U.S., in the form of equity investments;
- multi-strategy investments that invest in different types of assets, such as stocks, bonds, real estate or cash to create a
  nimbler and broadly diversified portfolio. We use asset allocation principles to build multi-asset portfolios and multi or
  single family office accounts; and
- other investments, including funds investing in private credit related underlying products. We have substantially ceased these investments since the third quarter in 2019.

The table below summarizes our AUM and typical management fee rates chargeable by asset management services provided by Gopher for the last three years:

				As of l	December 3	81,			
		2020		_	2021		2022		
	Typical management fee rates	RMB	%	Typical management fee rates (in billions, ex	<u>RMB</u> cept for pe	% rcentages)	Typical management fee rates	RMB	%
Product type				, , , , , , , , , , , , , , , , , , ,	• •				
Private equity investments	0.5%-2.0%	117.7	77.0	0.5%-2.1%	130.9	83.9	0.5%-2.1%	133.1	84.7
Public securities investments	0.4%-1.4%	9.8	6.4	0.4%-1.7%	11.2	7.2	0.2%-1.8%	11.0	7.0
Real estate investments	0.5%-2.2%	12.7	8.3	0.5%-2.3%	6.6	4.3	0.5%-3.0%	6.8	4.3
Multi-strategies investments	0.6%-1.1%	7.1	4.6	0.6%-1.1%	5.9	3.8	0.5%-1.2%	4.8	3.1
Other investments <sup>[1]</sup>	0.1%-0.6%	5.5	3.7		1.4	0.8		1.4	0.9
All products		152.8	100.0		156.0	100.0		157.1	100.0

[1] Since the first quarter of 2021, we reclassified all remaining mezzanine financing products linked to corporate merger and acquisitions and buy outs from credit to private equity in the amount of RMB4.7 billion, considering its nature is more akin to equity than credit. We have also revised the comparative period presentation to conform to current period presentation

Except for public securities investments, all AUMs are booked at cost basis, and reflect no mark-to-market effect during the periods indicated.

Long-duration private equity investments represent an increasing portion of the total AUM, which we expect to help us receive more consistent revenue from recurring service fees. Private equity investments as a percentage of total AUM grew from 77.0% as of December 31, 2020 to 83.9% as of December 31, 2021, and further grew to 84.7% as of December 31, 2022, primarily due to the increasing demand for private equity investments as well as the accumulation effect for the strategy of fund investments with a long duration. Gopher has also been focusing on developing our co-investment and direct investment capabilities in recent years and expect such investments to increase in the future, further increasing the fee rate we could charge from clients.

From the third quarter of 2019, Gopher ceased the offering of private credit products and transitioned to offer more standardized public securities products. As a result, there was a decrease in the percentage of private credit products (classified in "other investments" in the table above) in Gopher's total AUM from 3.7% as of December 31, 2020 to 0.8% as of December 31, 2021, and remained stable at 0.9% as of December 31, 2022, while the percentage of public securities products in Gopher's total AUM increased from 6.4% as of December 31, 2020 to 7.2% as of December 31, 2021 and remained stable at 7.0% as of December 31, 2022.

For domestic real estate investments, Gopher has been strategically changed the investment strategy over the past few years, gradually shifting from residential real estate to commercial real estate domestically, due to the evolving risks and reward profile of these investments. Meanwhile, Gopher expanded its offshore real estate investments in the United States over the past few years, focusing on multi-family real estate investments.

In addition, over 75.0% of Gopher's AUM as of December 31, 2022 can generate performance-based income if the investment returns exceed certain thresholds, which are typically recorded when underlying investments are exited and monetized.

Furthermore, in response to client demands for more overseas investment opportunities, we are cooperating with more overseas partners in various asset classes and increased the amount of overseas investment. Our overseas AUM managed by Gopher GP were RMB25.2 billion, RMB28.4 billion and RMB31.5 billion (US\$4.6 billion), respectively, representing 14.8%, 16.5% and 20.2% of our total AUM for asset management business as of December 31, 2020, 2021 and 2022, respectively.

### **Components of Results of Operations**

### Revenues

We derive revenues from three business segments: wealth management, asset management and other services. We generate revenues primarily from:

#### Revenue from the Wealth Management Business

When a client purchases an investment product recommended by the wealth management branch, the client typically subscribes for a fund managed by the relevant product provider. In connection with the purchase, our wealth management branch is entitled to receive fees from the fund or product provider for services provided and derive revenue accordingly, which include:

- <u>from the fund, one-time commissions</u> for fund-raising services that the wealth management branch provides to the fund at the establishment of the fund;
- b. <u>from the fund, recurring service fees</u> for continuous portfolio management services provided to the fund over the duration of the fund, which is paid to us on a regular basis (typically quarterly, semi-annually or annually);
- c. in certain cases when we do not receive the recurring service fee from the fund in clause b., <u>from the product provider, a</u> <u>portion of the recurring service fees</u> received by the product provider from the fund for continuous portfolio management services provided, in connection with the product distribution agreement with the relevant product provider, which is paid to us over the duration of the fund on a regular basis (typically quarterly, semi-annually or annually); and
- d. in certain cases, <u>from the product provider, a portion of the performance-based income</u> received by the product provider for continuous portfolio management services provided from the fund, in connection with the product distribution agreement with the relevant product provider, which is based on the extent to which the fund's investment performance exceeds a certain threshold, which is also known as "carry".

We also earn one-time commissions from insurance companies by referring clients to purchase insurance products from them.

### Revenue from the Asset Management Business

When the investment product that the client purchases is offered by Gopher, Gopher is entitled to receive fees as the fund manager, and derive revenue accordingly, which include:

- a. <u>from the fund, one-time commissions</u>, when the investment product was primarily distributed directly by Gopher, instead of the wealth management branch, for fund-raising services provided to the fund. Most of Gopher products were distributed by the wealth management branch during the three years ended December 31, 2020, 2021 and 2022. Since the fourth quarter of 2020, as Gopher has been selling all of our domestic PE/VC investment products directly to comply with a new regulation<sup>1</sup>, one-time commissions in relation to such products are recognized as revenue from the asset management.
- b. from the fund, recurring service fees for fund management services provided to the fund;
- c. <u>from the fund, carry (as performance-based income)</u> for fund management services provided to the fund as an incentive for fund manager to achieve excess return, which is based on the extent to which the fund's investment performance exceeds a certain threshold; and

Gopher, as a proprietary product provider, enters into agreements on an arm's length basis with our wealth management branch for product distribution, and in accordance with such agreements, shares a portion of recurring service fees and performance-based income with the wealth management branch in certain cases. To the extent of recurring service fees and performance-based income are shared with the wealth management branch, such intra-group revenue are deducted from our consolidated statements of operations.

The above revenue model descriptions reflect the various contractual agreements for fee sharing among parties. The fees received by us are ultimately born by our clients, as when the client subscribes to the fund, the client agrees that the fund pays Noah's wealth management branch and/or the relevant product provider, including Gopher, for services provided to the fund.

The following table summarizes our revenues from both business segments:

	Wealth Management Segment	Asset management Segment
One-time commissions Recurring service fees	<ul> <li>From the fund</li> <li>For fund raising services of products distributed by Noah Upright</li> <li>From insurance companies</li> <li>For client referral services</li> <li>From the fund and/or product provider</li> <li>For portfolio management services provided</li> </ul>	<ul> <li>From the fund         <ul> <li>For fund raising services of products directly placed by Gopher</li> </ul> </li> <li>From the fund         <ul> <li>For fund management services and portfolio management services</li> </ul> </li> </ul>
Performance-based income	From the product provider	provided From the fund
	<ul> <li>For portfolio management services provided</li> </ul>	<ul> <li>For fund management services and portfolio management services provided</li> </ul>

<sup>1</sup> In accordance with the Supervision Measures which came into effect in October 2020, independent fund distribution institutions like Noah Upright shall not distribute privately-raised investment funds that invest in PE/VC products except as otherwise permitted by the CSRC, and shall specialize in the distribution of funds that invest in public securities. Licensed fund managers of privately-raised investment fund like Gopher are not subject to the Supervision Measures.

In addition, we also receive other service fees derived from (i) comprehensive financial services we provide in the wealth management segment, and (ii) other services segment:

- for wealth management: revenue generated from our investor education business and other comprehensive financial services we provide;
- for other services: service fees paid by clients for the lending business and other services we provide.

#### **Operating Costs and Expenses**

Our financial condition and operating results are directly affected by our operating cost and expenses, primarily consisting of (i) compensation and benefits, including salaries and commissions for our relationship managers, share-based compensation expenses, performance-based bonuses, and other employee salaries and bonuses, (ii) selling expenses, (iii) general and administrative expenses, (iv) provision for credit losses, and (v) other operating expenses, which are partially offset by the receipt of government subsidies. Our operating costs and expenses are primarily affected by several factors, including the number of our employees, rental expenses and certain non-cash charges.

### Compensation and Benefits

Compensation and benefits mainly include salaries and commissions for our relationship managers, salaries and bonuses for investment professionals and other employees, share-based compensation expenses for our employees and directors, and bonuses related to performance-based income. The number of our employees was 2,960, 3,148 and 2,884 as of December 31, 2020, 2021 and 2022, respectively. Considering the macro volatility, we implemented more strict cost control and improve opearating efficiency, our headcount was decreased by 8.4% from 2021. We anticipate to continue our investments in talent but will still closely monitor our headcount to maintain high operating efficiency.

In 2020, 2021 and 2022, we incurred relationship managers compensation of RMB614.0 million, RMB920.9 million and RMB497.1 million (US\$72.1 million), respectively, representing 18.6%, 21.5% and 16.0% of our net revenues in the same periods, respectively. As of December 31, 2020, 2021 and 2022, we had 1,231, 1,316 and 1,276 relationship managers, whose compensation typically comprises base salaries, quarterly bonuses, and year-end performance-based bonuses. We anticipate that the compensation and benefits of our relationship managers will continue to be a significant portion of our costs and expenses as we continue to rely on our relationship managers to distribute more investment products.

Share-based compensation expenses include grants and vesting of stock options and restricted shares to our employees and directors. We adopted two share incentive plans in 2008 and 2010, and replaced both with a new share incentive plan in 2017, which was terminated when our 2022 Share Incentive Plan was approved and adopted in December 2022. We expect to incur additional share-based compensation expenses relating to share options or restricted shares in the future as we plan to continue to grant share options or restricted shares to our employees and directors.

Share-based compensation expenses were included in compensation and benefits in 2020, 2021 and 2022. The following table sets forth our share-based compensation expenses both in absolute amounts and as a percentage of net revenues for the periods indicated:

	Years Ended December 31,							
	2020		2021		2022			
	RMB	%	RMB	%	RMB	US\$	%	
			(in thousand	ls, except for	percentages)	)		
Share options	21,837	0.7	18,081	0.4	24,726	3,585	0.8	
Restricted shares	37,952	1.1	32,956	0.8	17,574	2,584	0.6	
Total share-based compensation	59,789	1.8	51,037	1.2	42,300	6,133	1.4	

### Selling Expenses

Our selling expenses primarily include (i) expenses associated with the operations of service centers, such as rental expenses, and (ii) expenses for online and offline marketing activities. We operated service centers in 80, 84 and 75 cities in China as of December 31, 2020, 2021 and 2022, respectively.

### General and Administrative Expenses

Our general and administrative expenses primarily include rental and related expenses of our leased office spaces and professional service fees. The main items include rental expenses for our group and regional headquarters and offices, depreciation expenses and consulting expenses, among others.

### Provision for Credit Losses

Provision for credit losses represent net changes of the allowance for loan losses as well as other financial assets. Our provision for credit losses were recorded primarily in connection with the Camsing Incident and loan receivables.

### Other Operating Expenses

Our other operating expenses mainly include various expenses incurred directly in relation to our other service fees.

#### Government Subsidies

Government subsidies are cash subsidies received in the PRC from local governments as incentives for investing and operating in certain local districts. Such subsidies are used by us for general corporate purposes and are reflected as an offset to our operating costs and expenses.

### Taxation

#### The Cayman Islands

We are an exempted company incorporated in the Cayman Islands. Under the current laws of the Cayman Islands, we are not subject to income or capital gains tax. In addition, payments of capital or dividends in respect of our shares are not subject to withholding tax in the Cayman Islands. Gains derived from the disposal of our shares are not subject to Cayman Islands income or corporation tax. The Cayman Islands currently levies no taxes on individuals or corporations based upon profits, income, gains or appreciation and there is no taxation in the nature of inheritance tax, estate duty, or inheritance tax. There are no other taxes likely to be material to us levied by the government of the Cayman Islands except for stamp duties which may be applicable on instruments executed in, or brought within the jurisdiction of the Cayman Islands. There are no exchange control regulations or currency restrictions in the Cayman Islands.

### Hong Kong

Under the current Hong Kong Inland Revenue Ordinance, the first HK\$2 million of profits earned by the qualifying group entities incorporated in Hong Kong will be taxed at half the current tax rate (i.e. 8.25%) while the remaining profits will continue to be taxed at the existing 16.5% tax rate. The profits of group entities incorporated in Hong Kong not qualifying for the two-tiered profits tax rates regime will continue to be taxed at a flat rate of 16.5%. In addition, payments of dividends from Hong Kong subsidiaries to their shareholders are not subject to any Hong Kong withholding tax.



# PRC

On March 23, 2016, the Ministry of Finance and the State Administration of Taxation jointly issued the Circular on the Pilot Program for Overall Implementation of the Collection of Value Added Tax Instead of Business Tax, or Circular 36, which took effect on May 1, 2016. Pursuant to Circular 36, all companies operating in construction industry, real estate industry, finance industry, modern service industry or other industries which were required to pay business tax are required to pay value-added tax ("VAT"), in lieu of business tax.

Our PRC subsidiaries and the Consolidated Affiliated Entities are subject to VAT and related surcharges including urban maintenance and construction tax (with 1%, 5%, or 7% of VAT based on different locations), education surtax (3% of VAT), local education surtax (2% of VAT) and river-way management fee (1% of VAT) on the services provided in the PRC. As VAT liability is excluded when calculating net revenues, our net revenues are total revenues, net only of VAT related surcharges, which range from 7% to 13% of VAT liabilities. The VAT and related surcharges in the amounts of RMB18.9 million, RMB33.5 million and RMB28.5 million (US\$4.1 million) were deducted from our total revenues in 2020, 2021 and 2022, respectively.

According to Circular 36, applicable VAT rates include 3%, 6%, 11%, and 17%, and the applicable value-added rate for our PRC subsidiaries and the Consolidated Affiliated Entities is 6%. The VAT tax rates of 11% and 17% were reduced to 10% and 16%, respectively, from May 1, 2018 and to 9% and 13% from April 1, 2019.

In addition, our PRC subsidiaries and the Consolidated Affiliated Entities are subject to PRC enterprise income tax on their taxable income in accordance with the relevant PRC income tax laws with a uniform 25% enterprise income tax rate to both foreign-invested enterprises and domestic enterprises since January 1, 2008, except where a special preferential rate applies.

Under the EIT Law, enterprises that are established under the laws of foreign countries or regions and whose "de facto management bodies" are located within the PRC territory are considered PRC resident enterprises, and will be subject to the PRC enterprise income tax at the rate of 25% on their worldwide income. Under the EIT Implementation Rules, "de facto management bodies" are defined as the bodies that have full and substantial control and overall management over the manufacturing and business operations, personnel and human resources, finances and treasury, and acquisition and disposition of properties and other assets of an enterprise. See "Item 3. Key Information—D. Risk Factors—Risks Related to Doing Business in China—The dividends we receive from our PRC subsidiaries may be subject to PRC tax under the PRC Enterprise Income Tax Law, which would have a material adverse effect on our financial condition and results of operations. In addition, if we are classified as a PRC resident enterprise for PRC income tax purposes, such classification could result in unfavorable tax consequences to us and our non-PRC shareholders or ADS holders."

For more information on PRC tax regulations, see "Item 4. Information on the Company—B. Business Overview—Regulations in China—Regulations on Tax."

# **Financial Results**

The following table sets forth a summary of our consolidated results of operations for the periods indicated. The information should be read in conjunction with our consolidated financial statements and related notes included elsewhere in this annual report. The operating results in any period are not necessarily indicative of results that may be expected for any future period.

2020         2021         2022           RNB         RNB         RNB         USS           Revenues         (in thousands)         USS           Revenues from others:         0		Years Ended December 31,					
Revenues         Inthousands)         Inthousands)           Revenues from others:         0ne-time commissions         679,014         1,130,894         617,636         89,549           Recurring service fees         700,157         913,700         768,980         111,492           Performance-based income         180,529         391,903         184,048         26,684           Other service fees         196,151         161,982         223,441         32,396           Total revenues from others         1,755,851         2,598,479         1,794,105         260,121           Revenues from funds Gopher manages:         0ne-time commissions         129,823         140,522         63,809         9,251           Recuring service fees         1,230,042         1,195,309         1,145,435         166,072           Performance-based income         208,996         392,290         125,528         18,200           Total revenues from funds Gopher manages         1,568,861         1,728,121         1,334,772         193,523           Total revenues         3,305,826         4,293,094         3,100,372         449,511           Operating costs and expenses         (271,692)         (437,131)         (349,014)         (50,602)           General and administrative expenses<							
Revenues         679,014         1,130,894         617,636         89,549           Recurring service fees         700,157         913,700         768,980         111,492           Performance-based income         180,529         391,003         184,048         26,684           Other service fees         196,151         161,982         223,441         32,396           Total revenues from others         1,755,851         2,598,479         1,794,105         260,121           Revenues from funds Copher manages:         1,230,042         1,195,309         1,145,435         166,072           Performance-based income         208,996         392,290         125,528         18,200           Total revenues from funds Gopher manages         1,568,861         1,728,121         1,334,772         193,523           Total Revenues         3,324,712         4,326,600         3,128,877         453,644           Less: VAT related surcharges         (18,886)         (1,441,882)         (209,054)           Selling expenses         (271,679)         (333,101,0372         449,511           Operating costs and expenses         (271,879)         (333,211,034,914)         (50,002)           Gomensation and benefits         (1,504,012)         (2,168,880)         (1,414,882)		RMB			US\$		
One-time commissions         679,014         1,130,894         617,636         89,549           Recurring service fees         700,157         913,700         768,980         111,492           Performance-based income         180,529         391,903         184,048         26,684           Other service fees         196,151         161,982         223,441         32,396           Total revenues from others         1,755,881         2,598,479         1,794,105         260,121           Revenues from funds Gopher manages:         0         2,893,479         1,45,435         166,072           Performance-based income         208,996         392,230         1,45,435         166,072           Performance-based income         3,324,712         4,326,600         3,128,877         453,644           Less: VAT related surcharges         (1,504,012)         (1,344,812)         (209,054)         (449,511)           Operating costs and expenses:         0         (2,168,880)         (1,241,882)         (209,054)         (441,882)         (209,054)           Compensation and benefits         (1,504,012)         (437,131)         (349,014)         (50,062)         (443,118)         (71,692)         (437,131)         (349,014)         (50,063)         (16,768)         (12,959)	Revenues		(in thou	sandsj			
Recurring service fees         700,157         913,700         768,980         111,492           Performance-based income         180,529         391,903         184,048         26,684           Other service fees         196,151         161,982         223,441         32,396           Total revenues from others         1,755,851         2,598,479         1,794,105         260,121           Revenues from funds Gopher manages:         0         1,253,042         1,195,309         1,145,435         166,072           Performance-based income         208,996         392,220         125,528         18,200           Total revenues from funds Gopher manages         1,568,861         1,728,121         1,334,772         193,523           Total revenues from funds Gopher manages         (18,886)         (33,506)         (28,505)         (41,33)           Total revenues         3,305,826         4,293,094         3,100,372         449,511           Operating costs and expenses:         (271,692)         (437,131)         (349,014)         (50,002)           General and administrative expenses         (271,692)         (437,131)         (349,014)         (50,002)           General and administrative expenses         (271,879)         (38,321)         (235,319)         (34,118)     <	Revenues from others:						
Performance-based income         180,529         391,903         184,048         26,684           Other service fees         196,151         161,982         223,441         32,396           Total revenues from funds Gopher manages:         2,598,479         1,794,105         260,121           Revenues from funds Gopher manages:         140,522         63,809         9,251           Recurring service fees         1,230,042         1,195,309         1,145,435         166,072           Performance-based income         208,996         392,290         125,528         18,200           Total revenues from funds Gopher manages         1,568,861         1,728,121         1,334,772         193,523           Total Revenues         3,324,712         4,326,600         3,128,877         453,644           Less: VAI related surcharges         (18,886)         (1,441,882)         (209,054)           Selling expenses         (271,692)         (437,131)         (349,014)         (50,602)           General and administrative expenses         (271,692)         (383,321)         (235,319)         (34,118)           (Provision forl/ reversal of credit loses         (8,083)         (112,959)         424         61           Other operating expenses         (2,047,350)         (30,94,196) <td>One-time commissions</td> <td>679,014</td> <td>1,130,894</td> <td>617,636</td> <td>89,549</td>	One-time commissions	679,014	1,130,894	617,636	89,549		
$\begin{array}{ c c c c c c c c c c c c c c c c c c c$	Recurring service fees	700,157	913,700	768,980	111,492		
Total revenues from others         1,755,851         2,598,479         1,794,105         260,121           Revenues from funds Gopher manages:         129,823         140,522         63,809         9,251           Recurring service fees         1,230,042         1,195,309         1,145,435         166,072           Performance-based income         208,996         392,290         125,528         18,200           Total revenues from funds Gopher manages         1,756,861         1,728,121         1,334,772         193,523           Total revenues         3,324,712         4,326,600         3,128,877         453,644           Less: VAT related surcharges         (18,886)         (33,506)         (28,505)         (4,133)           Net Revenues         3,305,826         4,293,094         3,100,372         449,511           Operating costs and expenses:         (271,692)         (437,131)         (349,014)         (50,602)           General and administrative expenses         (271,692)         (437,131)         (349,014)         (50,602)           Government subsidies         113,356         115,933         129,521         18,779           Total operating costs and expenses         (2047,350)         (3,094,196)         (201,1923)         (291,102)           Income	Performance-based income	180,529	391,903	184,048	26,684		
Revenues from funds Gopher manages:         129,823         140,522         63,809         9,251           Recurring service fees         1,230,042         1,195,309         1,145,435         166,072           Performance-based income         208,996         392,290         125,528         18,200           Total revenues from funds Gopher manages         1,568,861         1,728,121         1,334,772         193,523           Total revenues         3,324,712         4,326,600         3,128,877         453,644           Less: VAT related surcharges         (18,886)         (33,506)         (28,505)         (4,133)           Net Revenues         3,305,826         4,293,094         3,100,372         449,511           Operating costs and expenses:         (271,692)         (437,131)         (349,014)         (50,602)           General and administrative expenses         (271,692)         (437,131)         (349,014)         (50,602)           General and administrative expenses         (2047,359)         (383,321)         (235,319)         (34,118)           (Provision for) reversal of credit losses         (8,083)         (112,959)         424         61           Other operating expenses         (2,047,350)         (3,094,196)         (2,011,923)         (291,702)	Other service fees	196,151	161,982	223,441	32,396		
One-time commissions         129,823         140,522         63,809         9,251           Recurring service fees         1,230,042         1,195,309         1,145,435         166,072           Performance-based income         208,996         392,290         125,528         18,200           Total revenues from funds Gopher manages         1,568,861         1,728,121         1,334,772         193,523           Total Revenues         3,324,712         4,326,600         3,128,877         453,644           Less: VAT related surcharges         (18,886)         (33,506)         (28,505)         (4,133)           Net Revenues         3,305,826         4,293,094         3,100,372         449,511           Operating costs and expenses:         (271,692)         (437,131)         (349,014)         (50,602)           General and administrative expenses         (277,879)         (383,321)         (235,319)         (34,118)           (Provision for/ reversal of credit losses         (8,083)         (112,959)         424         61           Other operating costs and expenses         (2,047,350)         (3,094,196)         (2,011,923)         (291,702)           Income from operations:         1,258,476         1,98,898         1,99,144         61         8,094	Total revenues from others	1,755,851	2,598,479	1,794,105	260,121		
Recurring service fees         1,230,042         1,195,309         1,145,435         166,072           Performance-based income         208,996         392,290         125,528         18,200           Total revenues from funds Gopher manages         1,568,861         1,728,121         1,334,772         193,523           Total Revenues         3,324,712         4,326,600         3,128,877         453,644           Less: VAT related surcharges         (18,886)         (33,506)         (28,505)         (4,133)           Net Revenues         3,305,826         4,293,094         3,100,372         449,511           Operating costs and expenses:         (271,692)         (437,131)         (349,014)         (50,602)           General and administrative expenses         (2,047,350)         (3,094,196)         (2,017,92)         146,118           Other operating costs and expenses         (2,047,350)         (3,094,196)         (2,011,923)         (29	Revenues from funds Gopher manages:						
$\begin{array}{ c c c c c c c c c c c c c c c c c c c$	One-time commissions	129,823	140,522	63,809	9,251		
Total revenues from funds Gopher manages       1,568,861       1,728,121       1,334,772       193,523         Total Revenues       3,324,712       4,326,600       3,128,877       453,644         Less: VAT related surcharges       (18,886)       (33,506)       (22,505)       (4,133)         Net Revenues       3,305,826       4,293,094       3,100,372       449,511         Operating costs and expenses:       (15,04,012)       (2,168,880)       (1,441,882)       (209,054)         Selling expenses       (271,692)       (437,131)       (349,014)       (50,602)         General and administrative expenses       (277,879)       (383,321)       (235,319)       (34,118)         (Provision for)/ reversal of credit losses       (8,083)       (112,959)       424       61         Other operating expenses       (99,040)       (107,844)       (115,653)       (16,768)         Government subsidies       113,356       115,939       129,521       18,779         Total operating costs and expenses):       1,258,476       1,198,898       1,088,449       157,809         Other income (expenses):       -       -       -       -       -       -       -       -       -       -       -       -       -       -	Recurring service fees	1,230,042	1,195,309	1,145,435	166,072		
Total Revenues       3,324,712       4,326,600       3,128,877       453,644         Less: VAT related surcharges       (18,886)       (33,506)       (28,505)       (4,133)         Net Revenues       3,305,826       4,293,094       3,100,372       449,511         Operating costs and expenses:       (1,504,012)       (2,168,880)       (1,441,882)       (209,054)         Selling expenses       (271,692)       (437,131)       (349,014)       (50,602)         General and administrative expenses       (277,879)       (383,321)       (235,319)       (34,118)         (Provision for)/ reversal of credit losses       (8,083)       (112,959)       424       61         Other operating expenses       (2,047,350)       (3,094,196)       (2,011,923)       (291,702)         Income from operations:       1,258,476       1,198,898       1,088,449       157,809         Other income (expenses):       -	Performance-based income	208,996	392,290	125,528	18,200		
Less: VAT related surcharges $(18,886)$ $(33,506)$ $(28,505)$ $(4,133)$ Net Revenues $3,305,826$ $4,293,094$ $3,100,372$ $449,511$ Operating costs and expenses: $(1504,012)$ $(2,168,880)$ $(1,441,882)$ $(209,054)$ Selling expenses $(271,692)$ $(437,131)$ $(349,014)$ $(50,602)$ General and administrative expenses $(277,879)$ $(383,321)$ $(225,319)$ $(34,118)$ (Provision for)/ reversal of credit losses $(8,083)$ $(112,959)$ $424$ $61$ Other operating expenses $(99,040)$ $(107,844)$ $(115,653)$ $(16,768)$ Government subsidies $113,356$ $115,939$ $129,521$ $18,779$ Total operating costs and expenses $(2,047,350)$ $(3,094,196)$ $(2,011,923)$ $(291,702)$ Income from operations: $1,258,476$ $1,198,898$ $1,088,449$ $157,809$ Other income (expenses): $(1828,907)$ $(19,908)$ $ -$ Interest income $67,317$ $71,866$ $61,416$ $8,904$ Investment (loss) income $(1,828,907)$ $(19,908)$ $ -$ Contingent legal expense $(1,843,795)$ $99,144$ $61,100$ $8,858$ (Loss) income before taxes and income from equity in affiliates $(585,319)$ $1,298,042$ $1,149,549$ $166,667$ Income trac expense $(258,460)$ $(239,940)$ $(267,108)$ $(38,727)$ Income from equity in affiliates $100,257$ $301,979$ $89,148$ $12,925$ <td>Total revenues from funds Gopher manages</td> <td>1,568,861</td> <td>1,728,121</td> <td>1,334,772</td> <td>193,523</td>	Total revenues from funds Gopher manages	1,568,861	1,728,121	1,334,772	193,523		
Net Revenues         3,305,826         4,293,094         3,100,372         449,511           Operating costs and expenses:         (1,504,012)         (2,168,880)         (1,441,882)         (209,054)           Selling expenses         (271,692)         (437,131)         (349,014)         (50,602)           General and administrative expenses         (277,879)         (383,321)         (235,319)         (34,118)           (Provision for)/ reversal of credit losses         (8,083)         (112,959)         424         61           Other operating expenses         (99,040)         (107,844)         (115,653)         (16,768)           Government subsidies         113,356         115,939         129,521         18,779           Total operating costs and expenses         (2,047,350)         (3,094,196)         (2,011,923)         (291,702)           Income from operations:         1,258,476         1,198,898         1,088,449         157,809           Other income (expenses):           (99,000)         (14,354)           Investment (loss) income         (86,369)         65,426         85,554         12,404           Settlement expenses         (1,828,007)         (19,908)             Contingent legal expense	Total Revenues	3,324,712	4,326,600	3,128,877	453,644		
$\begin{array}{ c c c c c c c c c c c c c c c c c c c$	Less: VAT related surcharges	(18,886)	(33,506)	(28,505)	(4,133)		
$\begin{array}{c} \mbox{Compensation and benefits} & (1,504,012) & (2,168,880) & (1,441,882) & (209,054) \\ \mbox{Selling expenses} & (271,692) & (437,131) & (349,014) & (50,602) \\ \mbox{General and administrative expenses} & (277,879) & (383,321) & (235,319) & (34,118) \\ \mbox{(Provision for)/ reversal of credit losses} & (8,083) & (112,959) & 424 & 61 \\ \mbox{Other operating expenses} & (99,040) & (107,844) & (115,653) & (16,768) \\ \mbox{Government subsidies} & 113,356 & 115,939 & 129,521 & 18,779 \\ \mbox{Total operating costs and expenses} & (2,047,350) & (3,094,196) & (2,011,923) & (291,702) \\ \mbox{Income from operations:} & 1,258,476 & 1,198,898 & 1,088,449 & 157,809 \\ \mbox{Other income} (expenses): & 1 \\ \mbox{Interest income} & 67,317 & 71,866 & 61,416 & 8,904 \\ \mbox{Investment (loss) income} & (86,369) & 65,426 & 85,554 & 12,404 \\ \mbox{Settlement expenses} & (1,828,907) & (19,908) & - & - \\ \mbox{Contingent legal expense} & (1,828,907) & (19,908) & - & - \\ \mbox{Contingent legal expense} & (1,843,795) & 99,144 & 61,100 & 8,858 \\ \mbox{(Loss) income before taxes and income from equity in affiliates} & (585,319) & 1,298,042 & 1,149,549 & 166,667 \\ \mbox{Income from equity in affiliates} & 100,257 & 301,979 & 89,148 & 12,925 \\ \mbox{Income (loss) attributable to non-controlling interests} & 1,703 & (8,050) & (4,982) & (722) \\ \mbox{Interest income} & (32,041,02) & (42,041,02) & (42,041,02) \\ \mbox{Interest income} & (1,00,057) & 301,979 & 89,148 & 12,925 & 0,000 \\ \mbox{Income from equity in affiliates} & 1,703 & (8,050) & (4,982) & (722) \\ \mbox{Income} & (1,00,057) & 301,979 & 89,148 & 12,925 & 0,000 \\ \mbox{Interest income} & (1,00,057) & 301,979 & 89,148 & 12,925 & 0,000 \\ \mbox{Interest income} & (743,522) & 1,306,081 & 971,589 & 140,865 \\ \mbox{Income} & (1,00,057) & 301,979 & 89,148 & 12,925 & 0,000 \\ \mbox{Income} & (1,00,051) & 301,979 & 89,148 & 12,925 & 0,000 \\ \mbox{Income} & (1,00,051) & 301,979 & 89,148 & 12,925 & 0,000 \\ \mbox{Income} & (1,00,051) & 301,979 & 89,148 & 12,925 & 0,000 \\ \mbox{Income} $	Net Revenues	3,305,826	4,293,094	3,100,372	449,511		
Selling expenses $(271,692)$ $(437,131)$ $(349,014)$ $(50,602)$ General and administrative expenses $(277,879)$ $(383,321)$ $(235,319)$ $(34,118)$ (Provision for)/ reversal of credit losses $(8,083)$ $(112,959)$ $424$ $61$ Other operating expenses $(99,040)$ $(107,844)$ $(115,653)$ $(16,768)$ Government subsidies $113,356$ $115,939$ $129,521$ $18,779$ Total operating costs and expenses $(2,047,350)$ $(3,094,196)$ $(2,011,923)$ $(291,702)$ Income from operations: $1,258,476$ $1,198,898$ $1,088,449$ $157,809$ Other income (expenses): $1,198,898$ $1,088,449$ $157,809$ Interest income $67,317$ $71,866$ $61,416$ $8,904$ Investment (loss) income $(86,369)$ $65,426$ $85,554$ $12,404$ Settlement expenses $(1,828,907)$ $(19,908)$ $ -$ Contingent legal expense $   (99,000)$ $(14,354)$ Other income (expense) $4,164$ $(18,240)$ $13,130$ $1,904$ Total other (expense) income $(1,843,795)$ $99,144$ $61,100$ $8,858$ (Loss) income before taxes and income from equity in affiliates $(258,460)$ $(293,940)$ $(267,108)$ $(38,727)$ Income from equity in affiliates $100,257$ $301,979$ $89,148$ $12,925$ Income from equity in affiliates $1,703$ $(8,050)$ $(4,982)$ $(722)$	Operating costs and expenses:				. <u></u>		
General and administrative expenses $(277,879)$ $(383,321)$ $(235,319)$ $(34,118)$ (Provision for)/ reversal of credit losses $(8,083)$ $(112,959)$ $424$ $61$ Other operating expenses $(99,040)$ $(107,844)$ $(115,653)$ $(16,768)$ Government subsidies $113,356$ $115,939$ $129,521$ $18,779$ Total operating costs and expenses $(2,047,350)$ $(3,094,196)$ $(2,011,923)$ $(291,702)$ Income from operations: $1,258,476$ $1,198,898$ $1,088,449$ $157,809$ Other income (expenses): $67,317$ $71,866$ $61,416$ $8,904$ Investment (loss) income $(86,369)$ $65,426$ $85,554$ $12,404$ Settlement expenses $(1,828,907)$ $(19,908)$ $ -$ Contingent legal expense $  (99,000)$ $(14,354)$ Other income (expense) $4,164$ $(18,240)$ $13,130$ $1,904$ Total other (expenses) income $(1,843,795)$ $99,144$ $61,100$ $8,858$ (Loss) income before taxes and income from equity in affiliates $(585,319)$ $1,298,042$ $1,149,549$ $166,667$ Income from equity in affiliates $100,257$ $301,979$ $89,148$ $12,925$ Net (loss) income $(743,522)$ $1,306,081$ $971,589$ $140,865$ Less: net income (loss) attributable to non-controlling interests $1,703$ $(8,050)$ $(4,982)$ $(722)$	Compensation and benefits	(1,504,012)	(2, 168, 880)	(1,441,882)	(209,054)		
$\begin{array}{c c c c c c c c c c c c c c c c c c c $	Selling expenses	(271,692)	(437,131)	(349,014)	(50,602)		
$\begin{array}{c c c c c c c c c c c c c c c c c c c $	General and administrative expenses	(277,879)	(383,321)	(235,319)	(34,118)		
Government subsidies $113,356$ $115,939$ $129,521$ $18,779$ Total operating costs and expenses $(2,047,350)$ $(3,094,196)$ $(2,011,923)$ $(291,702)$ Income from operations: $1,258,476$ $1,198,898$ $1,088,449$ $157,809$ Other income (expenses): $1,198,898$ $1,088,449$ $157,809$ Interest income $67,317$ $71,866$ $61,416$ $8,904$ Investment (loss) income $(86,369)$ $65,426$ $85,554$ $12,404$ Settlement expenses $(1,828,907)$ $(19,908)$ $ -$ Contingent legal expense $  (99,000)$ $(14,354)$ Other income (expense) $4,164$ $(18,240)$ $13,130$ $1,904$ Total other (expenses) income $(1,843,795)$ $99,144$ $61,100$ $8,858$ (Loss) income before taxes and income from equity in affiliates $(585,319)$ $1,298,042$ $1,149,549$ $166,667$ Income from equity in affiliates $100,257$ $301,979$ $89,148$ $12,925$ Net (loss) income $(743,522)$ $1,306,081$ $971,589$ $140,865$ Less: net income (loss) attributable to non-controlling interests $1,703$ $(8,050)$ $(4,982)$ $(722)$	(Provision for)/ reversal of credit losses	(8,083)	(112,959)	424	61		
Total operating costs and expenses $(2,047,350)$ $(3,094,196)$ $(2,011,923)$ $(291,702)$ Income from operations: $1,258,476$ $1,198,898$ $1,088,449$ $157,809$ Other income (expenses): $(67,317)$ $71,866$ $61,416$ $8,904$ Investment (loss) income $(86,369)$ $65,426$ $85,554$ $12,404$ Settlement expenses $(1,828,907)$ $(19,908)$ $ -$ Contingent legal expense $  (99,000)$ $(14,354)$ Other income (expenses) income $(1,843,795)$ $99,144$ $61,100$ $8,858$ (Loss) income before taxes and income from equity in affiliates $(258,460)$ $(293,940)$ $(267,108)$ $(38,727)$ Income from equity in affiliates $(100,257)$ $301,979$ $89,148$ $12,925$ Net (loss) income $(743,522)$ $1,306,081$ $971,589$ $140,865$ Less: net income (loss) attributable to non-controlling interests $1,703$ $(8,050)$ $(4,982)$ $(722)$	Other operating expenses	(99,040)	(107,844)	(115,653)	(16,768)		
Income from operations: $1,258,476$ $1,198,898$ $1,088,449$ $157,809$ Other income (expenses): $67,317$ $71,866$ $61,416$ $8,904$ Interest income $67,317$ $71,866$ $61,416$ $8,904$ Investment (loss) income $(86,369)$ $65,426$ $85,554$ $12,404$ Settlement expenses $(1,828,907)$ $(19,908)$ $ -$ Contingent legal expense $  (99,000)$ $(14,354)$ Other income (expense) $4,164$ $(18,240)$ $13,130$ $1,904$ Total other (expenses) income $(1,843,795)$ $99,144$ $61,100$ $8,858$ (Loss) income before taxes and income from equity in affiliates $(585,319)$ $1,298,042$ $1,149,549$ $166,667$ Income from equity in affiliates $100,257$ $301,979$ $89,148$ $12,925$ Net (loss) income $(743,522)$ $1,306,081$ $971,589$ $140,865$ Less: net income (loss) attributable to non-controlling interests $1,703$ $(8,050)$ $(4,982)$ $(722)$	Government subsidies	113,356	115,939	129,521	18,779		
Other income (expenses): Interest income $67,317$ $71,866$ $61,416$ $8,904$ Investment (loss) income(86,369) $65,426$ $85,554$ $12,404$ Settlement expenses(1,828,907)(19,908) $ -$ Contingent legal expense $ -$ (99,000)(14,354)Other income (expense) $4,164$ (18,240) $13,130$ $1,904$ Total other (expenses) income(1,843,795)99,144 $61,100$ $8,858$ (Loss) income before taxes and income from equity in affiliates(585,319) $1,298,042$ $1,149,549$ $166,667$ Income from equity in affiliates(258,460)(293,940)(267,108) $(38,727)$ Income from equity in affiliates $100,257$ $301,979$ $89,148$ $12,925$ Net (loss) income(743,522) $1,306,081$ $971,589$ $140,865$ Less: net income (loss) attributable to non-controlling interests $1,703$ (8,050)(4,982)(722)	Total operating costs and expenses	(2,047,350)	(3,094,196)	(2,011,923)	(291,702)		
Interest income $67,317$ $71,866$ $61,416$ $8,904$ Investment (loss) income(86,369) $65,426$ $85,554$ $12,404$ Settlement expenses(1,828,907)(19,908)Contingent legal expense(99,000)(14,354)Other income (expense) $4,164$ (18,240) $13,130$ $1,904$ Total other (expenses) income(1,843,795)99,144 $61,100$ $8,858$ (Loss) income before taxes and income from equity in affiliates(585,319) $1,298,042$ $1,149,549$ $166,667$ Income tax expense(258,460)(293,940)(267,108) $(38,727)$ Income from equity in affiliates $100,257$ $301,979$ $89,148$ $12,925$ Net (loss) income(743,522) $1,306,081$ $971,589$ $140,865$ Less: net income (loss) attributable to non-controlling interests $1,703$ (8,050)(4,982)(722)	Income from operations:	1,258,476	1,198,898	1,088,449	157,809		
Interest income $67,317$ $71,866$ $61,416$ $8,904$ Investment (loss) income(86,369) $65,426$ $85,554$ $12,404$ Settlement expenses(1,828,907)(19,908)Contingent legal expense(99,000)(14,354)Other income (expense) $4,164$ (18,240) $13,130$ $1,904$ Total other (expenses) income(1,843,795)99,144 $61,100$ $8,858$ (Loss) income before taxes and income from equity in affiliates(585,319) $1,298,042$ $1,149,549$ $166,667$ Income tax expense(258,460)(293,940)(267,108) $(38,727)$ Income from equity in affiliates $100,257$ $301,979$ $89,148$ $12,925$ Net (loss) income(743,522) $1,306,081$ $971,589$ $140,865$ Less: net income (loss) attributable to non-controlling interests $1,703$ (8,050)(4,982)(722)	Other income (expenses):						
Settlement expenses       (1,828,907)       (19,908)       -       -         Contingent legal expense       -       -       (99,000)       (14,354)         Other income (expense)       4,164       (18,240)       13,130       1,904         Total other (expenses) income       (1,843,795)       99,144       61,100       8,858         (Loss) income before taxes and income from equity in affiliates       (585,319)       1,298,042       1,149,549       166,667         Income tax expense       (258,460)       (293,940)       (267,108)       (38,727)         Income from equity in affiliates       100,257       301,979       89,148       12,925         Net (loss) income       (743,522)       1,306,081       971,589       140,865         Less: net income (loss) attributable to non-controlling interests       1,703       (8,050)       (4,982)       (722)		67,317	71,866	61,416	8,904		
$\begin{array}{c c c c c c c c c c c c c c c c c c c $	Investment (loss) income	(86,369)	65,426	85,554	12,404		
Other income (expense)4,164(18,240)13,1301,904Total other (expenses) income(1,843,795)99,14461,1008,858(Loss) income before taxes and income from equity in affiliates(585,319)1,298,0421,149,549166,667Income tax expense(258,460)(293,940)(267,108)(38,727)Income from equity in affiliates100,257301,97989,14812,925Net (loss) income(743,522)1,306,081971,589140,865Less: net income (loss) attributable to non-controlling interests1,703(8,050)(4,982)(722)	Settlement expenses	(1,828,907)	(19,908)	·			
Total other (expenses) income(1,843,795)99,14461,1008,858(Loss) income before taxes and income from equity in affiliates(585,319)1,298,0421,149,549166,667Income tax expense(258,460)(293,940)(267,108)(38,727)Income from equity in affiliates100,257301,97989,14812,925Net (loss) income(743,522)1,306,081971,589140,865Less: net income (loss) attributable to non-controlling interests1,703(8,050)(4,982)(722)	Contingent legal expense	_		(99,000)	(14,354)		
(Loss) income before taxes and income from equity in affiliates(585,319)1,298,0421,149,549166,667Income tax expense(258,460)(293,940)(267,108)(38,727)Income from equity in affiliates100,257301,97989,14812,925Net (loss) income(743,522)1,306,081971,589140,865Less: net income (loss) attributable to non-controlling interests1,703(8,050)(4,982)(722)	Other income (expense)	4,164	(18,240)	13,130	1,904		
(Loss) income before taxes and income from equity in affiliates(585,319)1,298,0421,149,549166,667Income tax expense(258,460)(293,940)(267,108)(38,727)Income from equity in affiliates100,257301,97989,14812,925Net (loss) income(743,522)1,306,081971,589140,865Less: net income (loss) attributable to non-controlling interests1,703(8,050)(4,982)(722)	Total other (expenses) income	(1,843,795)	99,144	61,100	8,858		
Income tax expense(258,460)(293,940)(267,108)(38,727)Income from equity in affiliates100,257301,97989,14812,925Net (loss) income(743,522)1,306,081971,589140,865Less: net income (loss) attributable to non-controlling interests1,703(8,050)(4,982)(722)			1,298,042	1,149,549	166,667		
Net (loss) income         (743,522)         1,306,081         971,589         140,865           Less: net income (loss) attributable to non-controlling interests         1,703         (8,050)         (4,982)         (722)							
Net (loss) income         (743,522)         1,306,081         971,589         140,865           Less: net income (loss) attributable to non-controlling interests         1,703         (8,050)         (4,982)         (722)							
Less: net income (loss) attributable to non-controlling interests 1,703 (8,050) (4,982) (722)							
				(4,982)	(722)		
		(745,225)	1,314,131		141,587		

# Year Ended December 31, 2022 Compared to Year Ended December 31, 2021

*Total Revenues.* Our total revenues decreased by 27.8% from RMB4,326.6 million in 2021 to RMB3,100.4 million (US\$449.5 million) in 2022. The decrease in total revenues was primarily due to decreases in one-time commissions, recurring service fees and performance-based income.

*Operating Costs and Expenses.* Operating costs and expenses decreased by 35.0% from RMB3,094.2 million in 2021 to RMB2,011.9 million (US\$291.7 million) in 2022. The decrease in operating costs and expenses was primarily driven by decreases in our relationship managers compensation due to reduced transaction value, and our expenses control measures implemented in 2022.

*Other Income.* Other income decreased by 38.4% from RMB99.1 million in 2021 to RMB61.1 million (US\$8.9 million) in 2022. The decrease in other income was primarily attributable to our accrual of contigent legal expenses relating to one adverse initial court ruling in the amount of RMB99.0 million.

Income Tax Expense. Income tax expense decreased by 9.1% from RMB293.9 million in 2021 to RMB267.1 million (US\$38.7 million) in 2022, primarily due to lower taxable income.

*Net Income Attributable to Noah's Shareholders.* Net income attributable to Noah's shareholders decreased by 25.7% from RMB1,314.1 million in 2021 to RMB976.6 million (US\$141.6 million) in 2022, primarily due to 11.4% decreases in income before taxes and income from equity in affiliates and 70.5% decreases in income from equity in affiliates.

#### Year Ended December 31, 2021 Compared to Year Ended December 31, 2020

*Total Revenues.* Our total revenues increased by 30.1% from RMB3,324.7 million in 2020 to RMB4,326.6 million in 2021. The increase in total revenues was primarily due to increases in one-time commissions, recurring service fees and performance-based income.

*Operating Costs and Expenses.* Operating costs and expenses increased by 51.1% from RMB2,047.4 million in 2020 to RMB3,094.2 million in 2021. The increase in operating costs and expenses was primarily driven by our investments in talents, technology, investment research capabilities and client services.

*Other Income (Expense).* We incurred other income of RMB99.1 million in 2021, as compared with an other expense of RMB1,843.8 million in 2020. The incurrence of other expenses in 2020 was primarily attributable to settlement expenses of RMB1,828.9 million related to the Camsing Incident.

*Income Tax Expense.* Income tax expense increased by 13.7% from RMB258.5 million in 2020 to RMB293.9 million in 2021, primarily due to higher taxable income.

*Net Income (Loss) Attributable to Noah's Shareholders.* Net income attributable to Noah's shareholders was RMB1,314.1 million in 2021, as compared with net loss attributable to Noah's shareholders of RMB745.2 million in 2020.

# Wealth Management

	Years Ended December 31,					
	2020	2021	202			
	RMB	RMB	RMB	US\$		
Revenues		(in thous	ands)			
Revenues from others:						
One-time commissions	677,726	1,130,653	617,636	89,549		
Recurring service fees	697,140	912,506	768,980	111,492		
Performance-based income	180,385	391,903	184,048	26,684		
Other service fees	123,458	92,352	144,101	20,893		
Total revenues from others	1,678,709	2,527,414	1,714,765	248,618		
Revenues from funds Gopher manages:						
One-time commissions	88,520	50,247	13,953	2,023		
Recurring service fees	587,307	557,094	463,314	67,174		
Performance-based income	24,920	77,218	18,407	2,669		
Total revenues from funds Gopher manages	700,747	684,559	495,674	71,866		
Total Revenues	2,379,456	3,211,973	2,210,439	320,484		
Less: VAT related surcharges	(13,123)	(17,076)	(10,462)	(1,517)		
Net Revenues	2,366,333	3,194,897	2,199,977	318,967		
Operating costs and expenses:						
Compensation and benefits	(1,099,769)	(1,654,289)	(1,079,634)	(156,532)		
Selling expenses	(228,853)	(354,128)	(299,769)	(43,462)		
General and administrative expenses	(197,511)	(270,253)	(153,643)	(22,276)		
(Provision for)/ reversal of credit losses	(3,785)	(6,490)	718	104		
Other operating expenses	(76,983)	(53,616)	(15,412)	(2,235)		
Government subsidies	58,046	65,368	89,223	12,936		
Total operating costs and expenses	(1,548,855)	(2,273,408)	(1,458,517)	(211,465)		
Income from operations:	817,478	921,489	741,460	107,502		

# Year Ended December 31, 2022 Compared to Year Ended December 31, 2021

*Total Revenue.* For the wealth management business, our total revenue decreased by 31.2% from RMB3,212.0 million in 2021 to RMB2,210.4 million (US\$320.5 million) in 2022. Our transaction value decreased by 27.7% from RMB97.2 billion in 2021 to RMB70.3 billion (US\$10.2 billion) in 2022, primarily due to decrease of RMB24.7 billion transaction value in private secondary products.

- Total revenue from one-time commissions decreased by 46.5% from RMB1,180.9 million in 2021 to RMB631.6 million (US\$91.6 million) in 2022, primarily due to less private secondary funds distributed in 2022 as a result of the volatile of the stock market throughout the year.
- Total revenue from recurring service fees decreased by 16.1% from RMB1,469.6 million in 2021 to RMB1,232.3 million (US\$178.7 million) in 2022. The decrease was primarily due to the service fees recognized upon liquidation of certain credit products with higher fee rates for the 2021.
- Total revenue from performance-based income decreased by 56.8% from RMB469.1 million in 2021 to RMB202.5 million (US\$29.4 million) in 2022, primarily due to less performance-based income from private secondary products that we received and shared by product providers due to macro environment was volatile and more challenging in 2022.
- Total revenue from other service fees increased by 56.0% from RMB92.4 million in 2021 to RMB144.1 million (US\$20.9 million) in 2022, primarily due to more value-added service we provided to our HNW investors in 2022.

*Operating Costs and Expenses.* For the wealth management business, our operating costs and expenses decreased by 35.8% from RMB2,273.4 million in 2021 to RMB1,458.5 million (US\$211.5 million) million in 2022, primarily due to decreased relationship managers compensation relating to less investment products distributed and less general and administrative expenses due to our cost control measures implemented in 2022.

- Compensation and benefits include compensation for relationship managers and other employees. Compensation and benefits decreased by 34.7% from RMB1,654.3 million in 2021 to RMB1,079.6 million (US\$156.5 million) in 2022. In 2022, relationship manager compensation decreased by 48.9% from 2021, align with our decreased in one-time commissions. Other compensation decreased by 17.8% from 2021, primarily due to cost control measures implemented in 2022.
- Selling expenses decreased by 15.4% from RMB354.1 million in 2021 to RMB299.8 million (US\$43.5 million) in 2022, primarily due to less client activities held as various lock-down were placed across China due to COVID-19 pendamic in 2022.
- General and administrative expenses decreased by 43.1% from RMB270.3 million in 2021 to RMB153.6 million (US\$22.3 million) in 2022, primarily due to our cost control measures implemented in 2022.
- Reversal of credit losses in 2022 was RMB0.7 million (US\$0.1 million), while provision for credit losses was RMB6.5 million in 2021, primarily due to accrual of allowance for accounts receivables relating to certain funds.
- Other operating expenses decreased by 71.3% from RMB53.6 million in 2021 to RMB15.4 million (US\$2.2 million) in 2022, as we barely provided lending services to our clients.
- Government subsidies were RMB65.4 million in 2021 and RMB89.2 million (US\$12.9 million) in 2022.



# Year Ended December 31, 2021 Compared to Year Ended December 31, 2020

*Total Revenue.* For the wealth management business, our total revenue increased by 35.0% from RMB2,379.5 million in 2020 to RMB3,212.0 million in 2021. Our transaction value increased by 2.6% from RMB94.7 billion in 2020 to RMB97.2 billion in 2021, primarily due to an increase of RMB2.6 billion transaction value in private secondary products.

- Total revenue from one-time commissions increased by 54.1% from RMB766.2 million in 2020 to RMB1,180.9 million in 2021, primarily due to more higher fee rate investment products that we distributed in 2021.
- Total revenue from recurring service fees increased by 14.4% from RMB1,284.4 million in 2020 to RMB1,469.6 million in 2021. The increase was primarily due to the cumulative recurring service fees of long-duration investment products with recurring service fees previously distributed by us.
- Total revenue from performance-based income increased by 128.5% from RMB205.3 million in 2020 to RMB469.1 million in 2021, primarily due to more performance-based income from private secondary products that we received and shared by product providers. The transaction value of private secondary products increased by 7.4% from RMB35.2 billion in 2020 to RMB37.8 billion in 2021.
- Total revenue from other service fees decreased by 25.2% from RMB123.5 million in 2020 to RMB92.4 million in 2021, primarily due to less service fees recorded from lending business since we significantly reduced this business since the second half year of 2019.

*Operating Costs and Expenses.* For the wealth management business, our operating costs and expenses increased by 46.8% from RMB1,548.9 million in 2020 to RMB2,273.4 million in 2021, primarily due to our continued strategic investments in our talents and client experiences as well as less expenses incurred in 2020 due to the COVID-19 pandemic.

- Compensation and benefits include compensation for relationship managers and other employees. Compensation and benefits increased by 50.4% from RMB1,099.8 million in 2020 to RMB1,654.3 million in 2021. In 2021, relationship manager compensation increased by 46.9% from 2020, while other compensation increased by 54.8% from 2020, primarily due to adjustment in compensation structure of our employees, as well as increased transaction value.
- Selling expenses increased by 54.7% from RMB228.9 million in 2020 to RMB354.1 million in 2021, primarily due to our increased expenditure on client activities and services.
- General and administrative expenses increased by 36.9% from RMB197.5 million in 2020 to RMB270.3 million in 2021, primarily due to increases in technology related expenses and consulting fees.
- Provision for credit losses increased from RMB3.8 million in 2020 to RMB6.5 million in 2021, primarily due to accrual of allowance for accounts receivables relating to certain funds.
- Other operating expenses decreased by 30.4% from RMB77.0 million in 2020 to RMB53.6 million in 2021, which is in line with decrease in other service fees.
- Government subsidies were RMB58.0 million in 2020 and RMB65.4 million in 2021, respectively.

- 1	$\mathbf{a}$	$\mathbf{a}$
- 1	Z	Z

### Asset Management

		Years Ended December 31,				
	2020	2021	202			
	RMB	RMB	RMB	US\$		
Revenues		(in thou	sands)			
Revenues from others:						
One-time commissions	1,288	241				
Recurring service fees	3,017	1,194				
Performance-based income	144					
Other service fees	7,451	1,390				
Total revenues from others	11,900	2,825				
Revenues from funds Gopher manages:	,	,				
One-time commissions	41,303	90,275	49,856	7,228		
Recurring service fees	642,735	638,215	682,121	98,898		
Performance-based income	184,076	315,072	107,121	15,531		
Total revenues from funds Gopher manages	868,114	1,043,562	839,098	121,658		
Total Revenues	880,014	1,046,387	839,098	121,658		
Less: VAT related surcharges	(4,521)	(4,923)	(4,630)	(671)		
Net Revenues	875,493	1,041,464	834,468	120,986		
Operating costs and expenses:			· · · · · · · · · · · · · · · · · · ·			
Compensation and benefits	(339,691)	(450,034)	(322,011)	(46,687)		
Selling expenses	(34,302)	(55,790)	(41,885)	(6,073)		
General and administrative expenses	(59,440)	(70,686)	(55,872)	(8,101)		
(Provision for)/ reversal of credit losses	(251)	(13,275)	386	56		
Other operating expenses	(6,443)	(4,347)	(6,369)	(923)		
Government subsidies	24,443	37,905	39,120	5,672		
Total operating costs and expenses	(415,684)	(556,227)	(386,631)	(56,056)		
Income from operations:	459,809	485,237	447,837	64,930		

Year Ended December 31, 2022 Compared to Year Ended December 31, 2021

*Total Revenue.* For the asset management business, our total revenue decreased by 19.8% from RMB1,046.4 million in 2021 to RMB839.1 million (US\$121.7 million) in 2022. Gopher's AUM remained stable from RMB156.0 billion as of December 31, 2021 to RMB157.1 billion (US\$22.8 billion) as of December 31, 2022.

- Total revenue from one-time commissions decreased by 44.9% from RMB90.5 million in 2021 to RMB49.9 million (US\$7.3 million) in 2022, mainly due to less domestic private equity funds newly established in 2022.
- Total revenue from recurring service fees increased by 6.7% from RMB639.4 million in 2021 to RMB682.1 million (US\$98.9 million) in 2022, mainly due to continuous increases in the AUM of private equity products.
- Total revenue from performance-based income decreased by 66.0% from RMB315.1 million in 2021 to RMB107.1 million (US\$15.5 million) in 2022, primarily due to decreases in performance-based income from private equity products resulting from the fluctuation of the capital market and fewer exit opportunities caused by the slowdown of the primary market as macro environment was volatile and more challenging in 2022.

*Operating Costs and Expenses.* For the asset management business, our operating costs and expenses decreased by 30.5% from RMB556.2 million in 2021 to RMB386.6 million (US\$56.1 million) in 2022, primarily due to less expenses incurred due to the COVID-19 pandemic and cost control measures implemented in 2022.

- Compensation and benefits include compensation of investment professionals and other employees. Compensation and benefits decreased by 28.4% from RMB450.0 million in 2021 to RMB322.0 million (US\$46.7 million) in 2022 due to a decrease in performance-based compensation align with a decrease in performance based income.
- Selling expenses decreased by 24.9% from RMB55.8 million in 2021 to RMB41.9 million (US\$6.1 million) in 2022, primarily due to a decrease in client service expense and marketing expense.
- General and administrative expenses decreased by 21.0% from RMB70.7 million in 2021 to RMB55.9 million (US\$8.1 million) in 2022, primarily due to our cost control measures implemented in 2022.
- Reversal of credit losses in 2022 was RMB0.4 million (US\$0.1 million), while provision for credit losses was RMB13.3 million in 2021. The majority of such provision in 2021 were accrued for receivables accounts related to several private equity products.
- Government subsidies were RMB37.9 million for the year ended December 31, 2021 and RMB39.1 million (US\$5.7 million) for 2022.

### Year Ended December 31, 2021 Compared to Year Ended December 31, 2020

*Total Revenue.* For the asset management business, our total revenue increased by 18.9% from RMB880.0 million in 2020 to RMB1,046.4 million in 2021. Gopher's AUM increased from RMB152.8 billion as of December 31, 2021 to RMB156.0 billion as of December 31, 2022, as a result of continuously growth in private equity products and partially offset by redemption of credit products and real estate products.

- Total revenue from one-time commissions increased by 112.5% from RMB42.6 million in 2020 to RMB90.5 million in 2021, mainly due to the transfer of distribution of private equity products from wealth management to asset management since the fourth quarter of 2020 to comply with relevant regulation.
- Total revenue from recurring service fees decreased by 1.0% from RMB645.8 million in 2020 to RMB639.4 million in 2021, mainly due to a decrease in assets under management in credit products and real estate products.
- Total revenue from performance-based income increased by 71.0% from RMB184.2 million in 2020 to RMB315.1 million in 2021, primarily due to an increase in performance-based income from private equity products.

*Operating Costs and Expenses.* For the asset management business, our operating costs and expenses increased by 33.8% from RMB415.7 million in 2020 to RMB556.2 million in 2021, primarily due to our continued investments in our talents as well as less expenses incurred in 2020 due to the COVID-19 pandemic.

- Compensation and benefits include compensation of investment professionals and other employees. Compensation and benefits increased by 32.5% from RMB339.7 million in 2020 to RMB450.0 million in 2021 due to an increase in performance-based compensation and talent acquisition for enhancing investment research capabilities.
- Selling expenses increased by 62.6% from RMB34.3 million in 2020 to RMB55.8 million in 2021, primarily due to an increase in client service expense and marketing expense.
- General and administrative expenses increased by 18.9% from RMB59.4 million in 2020 to RMB70.7 million in 2021, primarily due to an increase in technology related expenses.



- Provision for credit losses increased from RMB0.03 million in 2020 to RMB13.3 million in 2021. The majority of such provision in 2021 were accrued for receivables accounts related to several private equity products.
- Government subsidies were RMB24.4 million for the year ended December 31, 2021 and RMB37.9 million in 2021.

### Other businesses

	Years Ended December 31,				
	2020	2021	202		
	RMB	RMB (in thou	RMB	US\$	
Revenues		(in those	isanus)		
Revenues from others:					
Other service fees	65,242	68,240	79,340	11,503	
Total revenues from others	65,242	68,240	79,340	11,503	
Total Revenues	65,242	68,240	79,340	11,503	
Less: VAT related surcharges	(1,242)	(11,507)	(13,413)	(1,945)	
Net Revenues	64,000	56,733	65,927	9,559	
Operating costs and expenses:					
Compensation and benefits	(64,552)	(64,557)	(40,237)	(5,834)	
Selling expenses	(8,537)	(27,213)	(7,360)	(1,067)	
General and administrative expenses	(20,928)	(42,382)	(25,804)	(3,741)	
Provision for credit losses	(4,047)	(93,194)	(680)	(99)	
Other operating expenses	(15,614)	(49,881)	(93,872)	(13,610)	
Government subsidies	30,867	12,666	1,178	171	
Total operating costs and expenses	(82,811)	(264,561)	(166,775)	(24,180)	
Loss from operations:	(18,811)	(207,828)	(100,848)	(14,622)	

### Year Ended December 31, 2022 Compared to Year Ended December 31, 2021

*Total Revenue.* For other businesses, our total revenue were RMB79.3 million (US\$11.5 million) in 2022, representing a 16.3% increase from RMB68.2 million in 2021.

*Operating Costs and Expenses.* For other businesses, our operating costs and expenses in 2022 were RMB166.8 million (US\$24.2 million), representing a 37.0% decrease from RMB264.6 million in 2021, primarily due to (i) less provision for credit losses as a result of our periodic assessment on expected collection of our loan receivables and (ii) a decrease in selling and general and administrative expenses as a result of cost control measures implemented in 2022.

### Year Ended December 31, 2021 Compared to Year Ended December 31, 2020

*Total Revenue*. For other businesses, our total revenue were RMB68.2 million in 2021, representing a 4.6% increase from RMB65.2 million in 2020.

*Operating Costs and Expenses.* For other businesses, our operating costs and expenses in 2021 were RMB264.6 million, representing a 219.5% increase from RMB82.8 million in 2020, primarily due to (i) an increase in provision for credit losses as a result of our periodic assessment on expected collection of our loan receivables and (ii) an increase in selling and general and administrative expenses as a result of an increase in marketing and consulting fees.

### **Non-Gaap Measures**

Adjusted net income attributable to Noah's shareholders is a non-GAAP financial measure that excludes the income statement effects of all forms of share-based compensation expenses, non-cash settlement expenses and net of relevant tax impact. A reconciliation of adjusted net income attributable to Noah's shareholders from net income attributable to Noah's shareholders, the most directly comparable GAAP measure, can be obtained by subtracting expenses for share-based compensations and non-cash settlement expenses. All tax expense impact of such adjustments would be also considered.

The non-GAAP financial measure disclosed by us should not be considered a substitute for financial measures prepared in accordance with GAAP. The financial results reported in accordance with GAAP and reconciliation of GAAP to non-GAAP results should be carefully evaluated. The non-GAAP financial measure used by us may be prepared differently from and, therefore, may not be comparable to, similarly titled measures used by other companies.

When evaluating our operating performance in the periods presented, management reviewed non-GAAP net income results reflecting adjustments to exclude the impact of share-based compensation, non-cash settlement expenses, and net of relevant tax impact. As such, we believe that the presentation of the non-GAAP adjusted net income attributable to Noah's shareholders provides important supplemental information to investors regarding financial and business trends relating to our results of operations in a manner consistent with that used by management. Pursuant to GAAP, we recognized significant amounts of expenses for all forms of share-based compensation and settlement expenses (net of tax impact). To make our financial results comparable period by period, we utilize non-GAAP adjusted net income to better understand our historical business operations.

The table below sets forth a reconciliation of our net income (loss) attributable to Noah's shareholders and adjusted net income attributable to Noah's shareholders (non-GAAP) for the years indicated:

	Year Ended December 31,					
	2020	2021	2022			
	RMB	RMB	RMB	US\$		
		(in thou	sands)			
Net (loss) income attributable to Noah's shareholders	(745,225)	1,314,131	976,571	141,587		
Add: share-based compensation	59,789	51,037	42,300	6,133		
Add: settlement expense <sup>(1)</sup>	1,828,907	19,908				
Less: Tax effect of adjustments	13,821	12,374	10,279	1,490		
Adjusted net income attributable to Noah's shareholders (non-GAAP)	1,129,650	1,372,702	1,008,592	146,230		

(1) Please see "Item 8. Financial Information—A. Consolidated Statements and Other Financial Information—Legal Proceedings—The Camsing Incident."

# B. Liquidity and Capital Resources

We finance our operations primarily through cash generated from our operating activities. Our principal use of cash in 2020, 2021, and 2022 were for operating and investing activities. In addition, we used RMB281.6 million, RMB372.4 million and nil to repurchase our ADSs in 2020, 2021 and 2022, respectively. As of December 31, 2022, we had RMB4,403.9 million (US\$638.5 million) in cash and cash equivalents, consisting of cash on hand, demand deposits, money market funds and mutual funds which are unrestricted as to withdrawal and use. As of December 31, 2022, cash and cash equivalents of RMB11.5 million (US\$1.7 million) was held by the consolidated funds, which although not legally restricted, is not available to our general liquidity needs as the use of such funds is generally limited to the investment activities of the consolidated funds. We believe that our current cash and anticipated cash flow from operations will be sufficient to meet our anticipated cash needs, including our cash needs for at least the next 12 months. We may, however, need additional capital in the future due to unanticipated business condition or other future development, including any investments or acquisitions we may pursue.

In July 2022, we completed our global initial public offerings in Hong Kong Stock Exchange with issuance of 1,152,160 ordinary shares with net proceeds of HK\$315.6 million (US\$40.2 million) after deducting underwriters' commission and offering expenses.

The following table sets forth the movements of our cash, cash equivalents and restricted cash for the periods presented:

	Years Ended December 31,				
	2020	2021	202	2	
	RMB	RMB	RMB	US\$	
		(in thous	ands)		
Net cash provided by operating activities	796,353	1,521,838	632,901	91,764	
Net cash provided by (used in) investing activities	352,584	(2,572,094)	74,289	10,773	
Net cash (used in) provided by financing activities	(371,422)	(513,121)	233,761	33,892	
Effect of exchange rate changes	(148,745)	(46,714)	81,054	11,751	
Net increases (decrease) in cash and cash equivalents	628,770	(1,610,091)	1,022,005	148,180	
Cash, cash equivalents and restricted cash at the beginning of the year	4,393,934	5,022,704	3,412,613	494,782	
Cash, cash equivalents and restricted cash at the end of the year	5,022,704	3,412,613	4,434,618	642,962	

### **Operating Activities**

Net cash provided by operating activities in 2022 was RMB632.9 million (US\$91.8 million), primarily as a result of net income of RMB971.6 million (US\$140.9 million), adjusted by (i) certain non-cash charges of RMB171.1 million (US\$24.8 million), which was primarily attributable to depreciation and amortization of RMB156.0 million (US\$22.6 million) and non-cash lease expenses of RMB95.3 million (US\$13.8 million), partially offset by income from equity in affiliates, net of dividends of RMB33.7 million (US\$4.9 million), (ii) changes of operating assets and liabilities of RMB424.9 million (US\$61.6 million), which was primarily attributable to a decrease in accrued payroll and welfare of RMB277.6 million (US\$40.2 million), a decrease in other current liabilities of RMB178.8 million (US\$25.9 million) and an increase in trading securities of RMB192.9 million (US\$27.9 million), partially offset by a decrease in accounts receivable of RMB304.7 million (US\$44.2 million) and (iii) increase in deferred tax assets and liabilities of RMB42.9 million (US\$12.3 million)

Net cash provided by operating activities in 2021 was RMB1,521.8 million, primarily as a result of net income of RMB1,306.1 million, adjusted by (i) certain non-cash charges of RMB143.9 million, which was primarily attributable to depreciation and amortization of RMB146.6 million, provision for credit losses of RMB113.0 million and non-cash lease expenses of RMB85.7 million, partially offset by income from equity in affiliates, net of dividends of RMB206.2 million, (ii) decrease in net working capital of RMB191.4 million, which was primarily attributable to an increase in accrued payroll and welfare expenses of RMB240.9 million and an increase in other current liabilities of RMB191.4 million, partially offset by an increase in accounts receivables of RMB363.0 million and (iii) offset by changes in deferred tax assets and liabilities of RMB119.6 million.

Net cash provided by operating activities in 2020 was RMB796.4 million, primarily as a result of net loss of RMB743.5 million, adjusted by certain non-cash charges of RMB1,578.1 million, which was primarily attributable to share-based settlement expense in the amount of RMB1,290.8 million related to the Camsing Incident, impairment of long-term investments of RMB115.1 million, depreciation expenses of RMB98.5 million and noncash lease expenses of RMB84.7 million, partially offset by income from equity in affiliates, net of dividends, of RMB60.4 million and changes in deferred tax assets and liabilities of RMB67.3 million, and decrease in net working capital of RMB29.1 million, which was primarily attributable to an increase of contingent liabilities of RMB530.4 million, partially offset by an increase in accounts receivables of RMB219.3 million and a decrease of other current liabilities of RMB361.2 million. The increase in our contingent liabilities was due to the Offer made for clients affected by Camsing Incident. The increase in our accounts receivables was due to the growth of our business. The decrease in our other current liabilities was primarily due to the decrease of payable to individual for trust services.

### **Investing Activities**

Net cash provided by investing activities in 2022 was RMB74.3 million (US\$10.8 million), primarily attributable to net cash inflow from collection of loans originated to third parties of RMB148.3 million (US\$21.5 million), which was partially offset by purchase of property and equipment of RMB62.7 million (US\$9.1 million).

Net cash used in investing activities in 2021 was RMB2,572.1 million, primarily attributable to purchase of property and equipment of RMB2,271.2 million, which was principally for acquiring our new headquarter premises in Shanghai, net loan disbursement of RMB331.9 million and purchase of long-term investment of RMB91.3 million, which was partially offset by proceeds from redemption of held-to-maturity investments of RMB101.6 million.

Net cash provided by investing activities in 2020 was RMB352.6 million, primarily attributable to net cash inflow from collection of loans originated to third parties of RMB221.6 million, net capital return from investment in affiliates of RMB100.5 million and proceeds of investments held by our consolidated funds of RMB72.6 million, which was partially offset by purchase of property and equipment of RMB51.6 million and net purchase of held-to-maturity investments of RMB48.6 million.

#### **Financing Activities**

Net cash provided by financing activities was RMB233.8 million (US\$33.9 million) in 2022 due to our global initial public offering and listing in Hong Kong with net proceeds of RMB247.0 million (US\$35.8 million), partially offset by divestment of non-controlling interests of RMB23.7 million (US\$3.4 million).

Net cash used in financing activities was RMB513.1 million in 2021 due to repurchasing of our ordinary shares of RMB372.4 million and payment to acquire non-controlling interests in subsidiaries of RMB178.8 million, partially offset by contribution from non-controlling interests of RMB43.4 million.

Net cash used in financing activities was RMB371.4 million in 2020 due to repurchasing of our ordinary shares of RMB281.6 million and divestment of non-controlling interests of RMB90.8 million, partially offset by proceeds from issuance of ordinary shares upon exercise of stock options of RMB33.4 million.

### **Material Cash Requirements**

Our material cash requirements as of December 31, 2022 and any subsequent interim period primarily include our capital expenditures, operating lease obligations, payment of employee's payroll and welfare expenses, taxes and other various selling, general and administrative expenses to support our daily business operations, and we intend to fund those requirements with our existing cash balances.

#### **Capital Expenditures**

Our capital expenditures primarily consist of purchases of property and equipment, and renovation and upgrade of our newly purchased office premises. Our capital expenditures were RMB51.6 million, RMB2,271.2 million and RMB62.7 million (US\$9.1 million) in 2020, 2021 and 2022, respectively. We currently do not have any commitment for capital expenditures or other cash requirements outside of our ordinary course of business. As of the date of this annual report, we expect that our capital expenditure in 2023 to be approximately RMB157.8 million (US\$22.9 million) primarily on the renovation and upgrade of our newly purchased office premises, and we intend to fund our planned capital expenditures with existing cash balance.

### **Operating Lease Obligations**

Oue operating lease assets primarily represents various facilities under non-cancelable operating leases expiring within one to ten years. Our operating lease expenses were RMB99.3 million and RMB102.3 million and RMB98.9 million (US\$14.3 million) in 2020, 2021 and 2022, respectively. The majority of our operating lease obligations are related to our office lease agreements in China.

The following table sets forth our contractual obligations as of December 31, 2022:

	Total RMB	Less than 1 year RMB	1-2 years RMB (in thousands)	2-5 years RMB	More than 5 years RMB
Operating Lease	176,973	88,780	65,378	22,815	

For details of our payment of employee's payroll and welfare expenses, see "-Components of Results of Operations-Operating Costs and Expenses Compensation and Benefits."



For details of our taxes, see "Taxation."

For details of other various selling, general and administrative expenses, see "—Components of Results of Operations— Operating Costs and Expenses—Selling Expenses" and "—Components of Results of Operations—Operating Costs and Expenses— General and Administrative Expenses."

#### **Off-Balance Sheet Arrangements**

We have not entered into any financial guarantees or other commitments to guarantee the payment obligations of any third parties. In addition, we have not entered into any derivative contracts that are indexed to our own shares and classified as equity, or that are not reflected in our consolidated financial statements. Furthermore, we do not have any retained or contingent interest in assets transferred to an unconsolidated entity that serves as credit, liquidity or market risk support to such entity. Moreover, we do not have any variable interest in any unconsolidated entity that provides financing, liquidity, market risk or credit support to us or engages in leasing, hedging or research and development services with us.

#### **Property Interests**

In May 2021, we purchased new office premises with a gross floor area of approximately 72,000 square meters in Shanghai, and the carrying amount of its property interest (which all form party of non-property activities) is approximately RMB2,289.1 million (US\$331.9 million), accounting for 19.4% of our total assets as of December 31, 2022.

### **Holding Company Structure**

We are a holding company, and we conduct businesses through our subsidiaries and the Consolidated Affiliated Entities. As a result, we may rely significantly on dividends and other distributions by our PRC subsidiaries for our cash and financing requirements, including the funds necessary to pay dividends and other cash distributions to our shareholders and pay any debt we may incur. If our PRC subsidiaries incur debt on their own behalf in the future, the instruments governing the debt may restrict their ability to pay dividends or make other distributions to us. In addition, the PRC tax authorities may require us to adjust our taxable income under the Contractual Arrangements which would materially and adversely affect its ability to pay dividends and other distributions to us.

Our PRC subsidiaries are permitted to pay dividends to us only out of their retained earnings, if any, as determined in accordance with PRC accounting standards and regulations. Under PRC laws, each of our PRC subsidiaries and the Consolidated Affiliated Entities are required to set aside at least 10% of its after-tax profits each year, if any, to fund a statutory reserve until such reserve reaches 50% of its registered capital. Although the statutory reserves can be used, among other ways, to increase the registered capital and eliminate future losses in excess of retained earnings of the respective companies, the reserve funds are not distributable as cash dividends except in the event of liquidation. As a result of these PRC laws and regulations, our PRC subsidiaries are restricted in their ability to transfer a portion of their net assets, including general reserve and registered capital, either in the form of dividends, loans or advances. Such restricted portion amounted to RMB2,040.5 million, RMB2,950.5 million and RMB2,826.6 million (US\$409.8 million) as of December 31, 2020, 2021 and 2022, respectively.

Furthermore, cash transfers from our PRC subsidiaries to our subsidiaries outside of China are subject to PRC government control of currency conversion. Restrictions on the availability of foreign currency may affect the ability of our PRC subsidiaries and Consolidated Affiliated Entities to remit sufficient foreign currency to pay dividends or other payments to us, or otherwise satisfy their foreign currency denominated obligations. See "Item 3. Key Information—D. Risk Factors—Risks Related to Doing Business in China—PRC foreign exchange control regulations restricting the conversion of Renminbi into foreign currencies may limit our ability to utilize our revenues effectively and affect the value of your investment."

# C. Research and Development, Intellectual Property

### **Research and Development**

See "Item 4. Information on the Company—B. Business Overview—Our Technologies" and "Item 4. Information on the Company—B. Business Overview— Research and Development."

### **Intellectual Property**

See "Item 4. Information on the Company-B. Business Overview-Intellectual Property."

# D. <u>Trend Information</u>

Other than as disclosed elsewhere in this annual report, we are not aware of any trends, uncertainties, demands, commitments or events for the year 2022 that are reasonably likely to have a material adverse effect on our net revenues, income, profitability, liquidity or capital resources, or that are reasonably likely to cause the disclosed financial information to be not necessarily indicative of future operating results or financial conditions.

# E. <u>Critical Accounting Estimates</u>

We prepare financial statements in accordance with GAAP, which requires us to make judgments, estimates and assumptions that affect the reported amounts of our assets and liabilities and the disclosure of our contingent assets and liabilities at the end of each fiscal period and the reported amounts of revenues and expenses during each fiscal period. We continually evaluate these judgments and estimates based on our own historical experience, knowledge and assessment of current business and other conditions, our expectations regarding the future based on available information and assumptions that we believe to be reasonable, which together form our basis for making judgments about matters that are not readily apparent from other sources. Since the use of estimates is an integral component of the financial reporting process, our actual results could differ from those estimates. Some of our accounting policies require a higher degree of judgment than others in their application.

The selection of critical accounting policies, the judgments and other uncertainties affecting application of those policies and the sensitivity of reported results to changes in conditions and assumptions are factors that should be considered when reviewing our financial statements. We believe the following accounting policies involve the most significant judgments and estimates used in the preparation of our financial statements.

### **Consolidation of investment funds**

We consolidate entities based on either a variable interest model or voting interest model. U.S.GAAP provides guidance that requires an analysis to determine (i) whether an entity in which we hold a variable interest is a variable interest entity, or the VIE, and (ii) whether our involvement, through holding interests directly or indirectly in the entity or contractually through other variable interests, would give it a controlling financial interest. We first consider whether an entity is considered a VIE and therefore whether to apply the consolidation guidance under the VIE model. Entities that do not qualify as VIEs are assessed for consolidation as voting interest entities under the voting interest model. As such, for (i) investment funds in the legal form of limited partnership we manages as general partner, and (ii) contractual funds we manage as fund manager that are determined to be VIEs, we consolidate those entities when we are the primary beneficiary where we have both the power to direct the activities that most significantly affects the economic performance of the VIEs and receives the economic benefits of the VIEs that could be significant to the VIEs.

Significant judgements are involved to assess whether the funds should be consolidated, which include but not limited to,

- Making judgments as to whether a simple majority or lower threshold of limited partnership interests, excluding interests
  held by the general partner, parties under common control of the general partner, or parties acting on behalf of the general
  partner, have substantive rights to either dissolve the fund or remove the general partner or the fund manager—To make the
  judgments, we evaluate whether barriers to exercise these rights exist.
- Determining whether our management fees and performance-based income represent variable interests—Judgments are made as to whether the fees we earn are commensurate with the level of effort required for those fees and at market rates. In making this judgment, we consider, among other things, the extent of third party investment in the entity and the terms of any other interests we hold in the VIE.
- Concluding whether we have an obligation to absorb losses or the right to receive benefits that could potentially be significant to the VIE—Quantitative and qualitative factors are evaluated to determine whether the threshold of "potentially significant" is met.

In our consolidated balance sheets, we present 100% of the assets and liabilities of consolidated VIEs along with a noncontrolling interest which represents the portion of the consolidated vehicle's interests held by third party investors in the funds. We recognize 100% of the consolidated fund's investment income (loss) and allocate the portion of that income (loss) attributable to third party ownership to non-controlling interests in arriving at our net income (loss). We determine whether we are the primary beneficiary of a VIE when we initially involve with a VIE and reconsider that conclusion when facts and circumstances change. Our conclusion of whether the funds deemed as VIEs shall be consolidated may have a material impact on our consolidated financial statements.

### Allowance for loan losses

We maintain an allowance for credit losses in the loan portfolio, which represents management's estimate of lifetime expected losses based on all available relevant information, relevant available information, from internal and external sources, relating to past events, current conditions and reasonable and supportable forecasts. In establishing the allowance for credit losses, statistical models are applied to outstanding loans with different risk characteristics.

The expected losses of loans are estimated using a probability of default and loss given default assumption. For loans secured by investment products we issue, the assumption is derived from a statistical model which incorporates the estimated value of collaterals, term of the loan and historical loss information. For past due loans secured by real estate properties, the loss given default is derived using discounted cash flow methodology. The projection of cash flows is determined by a combination of factors including the value of collaterals, historical collection experience, industry recovery rates of loans with similar risk characteristics and other available relevant information about the collectability of cash flows. Qualitative adjustments can be made for risk factors that are not considered within the models, which are relevant in assessing the expected credit losses within the loan balances.

As of December 31, 2022, the allowance is estimated as RMB93.9 million based on information known at the time of the review, which represents management's best estimate of losses inherent in the loan receivables. Our allowance for credit losses is sensitive to certain inputs, most notably the reasonable and supportable forecasts that are incorporated in our estimate of credit losses. Because future events affecting borrowers and collateral cannot be predicted with certainty, there can be no assurance that the existing allowance for credit losses is adequate. Changes in factors underlying the assessment could have a material impact on the amount of the allowance that is necessary and the amount of provision to be charged against earnings.

#### Item 6. Directors, Senior Management and Employees

### A. Directors and Senior Management

The following table sets forth information regarding our directors and executive officers as of the date of this annual report.

Directors and Executive Officers	Age	Position/Title
Jingbo Wang	50	Co-founder, chairwoman of our board and chief executive officer of our group
Zhe Yin	48	Co-founder, director and chairman of Gopher Asset Management
Chia-Yue Chang	62	Director
Neil Nanpeng Shen	55	Independent Director
Boquan He	62	Independent director
May Yihong Wu	55	Independent director
Tze-Kaing Yang	68	Independent director
Jinbo Yao	46	Independent director
Zhiwu Chen	60	Independent director
Qing Pan	48	Chief financial officer
Ligao Zhou	47	Chief risk management officer

Ms. Jingbo Wang is one of our Founders and has been our chairwoman and chief executive officer of our group since our inception in August 2005. Ms. Wang has over 21 years of experience in wealth management and asset management industries. Prior to co-founding our company, from May 2000 to September 2005, Ms. Wang worked in several departments and affiliates of Xiangcai Securities Co., Ltd. ("Xiangcai Securities"), a securities firm in China. Ms. Wang served as the general manager of private banking department at Xiangcai Securities from August 2003 to September 2005, during which she established the securities firm's wealth management business. Prior to that, she served as a deputy general manager of ABN AMRO Xiangcai Fund Management Co., Ltd. (currently known as Manulife Teda Fund Management Co., Ltd.), an affiliate of Xiangcai Securities, from February 2002 to August 2003, and as the head of the asset management department at Xiangcai Securities from May 2000 to February 2002. Ms. Wang was recognized as one of Top 30 Most Influential Business Woman in China in 2019 by China Entrepreneur. In 2017, she was listed on Forbes' China Top 100 Businesswomen in 2017. In the same year, she was also recognized as an Outstanding Leader of the Year by Wealth APAC, and received International Women's Entrepreneurial Challenge Award from the International Business School in Shanghai, China, in September 2009. Ms. Wang received her master's degree in management in December 1999 from Sichuan University in Sichuan, China.

Mr. Zhe Yin is one of our founders and has been our director since June 2007. Mr. Yin has over 21 years of professional experience in wealth management and asset management industries. He has been serving as the chairman of Gopher Asset Management since March 2021, and served as the chief executive officer of Gopher Asset Management from April 2014 to March 2021 and as the chairman of asset sector of Gopher Asset Management from February 2010 to April 2014. Prior to co-founding our company, Mr. Yin worked at Xiangcai Securities from November 2003 to September 2005 as a deputy general manager of the private banking department. From July 1997 to October 2003, Mr. Yin served as various positions at Bank of Communications Co., Ltd. Shanghai Branch, with his last position as the foreign exchange product manager of private finance division. From August 2021 to September 2022, Mr. Yin has served as a director of Dalian Zeus Entertainment Co., Ltd., the shares of which are listed on the Shenzhen Stock Exchange (stock code: 002354). From November 2017 to June 2021, Mr. Yin served as an independent director of Guizhou Xinbang Pharmaceutical Co., Ltd., the shares of which are listed on the Shenzhen Stock Exchange (stock code: 002390). Mr. Yin served as a co-chairman of the Fund of Funds Professional Committee of Asset Management Associate of China from 2017 to August 2021. He was named as one of the Top 20 China's Best Private Equity Investors in 2017 and as one of the Top 50 China's Best Private Equity Investors in 2019, respectively, by ChinaVenture Investment Consulting., Ltd., a leading financial services technology enterprise in China's private equity investment industry. Mr. Yin received his MBA degree from China Europe International Business School in Shanghai, China, in July 1997.

Ms. Chia-Yue Chang has been our director since August 2007. She served as the chief marketing officer from January 2017 to February 2021, and served as the general manager of Noah Upright from July 2011 to March 2018 and from March 2019 to December 2020. She now has been serving as the vice director of Noah Upright since July 2021. From March 2021, she has also been serving as the director of the ethics compliance committee (including discipline supervision and compliance), the fairness committee and the sustainable development committee, respectively, of our company. Ms. Chang received her master's degree in library science from University of California, Los Angeles in California, the U.S., in March 1987, and her bachelor's degree in library science from National Taiwan University in Taiwan, in June 1983.

Mr. Neil Nanpeng Shen has been our director since January 2016 and has served as our independent director, and, for purposes of the Hong Kong Listing Rules, a non-executive director. Mr. Shen has been the founding managing partner of Sequoia Capital China, since September 2005. Prior to founding Sequoia Capital China, in 1999, Mr. Shen co-founded Trip.com Group Limited, a leading travel service provider in China, the shares of which are listed on the Nasdaq Stock Market (ticker symbol: TCOM) (previously known as Ctrip.com International, Ltd. (ticker symbol: CTRP)) and the Hong Kong Stock Exchange (stock code: 09961) ("Ctrip"). Mr. Shen served as the president of Ctrip from August 2003 to October 2005 and as the chief financial officer from 2000 to October 2005. Mr. Shen also cofounded and served as non-executive co-chairman of Homeinns Hotel Group, a leading economy hotel chain company in China, which commenced operations in July 2002 and the shares of which were listed on the Nasdaq Stock Market (ticker symbol: HMIN) from October 2006 to April 2016. Mr. Shen previously held or currently holds directorship in the following listed companies during the three years immediately preceding the date of this annual report: (i) an independent non-executive director of Pinduoduo Inc. from April 2018 to November 2022, the shares of which are listed on the Nasdaq Stock Market (ticker symbol: PDD); (ii) a non-executive director of BTG Hotels (Group) Co., Ltd. since January 2017, the shares of which are listed on the Shanghai Stock Exchange (stock code: 600258); (iii) a non-executive director of Meituan since October 2015, the shares of which are listed on the Hong Kong Stock Exchange (stock code: 03690); (iv) a non-executive director of Ninebot Limited since July 2015, the shares of which are listed on the Shanghai Stock Exchange STAR Market (stock code: 689009); (v) an independent non-executive director of Ctrip since October 2008, the shares of which are listed on the Nasdaq Stock Market (ticker symbol: TCOM) and the Hong Kong Stock Exchange (stock code: 09961); (vi) a non-executive director of China Renaissance Holdings Limited from June 2018 to June 2020, the shares of which are listed on the Hong Kong Stock Exchange (stock code: 01911); (vii) a non-executive director of 360 Security Technology Inc. from February 2018 to May 2020, the shares of which are listed on the Shanghai Stock Exchange (stock code: 601360). Mr. Shen received his bachelor's degree in applied mathematics from Shanghai Jiao Tong University in Shanghai, China, in July 1988 and his master's degree from Yale University in November 1992.

Mr. Boquan He has been our director since August 2007 and has served as our independent director since October 2011 under applicable U.S. regulations, and, for purposes of the Hong Kong Listing Rules, a non-executive director. Mr. He is the founder and has been serving as the chairman of the board of directors of Guangdong Nowaday Investment Co., Ltd. since August 2000, a private investment company specializing in greenfield investments in retail and service industries in China. In 1989, he founded and, until 2000, served as the chief executive officer of Guangdong Robust Group, a then renowned food and beverage company which was acquired by Danone Group in 2000. He also serves as the chairman or vice chairman of the board of directors of several privately owned companies in China. Mr. He served as a director of iKang Healthcare Group Inc., the shares of which were previously listed on the Nasdaq Stock Market (ticker symbol: KANG) till its delisting in January 2019, from July 2007 to January 2019. Mr. He received his two-year college graduation certificate from Guangdong Television Public University (currently known as Guangdong Open University) in Guangdong, China, in July 1986.

Ms. May Yihong Wu, has been serving as our independent director since November 2010, and, for purposes of the Hong Kong Listing Rules, an independent non-executive director. Since July 2019, Ms. Wu has been serving as the board adviser of Homeinns Hotel Group, a leading economy hotel chain company in China, the shares of which were listed on the Nasdaq Stock Market (ticker symbol: HMIN) from October 2006 to April 2016, where she also served as the chief strategy officer from May 2010 to June 2019 and chief financial officer from July 2006 to April 2010. Since May 2017, Ms. Wu has been serving as an independent non-executive director, and chairwoman of the audit committee of Swire Properties Limited, a leading real estate developer and manager based in Hong Kong, the shares of which are listed on the Hong Kong Stock Exchange (stock code: 1972). Ms. Wu obtained her MBA degree from the J.L. Kellogg Graduate School of Management (currently known as Kellogg School of Management) at Northwestern University in Illinois, the U.S., in June 1998, her master's degree of arts in economics from Brooklyn College of the City University of New York in New York, the U.S., in June 1993 and her bachelor's degree in biochemistry from Fudan University in Shanghai, China in July 1989.

Mr. Tze-Kaing Yang has served as our independent director and the chairman of the audit committee of our company since May 2015, and, for purposes of the Hong Kong Listing Rules, an independent non-executive director. Since January 2015, Mr. Yang has been serving as the chairman and chief executive officer of Yangtze Associates, a venture capital and private equity fund management company in Taiwan. He has been serving as the director of (i) ASUSTeK Computer Inc., the shares of which are listed on the Taiwan Stock Exchange (stock code: 2357), since July 2016, (ii) Pegatron Corporation, the shares of which are listed on the Taiwan Stock Exchange (stock code: 4105), since June 2016. Mr. Yang served as the deputy minister of finance in Taiwan from July 2003 to May 2004, and as acting chairman of Bank of Taiwan from July 2003 to July 2004. He also served as the managing director of Bank of Taiwan, the president of China Development Industrial Bank and also the executive secretary of National Development Fund in Taiwan. Mr. Yang was appointed an adjunct associate professor of the School of Business Management at National Chengchi University from February 2017 to July 2017, and as an adjunct professor of the Guanghua School of Management at Peking University from September 2001 to August 2003. Mr. Yang received his Ph.D. in business administration from National Chengchi University in Taiwan, in June 1987 and his MBA degree from the University of Illinois at Urbana-Champaign in Illinois, the U.S., in August 1982.

Mr. Jinbo Yao has been our independent director since November 2014, and, for purposes of the Hong Kong Listing Rules, an independent non-executive director. Mr. Yao is a pioneer in China's internet industry. He is the founder and has been serving as the chairman of the board of directors and chief executive officer of 58.com Inc., the shares of which were listed on the New York Stock Exchange (ticker symbol: WUBA) until September 2020, since 2013. Prior to founding 58.com Inc., in 2000, Mr. Yao founded domain.cn, a domain name transaction and value-added service website in China. After domain.cn was acquired by net.cn in September 2000, Mr. Yao served in various managerial roles at net.cn with his last position as a vice president of sales until May 2001. In September 2001, Mr. Yao co-founded the education company Xueda Education Group, the shares of which were listed on the New York Stock Exchange (ticker symbol: XUE) in November 2010 until its delisting in September 2016. Mr. Yao received his bachelor's degrees in marine chemistry and computer application from Ocean University of Qingdao (currently known as Ocean University of China) in Shangdong, China in July 1999.

Dr. Zhiwu Chen has served as our independent director since January 2014, and, for purposes of the Hong Kong Listing Rules, an independent non-executive director. Dr. Chen has been a faculty member at the University of Hong Kong since July 2016, and is currently serving as a director of the Hong Kong Institute for Humanities and Social Sciences (HKIHSS) and the Centre for Quantitative History (CQH), the chair professor of Finance and Cheng Yu-Tung Professor in Finance at the University of Hong Kong. Dr. Chen is a former professor of finance at Yale University from 1999 to 2017. He was also a special-term visiting professor at School of Economics of Peking University and at School of Social Science and School of Economics and Management of Tsinghua University. In 2001, Dr. Chen also cofounded Zebra Capital Management, L.L.C. and remained with the company with the position as chief investment manager until March 2011. Dr. Chen received research awards including the Graham and Dodd Award in 2013 by Financial Analysts Journal, the Pacesetter Research Award in 1999 by Genetic Metabolic Dietitians International, and the Chicago Board Options Exchange Competitive Research Award in 1994 by Pacific-Basin Finance Journal. Dr. Chen was listed as one of the top ten political influencers in China by Burson-Marsteller's 2012 "G20 Influencers" report. Dr. Chen was also one of members of the International Advisory Board of the CSRC from August 2012 to November 2019. Since March 2021, Dr. Chen has been serving as an independent non-executive director at Bairong Inc., the shares of which are listed on the Hong Kong Stock Exchange (stock code: 06608). Since August 2022, Dr. Chen has been serving as an independent non-executive director at GigaCloud Technology Inc., the shares of which are listed on NASDAQ (ticker symbol: GCT). From July 2015 to October 2018, he served as an independent non-executive Director of IDG Energy Investment Limited (previously known as Shun Cheong Holdings Limited), the shares of which are listed on the Hong Kong Stock Exchange (stock code: 00650). From May 2011 to June 2017, he served as an independent non-executive director at PetroChina Company Limited, the shares of which are listed on the Hong Kong Stock Exchange (stock code: 00857), the Shanghai Stock Exchange (stock code: 601857) and the New York Stock Exchange (ticker symbol: PTR). From November 2010 to August 2018, he served as an independent non-executive Director of Bank of Communications Co., Ltd., the shares of which are listed on the Hong Kong Stock Exchange (stock code: 03328) and the Shanghai Stock Exchange (stock code: 601328). Dr. Chen received his Ph.D. in financial economics from Yale University in December 1990, his master's degree in systems engineering from Changsha Institute of Technology (currently known as National University of Defense Technology) in Hunan, China, in January 1986 and his bachelor's degree in computer science from Central South University in Hunan, China, in July 1983.

Mr. Qing Pan has been our chief financial officer since November 2019, and, for purposes of the Hong Kong Listing Rules, a joint company secretary. Prior to taking this role, he served as the chief operating officer of Gopher Asset Management from April 2017 to November 2019, primarily responsible for overseeing fund operations, and leading several specialized teams including finance, due diligence, credit rating and valuation. As a veteran in the investment and finance community, prior to joining our group, Mr. Pan worked at Deloitte for 17 years, including at its Boston office from September 1999 to May 2007, its U.S. headquarter from June 2007 to September 2009, and at its Shanghai office from October 2009 to July 2016 with his last position as an audit partner. During his employment at Deloitte, Mr. Pan was a former member of the accounting research division at U.S. headquarters, and led projects in relation to several Chinese companies' U.S. listings across various industries. Mr. Pan is a certified public accountant in the U.S., mainland China, and Hong Kong. From August 2017 to February 2023, Mr. Pan has served as an independent director of JCET Co., Ltd., the shares of which are listed on the Shanghai Stock Exchange (stock code: 600584). Mr. Pan obtained his master degree of science/MBA in professional accounting from Northeastern University in Massachusetts, the U.S., in September 1999 and his bachelor's degree in teaching Chinese as a foreign language from Beijing Foreign Studies University in Beijing, China, in July 1997.

Mr. Ligao Zhou has been serving as our chief risk management officer since October 2017. Mr. Zhou has 21 years of experience in financial risk management. Prior to joining our group, he worked at JIC Trust Co., Ltd. and served as the head of the Shanghai financial market department (outbound investment division) from September 2016 to September 2017, and the head of risk management department from December 2013 to September 2016. He also served as a risk manager at Ping An Trust Co., Ltd., a subsidiary of Ping An Insurance (Group) Company of China, Ltd., the shares of which are listed on the Hong Kong Stock Exchange (stock code:02318) and the Shanghai Stock Exchange (stock code: 601318), from July 2002 to August 2013. In each of these prior positions above, Mr. Zhou was primarily responsible for risk management. Mr. Zhou has also been certified as a financial risk manager (FRM) by Global Association of Risk Management in April 2010 and a chartered financial analyst (CFA) by the CFA Institute in March 2015. Since December 2017, Mr. Zhou has been serving as independent director of Shenzhen LEDMY CO., Ltd, a light emitting diode service provider in China, and Nirvana Technology (Guangzhou) Co., Ltd., an omni-channel e-commerce operator in China. Mr. Zhou received his MBA degree from China Europe International Business School in Shanghai, China, in August 2017. He also received his master's degree in safety technology and engineering in March 2002 and his bachelor's degree in safety engineering in July 1999, respectively, from Northeastern University in Liaoning, China.

### **Employment Agreements**

We have entered into employment agreements with each of our executive officers. We may terminate an executive officer's employment for cause at any time without remuneration for certain acts of the officer, such as a crime resulting in a criminal conviction, willful misconduct or gross negligence to our detriment, a material breach of the employment agreement or of our corporate and business policies and procedures, or providing services for other entities without our consent. We may also terminate an executive officer's employment by giving one month's notice or by paying a one-time compensation fee equal to one month's salary in lieu of such notice under certain circumstances, such as a failure by such officer to perform agreed-upon duties or the impracticability of the performance caused by a material change of circumstances. An executive officer may terminate his or her employment at any time by giving one month's notice or immediately if we delay in the payment of remuneration, fail to pay social security fees, or fail to provide the necessary working conditions for such officer.

Each executive officer, under his or her employment agreement with us, has agreed to hold any trade secrets, proprietary information, inventions or technical secrets of our company in strict confidence during and after his or her employment. Each officer also agrees that we shall own all the intellectual property developed by such officer during his or her employment. If an officer breaches the above contractual obligations in relation with confidentiality and intellectual property, we are entitled to collect damages from such officer equal to two months' salary for such officer as well as to seek compensation of our actual losses.

Each officer also agrees to refrain from competing with us, directly or indirectly, for two years after his or her termination of employment.

# B. <u>Compensation</u>

For the fiscal year ended December 31, 2020, 2021 and 2022, we paid an aggregate of approximately RMB16.2 million, RMB40.2 million and RMB23.2 million (US\$3.4 million), respectively, in cash to our directors and executive officers. We have not set aside or accrued any amount to provide pension, retirement or other similar benefits to our executive officers and directors. Our PRC subsidiaries and Consolidated Affiliated Entities are required by law to make contributions equal to certain percentages of each employee's salary for his or her pension insurance, medical insurance, unemployment insurance and other statutory benefits and a housing provident fund.

### **Share Incentive Plans**

We currently grant share incentive awards pursuant to our 2022 Share Incentive Plan, or the 2022 Plan. We previously granted awards under our 2008 Share Incentive Plan, or the 2008 Plan, and 2010 Share Incentive Plan, or the 2010 Plan, until those plans were terminated upon the adoption of the 2017 Plan. On December 16, 2022, our shareholders approved a new Share Incentive Plan, or the 2022 Plan, and effective on December 23, 2022 ("Effective Date"). The 2022 Plan replaces our 2017 Plan, and the 2017 Plan shall continue to govern adwards granted prior to Effective Date, but no new awards shall be granted under the 2017 Plan following the Effective Date. The purpose of our share incentive plans is to attract and retain the best available personnel by linking the personal interests of the members of the board, employees and service providers to the success of our shareholders. The Plan is further intended to provide flexibility to the Company in its ability to motivate, attract, and retain the services of members of the board, employees, and service providers upon whose judgment, interest, and special effort the successful conduct of the Company's operation is largely dependent

#### The 2022 Plan

Under the 2022 Plan, the maximum number of shares in respect of which options, restricted shares, or restricted share units and other forms of share awards may be granted is 3,000,000 ordinary shares (the "Scheme Mandate Limite"). Within the Scheme Mandate Limite, the maximum aggregate number of Shares which may be issued pursuant to all Awards to be granted to service providers under the Plan initially as of the date of approval of the Plan shall be 60,000. As of December 31, 2022, no options to purchase ordinary shares or restricted shares had been issued under the 2022 Plan.

*Types of Awards*. The following briefly describes the principal features of the various awards that may be granted under the 2022 Plan.

- *Options*. Options provide for the right to purchase a specified number of our ordinary shares at a specified price and usually will become exercisable at the discretion of our plan administrator in installments after the grant date. The option exercise price shall be paid in cash. The vesting period of an award of option shall not be less than 12 months from the date of such award.
- *Restricted Shares.* A restricted share award is the grant of our ordinary shares which are subject to certain restrictions and may be subject to risk of forfeiture. Unless otherwise determined by our Committee, a restricted share is nontransferable and may be forfeited or repurchased by us upon termination of employment or service during a restricted period. Our Committee may also impose other restrictions on the restricted shares, such as limitations on the right to vote or the right to receive dividends.
- *Restricted Share Units.* A restricted share unit is a grant valued in terms of our ordinary shares, but shares are not issued at the time of the grant. After the recipient of a unit satisfies the vesting requirement, we will distribute shares or the cash equivalent of the number of shares used to value the unit, depending on the terms of the award. Vesting requirements are determined by our Committee, but shall not less than 12 months from the date of grant of such Award.
- Share Appreciation Right. A share appreciation right is a right granted to receive a payment equal to the excess of the fair market value of a specified number of ordinary shares on the date the award is exercised over the fair market value on the date the award was granted as set forth in the applicable award agreement. Vesting requirements are determined by our Committee, but shall not less than 12 months from the date of grant of such Award.

*Plan Administration.* The Plan shall be administered by a committee of one or more members of the Board (the "Committee") to whom the Board shall delegate the authority to grant or amend Awards to Participants other than any of the Committee members. Any grant or amendment of Awards to any Committee member shall then require an affirmative vote of a majority of the Board members who are not on the Committee.

*Award Agreement*. All options shall be evidenced by an Award Agreement between the Company and the Participant. The Award Agreement shall include such additional provisions as may be specified by the Committee.

*Option Exercise Price*. The exercise price per Share or ADS subject to an option shall be determined by the Committee at the time the option is granted and set forth in the Award Agreement which may be a price related to the Fair Market Value of the NYSE-traded ADSs (two NYSE-traded ADSs representing one Shares), applicable; provided, however, that the exercise price shall not be less than the higher of (i) the Fair Market Value of an NYSE-traded ADS (two NYSE-traded ADSs representing one Share) on the date of grant (which must be a trading day for the NYSE) and (ii) the average Fair Market Value of an NYSE-traded ADS (two NYSE-traded ADS (two NYSE-traded ADSs representing one Share) for the five trading days for the NYSE immediately preceding the date of grant (or, if greater, the par value of a Share on such date(s)).

*Eligibility*. Persons eligible to participate in this Plan include employee participants, related entity participants, and service providers, as determined by the Committee.

*Service Provider.* Includs but not limited to any consultant, independent contractor or agent who (i) provides advisory services, consultancy services, sales and marketing services, technology services, administrative services to the Company as consultants, independent contractors or agents where the continuity and frequency of their services are akin to those of employees, (ii) provides services in the wealth and asset management industry related projects of the Group, or (iii) provides advisory services and consultancy services after stepping down from an employment or director position with the Group, but excluding placing agents or financial advisers providing advisory services for fundraising, mergers or acquisitions and professional service providers, such as auditors or valuers who provide assurance or are required to perform their services with impartiality and objectivity.

Term of the Awards. The term of each grant of option or restricted shares shall be determined by the Committee.

*Vesting Schedule*. In general, the Committee determines the vesting schedule, which is set forth in the Award Agreement, and shall not less than 12 months from the date of grant of such Award.

*Transfer Restrictions*. The Participant shall give the Company prompt notice of any disposition of Shares acquired by exercise of an Incentive Share Option within (i) two years from the date of grant of such Incentive Share Option or (ii) one year after the delivery of such Shares to the Participant. The Committee, in its discretion, may impose restrictions on Shares acquired pursuant to the exercise of an Option as it determines to be desirable, including, without limitation, restrictions relating to disposition of the shares, forfeiture restrictions and such other factors as the Committee determines to be appropriate.

*Termination*. The Plan will expire on, and no Award may be granted pursuant to the Plan after, the tenth anniversary of the Effective Date. Any Awards that are outstanding on the tenth anniversary of the Effective Date shall remain in force according to the terms of the Plan and the applicable Award Agreement.

# The 2017 Plan

Under the 2017 Plan, the maximum number of shares in respect of which options, restricted shares, or restricted share units and other forms of share awards may be granted is 2,800,000 ordinary shares. As of December 31, 2022, there were 645,823 options to purchase ordinary shares outstanding, and 89,855 restricted shares had been issued and were outstanding under the 2017 Plan.

*Types of Awards*. The following briefly describes the principal features of the various awards that may be granted under the 2017 Plan.

- *Options.* Options provide for the right to purchase a specified number of our ordinary shares at a specified price and usually will become exercisable at the discretion of our plan administrator in installments after the grant date. The option exercise price shall be paid in cash.
- *Restricted Shares*. A restricted share award is the grant of our ordinary shares which are subject to certain restrictions and may be subject to risk of forfeiture. Unless otherwise determined by our plan administrator, a restricted share is nontransferable and may be forfeited or repurchased by us upon termination of employment or service during a restricted period. Our plan administrator may also impose other restrictions on the restricted shares, such as limitations on the right to vote or the right to receive dividends.
- *Restricted Share Units.* A restricted share unit is a grant valued in terms of our ordinary shares, but shares are not issued at the time of the grant. After the recipient of a unit satisfies the vesting requirement, we will distribute shares or the cash equivalent of the number of shares used to value the unit, depending on the terms of the award. Vesting requirements are determined by our plan administrator.
- Share Appreciation Right. A share appreciation right is a right granted to receive a payment equal to the excess of the fair market value of a specified number of ordinary shares on the date the award is exercised over the fair market value on the date the award was granted as set forth in the applicable award agreement. Vesting requirements are determined by our plan administrator.

*Plan Administration*. The plan administrator is our board of directors, or a committee designated by our board of directors. The plan administrator will determine the provisions and terms and conditions of each grant.

*Offer Letter*. Options or restricted shares granted under the plan are evidenced by an offer letter that sets forth the terms, conditions, and limitations for each grant.

*Option Exercise Price*. The exercise price subject to an option shall be determined by the plan administrator and set forth in the offer letter.

Eligibility. We may grant awards to our directors, officers, employees, consultants and advisers.

Term of the Awards. The term of each grant of option or restricted shares shall be determined by the plan administrator.

Vesting Schedule. In general, the plan administrator determines the vesting schedule, which is set forth in the offer letter.

*Transfer Restrictions*. Awards for options may not be transferred to any third party in any manner by the award holders and may be exercised only by such holders.

*Termination*. Unless terminated earlier, the 2017 Plan will terminate automatically on December 29, 2027. Our board of directors has the authority to amend or terminate the plan. However, no such action may adversely affect in any material way any awards previously granted unless agreed by the recipient.

# Table of Contents

The following table summarizes, as of December 31, 2022, the outstanding options granted to our executive officers, directors, and other individuals as a group under the 2017 plan.

Name	Class A Ordinary Shares Underlying Options Awarded	Exercise Price - (US\$/ ADS)	Date of Grant	Date of Expiration
Jingbo Wang	*	37.63	September 1, 2018	September 1, 2028
Zhe Yin	*	37.63	September 1, 2018	September 1, 2028
Chia-Yue Chang	*	37.63	September 1, 2018	September 1, 2028
Qing Pan	*	37.63	September 1, 2018	September 1, 2028
Ligao Zhou	*	37.63	September 1, 2018	September 1, 2028
Jingbo Wang	*	14.53	July 13, 2022	July 13, 2032
Zhe Yin	*	14.53	July 13, 2022	July 13, 2032
Qing Pan	*	14.53	July 13, 2022	July 13, 2032
Ligao Zhou	*	14.53	July 13, 2022	July 13, 2032
Other Individuals as a Group	*	37.63	September 1, 2018	September 1, 2028
Other Individuals as a Group	*	23.68	December 1, 2020	December 1, 2034
Other Individuals as a Group	*	35.52	April 6, 2021	April 6, 2035
Other Individuals as a Group	*	35.52	April 12, 2021	April 12, 2031
Other Individuals as a Group	*	35.52	April 26, 2021	April 26, 2035
Other Individuals as a Group	*	35.24	June 2, 2021	June 2, 2031
Other Individuals as a Group	*	30.88	August 25, 2021	August 25, 2031
Other Individuals as a Group	*	29.70	October 25, 2021	October 25, 2031
Other Individuals as a Group	*	14.53	July 13, 2022	July 13, 2032
Other Individuals as a Group	*	10.57	October 3, 2022	October 3, 2033
Other Individuals as a Group	*	10.50	November 1, 2022	November 1, 2033

# Notes:

\* Less than 1% of our total outstanding share capital.

The following table summarizes, as of December 31, 2022, the outstanding restricted shares issued to our executive officers, directors, and other individuals as a group under the 2017 plan.

Name	Restricted Shares	Date of Issuance
Tze-Kaing Yang	*	August 29, 2021
Zhiwu Chen	*	December 14, 2021
May Yihong Wu	*	November 16, 2022
Other Individuals as a Group	*	August 10, 2020
Other Individuals as a Group	*	November 11, 2020
Other Individuals as a Group	*	December 1, 2020

Notes:

\* Less than 1% of our total outstanding share capital.

# The 2010 Plan

Although the 2010 Plan has been terminated, the outstanding awards previously granted under that plan remain effective and will continue to be governed by the terms and conditions of the 2010 Plan. As of December 31, 2022, options to purchase an aggregate of 279,650 ordinary shares have been granted and were outstanding and no restricted shares had been issued and were outstanding under the 2010 Plan.

The following table summarizes, as of December 31, 2022, the outstanding options granted to our executive officers, directors, and other individuals as a group under the 2010 plan.

Name	Class A Ordinary Shares Underlying Options Awarded	Exercise Price (US\$/ ADS)	Date of Grant	Date of Expiration
Jingbo Wang	*	13.91	April 15, 2014	April 15, 2024
	*	17.37	May 5, 2015	May 5, 2025
	*	19.36	July 1, 2016	July 1, 2026
	*	22.92	July 1, 2017	July 1, 2027
Zhe Yin	*	13.91	April 15, 2014	April 15, 2024
	*	17.37	May 5, 2015	May 5, 2025
	*	19.36	July 1, 2016	July 1, 2026
	*	22.92	July 1, 2017	July 1, 2027
Chia-Yue Chang	*	17.37	May 5, 2015	May 5, 2025
	*	19.36	July 1, 2016	July 1, 2026
	*	22.92	July 1, 2017	July 1, 2027
Other Individuals as a Group	*	13.91~22.92	April 15, 2014 to July 1, 2017	April 15, 2024 to July 1, 2027

Notes:

\* Less than 1% of our total outstanding share capital.

### C. Board Practices

### **Board of Directors**

Our board of directors consists of nine directors. A director is not required to hold any shares in our company to qualify to serve as a director. A director who is in any way, whether directly or indirectly, interested in a contract or proposed contract with our company is required to declare the nature of his interest at a meeting of our directors and may vote with respect to any contract, proposed contract or arrangement notwithstanding that he is interested therein, and if he does so his vote shall be counted and he may be counted in the quorum at any meeting of our directors at which such contract or proposed contract or arrangement is considered. Our board of directors may exercise all the powers of our company to borrow money and to mortgage or charge its undertaking, property and uncalled capital or any part thereof, and to issue debentures, debenture stock and other securities whenever money is borrowed or as security for any debt, liability or obligation of our company or of any third party. The remuneration to be paid to the directors is determined by the board of directors. There is no age limit requirement for directors.

### **Committees of the Board of Directors**

We established an audit committee, a compensation committee and a corporate governance and nominating committee under the board of directors in November 2010. We adopted a charter for each of the three committees. Each committee's members and functions are described below.

*Audit Committee*. Our audit committee consists of Mr. Tze-Kaing Yang, Dr. Zhiwu Chen and Ms. May Yihong Wu, and is chaired by Mr. Tze-Kaing Yang. Each member of our audit committee satisfies the "independence" requirements of Section 303A of the Corporate Governance Rules of the NYSE and meet the independence standards under Rule 10A-3 under the Exchange Act. We have determined that each member of our audit committee qualifies as an "audit committee financial expert." The audit committee is responsible for, among other things:

- selecting the independent registered public accounting firm and pre-approving all auditing and non-auditing services permitted to be performed by the independent registered public accounting firm;
- reviewing with the independent registered public accounting firm any audit problems or difficulties and management's response;
- discussing the annual audited financial statements with management and the independent registered public accounting firm;
- reviewing major issues as to the adequacy of our internal controls and any special audit steps adopted in light of material control deficiencies;
- annually reviewing and reassessing the adequacy of our audit committee charter;
- meeting separately and periodically with management and the independent registered public accounting firm;
- reporting regularly to the board; and
- reviewing and approving certain proposed related party transactions, as defined in Item 404 of Regulation S-K under the Securities Act.

*Compensation Committee*. Our compensation committee consists of Ms. May Yihong Wu, Mr. Tze-Kaing Yang and Mr. Boquan He, and is chaired by Ms. May Yihong Wu. Each member of our compensation committee satisfies the "independence" requirements of Section 303A of the Corporate Governance Rules of the NYSE. The compensation committee assists the board in reviewing and approving the compensation structure, including all forms of compensation, relating to our directors and executive officers. Our chief executive officer may not be present at any committee meeting during which her compensation is deliberated upon. The compensation committee is responsible for, among other things:

- reviewing the total compensation package for our most senior executives and making recommendations to the board with respect to it;
- approving and overseeing the total compensation package for our executives other than the three most senior executives;
- · reviewing the compensation of our directors and making recommendations to the board with respect to it; and
- periodically reviewing and approving any long-term incentive compensation or equity plans, programs or similar arrangements, annual bonuses, and employee pension and welfare benefit plans.

*Corporate Governance and Nominating Committee*. Our corporate governance and nominating committee consists of Ms. Jingbo Wang, Dr. Zhiwu Chen and Ms. May Yihong Wu, and is chaired by Ms. Jingbo Wang. Each of Dr. Zhiwu Chen and Ms. May Yihong Wu satisfies the "independence" requirements of Section 303A of the Corporate Governance Rules of the NYSE. The corporate governance and nominating committee assists the board of directors in identifying individuals qualified to become our directors and in determining the composition of the board and its committees. The corporate governance and nominating committee is responsible for, among other things:

- identifying and recommending to the board nominees for election or re-election to the board, or for appointment to fill any vacancy;
- reviewing annually with the board the current composition of the board in light of the characteristics of independence, age, skills, experience and availability of service to us;
- identifying and recommending to the board the directors to serve as members of the board's committees;
- advising the board periodically with respect to significant developments in the law and practice of corporate governance as well as our compliance with applicable laws and regulations, and making recommendations to the board on all matters of corporate governance and on any corrective action to be taken; and
- monitoring compliance with our code of business conduct and ethics, including reviewing the adequacy and effectiveness of our procedures to ensure proper compliance.

#### **Duties of Directors**

Under Cayman Islands law, our directors owe to us fiduciary duties, including a duty of loyalty, a duty to act honestly and a duty to act in what they consider in good faith to be in our best interests. Our directors must also exercise their powers only for a proper purpose. Our directors also have a duty to exercise the skill they actually possess and such care and diligence that a reasonably prudent person would exercise in comparable circumstances. It was previously considered that a director need not exhibit in the performance of his duties a greater degree of skill than what may reasonably be expected from a person of his knowledge and experience. However, English and Commonwealth courts have moved towards an objective standard with regard to the required skill and care, and these authorities are likely to be followed in the Cayman Islands. In fulfilling their duty of care to us, our directors must ensure compliance with our memorandum and articles of association. Our company has the right to seek damages if a duty owed by our directors, or any of them, is breached.

## **Terms of Directors and Officers**

Our officers are appointed by and serve at the discretion of the board of directors. Each directors shall hold office until the expiration of his term and until his successor shall have been elected and qualified. Our directors, including those appointed for a specific term, are subject to retirement by rotation at least once every three years. A director may be removed from office at any time by an ordinary resolution of our shareholders before the expiration of his term. A director's office will be vacated if such director (i) dies, becomes bankrupt or makes any arrangement or composition with his creditors; (ii) is found to be or becomes of unsound mind; (iii) resigns his office by notice in writing to our company; or (iv) is removed from office pursuant to our memorandum and articles of association or the laws of Cayman Islands.

We have no service contracts with any of our directors that provide benefits to them upon termination.

# D. <u>Employees</u>

We had 2,960, 3,148 and 2,884 employees as of December 31, 2020, 2021 and 2022, respectively, including 1,231, 1,316 and 1,276 relationship managers during the same periods, respectively. The following table sets forth the breakdown of our full-time employees by function as of December 31, 2022:

Business Segments	Number of Employees	% of Total
Wealth management	510	17.7
Relationship managers	1,276	44.2
Asset management	161	5.6
Overseas	207	7.2
Research and development	344	11.9
Risk management and compliance	88	3.1
Administrative support	298	10.3
Total	2,884	100.0 %

We believe we offer our employees competitive compensation packages and a dynamic work environment that encourages initiative and is based on merit. As a result, we have generally been able to attract and retain qualified personnel and maintain a stable core management team.

As required by regulations in China, we participate in various employee social security plans that are organized by municipal and provincial governments, including endowment insurance, unemployment insurance, maternity insurance, employment injury insurance, medical insurance and housing provident fund. We are required under Chinese law to make contributions to employee benefit plans at specified percentages of the salaries, bonuses and certain allowances of our employees, up to a maximum amount specified by the local government from time to time.

We believe that we maintain a good working relationship with our employees and we have not experienced any significant labor disputes.

## E. Share Ownership

The following table sets forth information with respect to the beneficial ownership of our ordinary shares as of December 31, 2022, by:

- each of our directors and executive officers; and
- each person known to us to own beneficially more than 5.0% of our ordinary shares.

As of December 31, 2022, we had 31,301,932 ordinary shares outstanding. Beneficial ownership is determined in accordance with the rules and regulations of the SEC. In computing the number of shares beneficially owned by a person and the percentage ownership of that person, we have included shares that the person has the right to acquire within 60 days of the date of this annual report, including through the exercise of any option, warrant or other right or the conversion of any other security. These shares, however, are not included in the computation of the percentage ownership of any other person.

	Ordinary Shares Beneficailly owned	
	Number	%
Directors and Executive Officers:		
Jingbo Wang <sup>(1)</sup>	6,837,644	21.8
Zhe Yin <sup>(2)</sup>	1,701,800	5.4
Boquan He <sup>(3)</sup>	1,639,872	5.2
Chia-Yue Chang <sup>(4)</sup>	2,064,051	6.6
Neil Nanpeng Shen <sup>(5)</sup>	1,852,261	5.9
May Yihong Wu	*	*
Tze-Kaing Yang	*	*
Jinbo Yao	*	*
Zhiwu Chen	*	*
Qing Pan	*	*
Ligao Zhou	*	*
All Directors and Officers as a Group	14,224,595	45.4
Principal Shareholders:		
Jing Investors Co., Ltd. <sup>(6)</sup>	6,805,144	21.7
Yiheng Capital Partners, L.P. <sup>(7)</sup>	3,359,861	10.7
FIL Limited <sup>(8)</sup>	2,468,706	7.9
Jia Investment Co., Ltd. <sup>(9)</sup>	2,064,051	6.6
Yin Investment Co., Ltd. <sup>(10)</sup>	1,701,800	5.4
Investment funds affiliated with Sequoia Capital China <sup>(11)</sup>	1,650,000	5.3
Quan Investment Co., Ltd. <sup>(12)</sup>	1,639,872	5.2

Notes:

- (2) Represents 1,701,800 ordinary shares and options to acquire ordinary shares owned by Yin Investment Co., Ltd., a British Virgin Islands company wholly owned and controlled by Mr. Zhe Yin.
- (3) Represents 1,639,872 ordinary shares held by Quan Investment Co., Ltd., a British Virgin Islands company wholly owned and controlled by Mr. Boquan He.
- (4) Represents 2,064,051 ordinary shares and options to acquire ordinary shares owned by Jia Investment Co., Ltd., a British Virgin Islands company wholly owned and controlled by Ms. Chia-Yue Chang

<sup>\*</sup> Less than 1% of our total outstanding ordinary shares.

<sup>(1)</sup> Represents 6,805,144 ordinary shares and options to acquire ordinary shares owned by Jing Investors Co., Ltd., a British Virgin Islands company wholly owned and controlled by Ms. Jingbo Wang and 32,500 ordinary shares owned by Jingbo Wang.

<sup>(5)</sup> Includes certain shares held by investment funds affiliated with Sequoia Capital China. See footnote 11 below.

<sup>144</sup> 

- (6) Jing Investors Co., Ltd., or Jing Investors, is a British Virgin Islands company wholly owned by Ark Trust (Hong Kong) Limited, or Ark Trust, in its capacity as trustee of the Jing Family Trust, or the Trust, constituted under the laws of Hong Kong, with Ms. Wang as the settlor and Ms. Wang and her family members as the beneficiaries. The Trust was established for the purposes of Ms. Wang's wealth management and family succession planning. Jing Investors is directly wholly owned by Magic Beams Enterprises Ltd., a British Virgin Islands company, which is in turn wholly owned by Art Trust, a professional trustee company. Ark Trust as trustee of the Trust has no power to dispose of the ordinary shares held by Jing Investors except upon written instruction by Ms. Wang, or to avoid adverse impact on the reputation of Ark Trust or any of its associates. Jing Investors is the record owner of 6,805,144 ordinary shares. Ms. Wang is the sole director of Jing Investors and as such has power to vote and dispose of the ordinary shares held by Jing Investors. The registered address of Jing Investors Co., Ltd. is Vistra Corporate Services Centre, Wickhams Cay II, Road Town, Tortola, VG1110, British Virgin Islands.
- (7) Represents 3,359,861 ordinary shares beneficially owned by Yiheng Capital Partners, L.P. as of December 31, 2022, as reported in a Schedule 13G jointly filed by Yiheng Capital Management, LP, Yiheng Capital, LLC and Yiheng Capital Partners, L.P., among other reporting persons, with the SEC on February 14, 2023. Yiheng Capital Partners, L.P. is a Delaware limited partnership managed by Yiheng Capital Management, LP, a Delaware limited partnership. Yuanshan Guo is the managing member of Yiheng Capital Management, LP. The registered address of Yiheng Capital Partners, L.P. is 101 California Street, Suite 2880, San Francisco, CA 94111.
- (8) Represents 2,468,706 ordinary shares beneficially owned by FIL Limited, or FIL, and its direct and indirect subsidiaries as of December 31, 2022, as reported in a Schedule 13G filed by FIL Limited with the SEC on February 9, 2023. FIL is a Bermuda incorporated company and its registered address is Pembroke Hall, 42 Crow Lane, Hamilton, Bermuda, HM19.
- (9) Jia Investment Co., Ltd. is a British Virgin Islands company wholly owned and controlled by Ms. Chia-Yue Chang. The registered address of Jia Investment Co., Ltd. is Coastal Building, Wickhams Cay II, P.O. Box 2221, Road Town, Tortola, British Virgin Islands.
- (10) Yin Investment Co., Ltd., or Yin Investment, is a British Virgin Islands company wholly owned by ARK Trust (Hong Kong) Limited in its capacity as trustee of the Safe Harbor Trust (the "Trust") constituted under the laws of Hong Kong, with Mr. Yin Zhe as the settlor and Mr. Yin Zhe and his family members as the beneficiaries. Yin Investment is directly wholly owned by Rhythm Profit Investment Limited, a British Virgin Islands company, which is in turn wholly owned by ARK Trust (Hong Kong) Limited, a professional trustee company. Therefore, ARK Trust (Hong Kong) Limited as trustee of the Trust may be considered to indirectly hold the shares of Yin Investment. However, the Trustee disclaims beneficial ownership of all such shares. ARK Trust (Hong Kong) Limited as trustee of the Trust has no power to dispose of the ordinary shares held by Yin Investment except upon written instruction by Mr. Yin Zhe, or to avoid criminal sanction or civil liability to persons not connected with the Trust, or to avoid adverse impact on the reputation of ARK Trust (Hong Kong) Limited or any of its associateswholly owned and controlled by Mr. Zhe Yin. The registered address of Yin Investment Co., Ltd. is Vistra Corporate Services Centre, Wickhams Cay II, Road Town, Tortola, VG1110, British Virgin Islands.
- (11) Represents 1,650,000 ordinary shares in the form of ADSs held by Sequoia Capital China I, L.P., Sequoia Capital China Partners Fund I, L.P., Sequoia Capital China Principals Fund I, L.P. and other affiliates of Sequoia Capital China. The general partner of each of the three Sequoia Capital China funds is Sequoia Capital China Management I, L.P., whose general partner is SC China Holding Limited, a company incorporated in the Cayman Islands. SC China Holding Limited is wholly owned by SNP China Enterprises Limited, a company wholly owned by Mr. Neil Nanpeng Shen. Mr. Shen is a managing partner of Sequoia Capital China, an affiliate of the Sequoia Capital China funds.
- (12) Quan Investment Co., Ltd. is a British Virgin Islands company wholly owned and controlled by Mr. Boquan He. The registered address of Quan Investment Co., Ltd. is Drake Chambers, Tortola, British Virgin Islands.

To our knowledge, as of December 31, 2022, 17,773,145 of our ordinary shares were held by one record holder in the United States, which is Citibank, N. A., the depositary of our ADS program. The number of beneficial owners of our ADSs in the United States is much larger than the number of record holders of our ordinary shares in the United States.

# F. Disclosure of a Registrant's Action to Recover Erroneously Awarded Compensation

Not applicable.

## Item 7. Major Shareholders and Related Party Transactions

## A. <u>Major Shareholders</u>

Please refer to "Item 6. Directors, Senior Management and Employees-E. Share Ownership."

# B. <u>Related Party Transactions</u>

## **Contractual Arrangements**

As to the Contractual Arrangements with Noah Investment and its shareholders, please see "Item 4. Information on the Company —C. Organizational Structure" for a description of the Contractual Arrangements.

## Transactions with Shareholders and Affiliates

For the funds for which Gopher Asset Management and Gopher GP serve as general partners and/or fund managers, we are entitled to receive recurring service fees and performance-based income. Gopher Asset Management is also entitled to receive one-time commissions for fund raising services when distributing the relevant funds to HNW clients.

During the years ended December 31, 2020, 2021 and 2022, related party transactions were as follows:

	Year Ended December 31 (Amount in Thousands)			
	2020 RMB	2021 RMB	2022 RMB	2022 US\$
One-time commissions				
Investee funds of Gopher Asset Management	129,823	140,522	63,809	9,251
Recurring service fees				
Investee funds of Gopher Asset Management	927,611	871,618	768,161	111,373
Wanjia Win-Win Assets Management Co., Ltd ("Wanjia Win-Win")		463		
Sequoia Capital Investment Management (Tianjin) Co., Ltd.	12,411	26,488	16,791	2,434
Investee funds of Gopher GP	302,431	323,691	377,274	54,700
Total recurring service fees	1,242,453	1,222,260	1,162,226	168,507
Performance-based income				
Investee funds of Gopher Asset Management	140,050	166,580	51,304	7,438
Investee funds of Gopher GP	68,946	225,710	74,224	10,762
Total performance-based income	208,996	392,290	125,528	18,200
Other service fees				
Investee funds of Gopher Assets	3,425	5,945		
Investee funds of Gopher GP				
Total other service fees		5,945		
Total	1,584,783	1,761,017	1,351,563	195,958

As of December 31, 2021 and 2022, amounts due from related parties associated with the above transactions were comprised of the following:

	As of December 31, (Amount in Thousands)		
	2021 2022 2022		
	RMB	RMB	US\$
Investee funds of Gopher Assets	320,623	317,969	46,101
Investee funds of Gopher Capital GP Ltd.	97,378	108,090	15,672
Total in gross amounts	418,001	426,059	61,773
Less: allowance for credit losses	(17,343)	(11,872)	(1,721)
Total in net amounts	400,658	414,187	60,052

As of December 31, 2021 and 2022, amounts due from related parties associated with loan distributed were comprised of the following:

	As of December 31, (Amount in Thousands)		
	2021 RMB		
Investee funds of Gopher Assets	18,850	13,940	2,021
Investee funds of Gopher Capital GP Ltd.	44,666	29,091	4,217
Total in gross amounts	63,516	43,031	6,238
Less: allowance for credit losses	(12,785)	(13,794)	(2,000)
Total in net amounts	50,731	29,237	4,238

The terms of the loans are due on demand and most of the loans are interest free.

As of December 31, 2021 and 2022, deferred revenues related to the recurring management fee received in advance from related parties were comprised of the following:

	As of December 31, (Amount in Thousands)		
	2021         2022         2022           RMB         RMB         US\$		
Investee funds of Gopher Asset Management	16,373	10,325	1,497
Investee funds of Gopher GP	738	611	89
Total	17,111	10,936	1,586

During the years ended December 31, 2020, 2021 and 2022, donation made to Shanghai Noah Charity Fund were RMB2.8 million, RMB3.5 million and RMB3.2 million, respectively.

During the years ended December 31, 2020, 2021 and 2022 we paid RMB6.0 million, RMB9.2 million and RMB5.5 million as service fees to Dingnuo for development of an online mutual fund work station for our relationship managers and one-stop service platform for private equity fund managers, respectively.

#### **Employment Agreements**

See "Item 6. Directors, Senior Management and Employees-A. Directors and Senior Management-Employment Agreements."

## **Share Incentives**

See "Item 6. Directors, Senior Management and Employees-B. Compensation-Share Incentive Plans."

# C. Interests of Experts and Counsel

Not applicable.

## Item 8. Financial Information

## A. Consolidated Statements and Other Financial Information

We have appended consolidated financial statements filed as part of this annual report. See "Item 18. Financial Statements."

## Legal Proceedings

## **Camsing Incident**

In early 2018, one of the Consolidated Affiliated Entities of our group, Shanghai Gopher, established credit funds (the "**Camsing Credit Funds**") to allow our clients to invest in account receivables (the "**Camsing Accounts Receivables**") arising from the sale of computer, consumer electronics and communication products by affiliates (the "**Sellers**") of Camsing International Holding Limited ("**Camsing**") to a buyer (the "**Buyer**"). Under this supply chain factoring arrangement, the controlling shareholder and affiliates of Camsing guaranteed to repurchase the Camsing Accounts Receivables from the Camsing Credit Funds if the Buyer failed to settle the Camsing Accounts Receivables upon the relevant due dates.

In 2019, Shanghai Gopher came to suspect that certain Camsing Accounts Receivables did not arise from real commercial transactions between the Sellers and the Buyer. Shanghai Gopher and its affiliate reported the suspected fraudulent activities to the Shanghai Police and Shanghai Office of the CSRC, respectively and initiated legal proceedings to the Sellers, the Buyer and relevant guarantors. These events are collectively referred to as the Camsing Incident (the "**Camsing Incident**").

As of the date of this annual report, a total of 818 clients of Shanghai Gopher who invested in the Camsing Credit Funds were affected, and the outstanding amount of the Camsing Accounts Receivables under the Camsing Credit Funds which are potentially subject to repayment default amounted to RMB3.4 billion.

As a gesture of goodwill, we voluntarily made an ex gratia settlement offer (the "**Offer**") to affected clients. An affected client who accepted the offer shall receive restricted share units ("**RSUs**") that become an ordinary shares holder of our company upon vesting, and in return (i) forego all outstanding legal rights associated with the investment in the Camsing Credit Funds, and (ii) irrevocably release our company and all our affiliated entities and individuals from any and all claims immediately, known or unknown, that relate to the Camsing Credit Funds.

As approved by our Board, new ordinary shares not exceeding 1.6% of the share capital of our company may be issued under the settlement plan annually for ten consecutive years. As of December 31, 2022, 595 of the total of 818 affected clients (approximately 72.7%) had accepted the Offer, representing RMB2.6 billion (US\$0.4 billion) (approximately 75.4%) of the total amount of outstanding Camsing Accounts Receivables. The maximum number of ordinary shares to be issued by our company to these 595 affected clients accounted for approximately 9.3% of the total issued ordinary shares of our company as of December 31, 2022. As of the December 31, 2022, 284,394 RSUs have been vested by the affected clients who accepted the Offer.

We recorded share-based settlement expenses of RMB1,290.8 million for the year ended December 31, 2020 based on the fair value of the RSUs issued to affected clients under the Offer. As we do not preclude the possibility of reaching settlement with such affected clients in the future on similar terms, RMB530.4 million was recorded as contingent liabilities as of December 31, 2020.

Based on the difference between the fair value of the RSUs to be issued under the Offer in 2021 and the corresponding contingent liabilities accrued as of December 31, 2020, we recorded share-based settlement expenses in the amount of RMB19.9 million for the year ended December 31, 2021, and the contingent liabilities for unsettled affected clients was RMB433.3 million as of December 31, 2021. There was no new settlement in 2022.

Although we were not involved in any of the suspected fraudulent activities, we have been proactively assessing the potential legal risks and implications associated with this claim, which is currently at a preliminary stage, and other potential legal proceedings, to protect the best interests of us and our shareholders. We believe that the Camsing Incident did not have a material adverse impact on our total transaction value and we have recovered from the impact of the Camsing Incident to our reputation.

#### **Other Incident**

In December 2022, we received a civil judgment from the Bozhou Intermediate People's Court of Anhui Province (the "First Instance Court"). The judgement related to a civil lawsuit brought by an external institution (the "Plaintiff") against Noah (Shanghai) Financial Leasing Co., Ltd. (the "Defendant", one subsidiary of the Company).

The First Instance Court first accepted the civil lawsuit filed by the Plaintiff against the Defendant in August 2019 respecting the financial consultancy services provided by the Defendant to the Plaintiff on its investment process. The Defendant charged a fee of RMB500,000 for providing such consultancy services to the Plaintiff. In December 2020, the First Instance Court dismissed the Plaintiff's case. In March 2021, the High People's Court of Anhui Province (the "Appellate Court") dismissed the Plaintiff's appeal to the ruling of the First Instance Court. No contingent liabilities with respect to the civil claim were recorded by us as both the First Instance Court and the Appellate Court dismissed the Plaintiff's case.

The Plaintiff subsequently, for the third time, applied for a retrial to the Supreme People's Court. In February 2022, the Supreme People's Court issued an order revoking the aforementioned rulings and remanding the case to the First Instance Court for retrial. While we held the same view as before that the claim of the Plaintiff is without merit and is unfounded, in December 2022, the First Instance Court awarded the Plaintiff monetary damages of RMB99.0 million and corresponding interests (the "First-instance Ruling"). The First-instance Ruling is not yet effective until the appellate process is concluded.

Based on advice from the our PRC counsel to this civil lawsuit, we believe that the First-instance Ruling was reached based on incomplete factual information. The Defendant has already initiated the appeal process with respect to the First-instance Ruling, and intends to vigorously defend against the civil claim from the Plaintiff. As of December 31, 2022, we have reserved a contingent liability of RMB99.0 million (US\$14.4 million) for the judgement in the First-instance Ruling, which remains subject to appeal and applicable post-judgment proceedings.

Other than the matters mentioned above, we are currently not a party to, and we are not aware of any threat of, any judicial, arbitration or administrative proceedings that, in the opinion of our management, are likely to have a material and adverse effect on our business, financial condition or results of operations. We may from time to time be involved in litigation and claims incidental to the conduct of our business. Our businesses are also subject to extensive regulations, which may result in regulatory proceedings against us, See "Item 3. Key Information—D. Risk Factors" above. Litigation or any other legal or administrative proceedings, regardless of the outcome, may result in substantial cost and diversion of our recourses, including our management's time and attention.

## **Dividend Policy**

Our board of directors has complete discretion as to whether to distribute dividends, subject to our articles of association and Cayman Islands law. On August 10, 2022, our board of directors approved and adopted the following dividend policy (the "Dividend Policy"), which aims to provide stable and sustainable returns to the Shareholders. The Dividend Policy has become effective from August 10, 2022. According to the Dividend Policy, in normal circumstances, the annual dividends to be declared and distributed in each calendar year shall be, in principle, no less than 10% of the our non-GAAP net income attributable to the Shareholders of the preceding financial year as reported in the Company's audited annual results announcement, subject to various factors. The dividend under the Dividend Policy proposed and/or declared by the Board for a financial year are deemed as final dividend. Any final dividend will be subject to the Shareholders' approval. We may declare and pay dividends by way of cash or by other means that our board of directors considers appropriate. Such dividend policy shall in no way constitute a legally binding commitment by us in respect of our future dividend and/or in no way obligate us to declare a dividend at any time or from time to time. There can be no assurance that dividends will be paid in any particular amount for any given year. In addition, our shareholders by ordinary resolution may declare a dividend, but no dividend may exceed the amount recommended by our board of directors. Under Cayman Islands law, a Cayman Islands company may pay a dividend on its shares out of either profit or share premium amount, provided that in no circumstances may a dividend be paid if this would result in the company being unable to pay its debts as they fall due in the ordinary course of business. Even if our board of directors decides to pay dividends, the form, frequency and amount will depend upon our future operations and earnings, capital requirements and surplus, general financial condition, contractual restrictions and other factors that the board of directors may deem relevant. If we pay any dividends, our ADS holders will be paid to the same extent as holders of our ordinary shares, subject to the terms of the deposit agreement, including the fees and expenses payable thereunder. See "Item 12. Description of Securities Other than Equity Securities-D. American Depository Shares."

On March 28, 2023, we announced that our board of directors recommended a final dividend in cash of RMB5.5 (equivalent to US\$0.8, or HK\$6.2, based on the effective noon buying rate for December 30, 2022 as set forth in the H.10 statistical release of the U.S. Federal Reserve Board) per ordinary share (tax inclusive) (with an aggregate amount of approximately RMB176.5 million (equivalent to US\$25.6 million, or HK\$199.9 million) (tax inclusive), subject to adjustment to the number of ordinary shares of the company entitled to dividend distribution as of the record date for dividend distribution, and the equivalent U.S. dollars amount and Hong Kong dollars amount are also subject to exchange rate adjustment) in respect of the year ended December 31, 2022 to our shareholders who are entitled to dividends. This recommendation is subject to the approval by our shareholders at the annual general meeting to be held on or around June 12, 2023. If the proposed final dividend is approved by our shareholders, we expect to pay such dividend by August 31, 2023.

For undistributed profits earned from our PRC subsidiaries, we have both the intent and ability to permanently reinvest these undistributed profits.

## B. <u>Significant Changes</u>

Except as disclosed elsewhere in this annual report, we have not experienced any significant changes since the date of our audited consolidated financial statements included in this annual report.

## Item 9. The Offer and Listing

A. Offering and Listing Details

See "-C. Markets."

B. <u>Plan of Distribution</u>

Not applicable.

## C. <u>Markets</u>

Our ADSs have been listed on the New York Stock Exchange since November 10, 2010 under the symbol "NOAH." Two ADSs represent one of our ordinary shares.

Our ordinary shares have been listed on the Hong Kong Stock Exchange since July 13, 2022 under the stock code "6686".

# D. <u>Selling Shareholders</u>

Not applicable.

E. <u>Dilution</u>

Not applicable.

# F. Expenses of the Issue

Not applicable.

## Item 10. Additional Information

A. Share Capital

Not applicable.

## B. <u>Memorandum and Articles of Association</u>

The following are summaries of material provisions of our memorandum and articles of association, as well as the Companies Act (As Revised) of the Cayman Islands, or the Companies Act, insofar as they relate to the material terms of our ordinary shares.

## **Registered Office and Objects**

The registered office of our company is located at the offices of Maples Corporate Services Limited, PO Box 309, Ugland House, Grand Cayman KY1-1104, Cayman Islands as of the date of this annual report, and may be relocated to such other place as our board of directors may from time to time decide. The objects for which our company is established are unrestricted and we have full power and authority to carry out any object not prohibited by the Companies Act or any other law of the Cayman Islands.

## **Board of Directors**

See "Item 6. Directors, Senior Management and Employees-C. Board practices-Board of Directors."

## **Ordinary Shares**

*General.* All of our issued and outstanding ordinary shares are fully paid. Our ordinary shares are issued in registered form, and are issued when registered in our register of shareholders. Our shareholders who are non-residents of the Cayman Islands may freely hold and vote their ordinary shares.

*Dividends*. The holders of our ordinary shares are entitled to such dividends as may be declared by our board of directors, subject to Cayman Islands law and our articles of association. In addition, our shareholders may by ordinary resolution declare a dividend, but no dividend may exceed the amount recommended by our directors. Under Cayman Islands law, a Cayman Islands company may pay a dividend on its shares out of either profit or share premium amount, provided that in no circumstances may a dividend be paid if this would result in the company being unable to pay its debts as they fall due in the ordinary course of business.

*Voting Rights.* Each ordinary share is entitled to one vote on all matters upon which the ordinary shares are entitled to vote. Voting at any shareholders' meeting is by show of hands unless a poll is demanded (before or on the declaration of the result of the show of hands). A poll may be demanded by any one or more shareholders present in person or by proxy entitled to vote and who together hold not less than 10% of the paid up voting share capital of our company. Shareholders may attend any shareholders' meeting in person or by proxy, or if a corporation or other non-natural person, by its duly authorized representative or proxy.

A quorum required for a meeting of shareholders consists of at least one shareholder present in person or by proxy or, if a corporation or other non-natural person, by its duly authorized representative, who hold not less than an aggregate of one-tenth of our voting share capital. Shareholders' meetings may be held annually and may be convened by our board of directors. An annual general meeting shall be called by not less than 21 days' notice in writing and any extraordinary general meeting shall be called by not less than 14 days' notice in writing.

An ordinary resolution to be passed by the shareholders requires the affirmative vote of a simple majority of the votes cast by the shareholders entitled to vote, in person or by proxy, in a general meeting, while a special resolution requires the affirmative vote of no less than three fourths of the votes cast by the shareholders entitled to vote, in person or by proxy, in a general meeting. A special resolution is required for important matters such as a change of name or amendments to our memorandum or articles of association. Holders of the ordinary shares may effect certain changes by ordinary resolution, including increasing the amount of our authorized share capital, consolidating and dividing all or any of our share capital into shares of larger amounts than our existing shares, and canceling any authorized but unissued shares.

*Transfer of Shares.* Our shareholders may transfer all or any of their ordinary shares by an instrument of transfer in writing and executed by or on behalf of the transferor (and if our board of directors require, the transferee).

Our board of directors may decline to register any transfer of any ordinary share which is not fully paid up or on which we have a lien. Our board may also decline to register any transfer of any ordinary share unless (a) the instrument of transfer is lodged with us, accompanied by the certificate for the ordinary shares to which it relates and such other evidence as our board may reasonably require to show the right of the transfer to make the transfer; (b) the instrument of transfer is in respect of only one class of shares, (c) the instrument of transfer is properly stamped, if required, (d) in the case of a transfer to joint holders, the number of joint holders to whom the share is to be transferred does not exceed four; (e) the shares conceded are free of any lien in favor of the Company, and (f) a fee of such maximum sum as the NYSE may determine to be payable, or such lesser sum as our board may from time to time require, is paid to us in respect thereof.

If our board of directors refuses to register a transfer it shall, within two months after the date on which the instrument of transfer was lodged, send to each of the transferor and the transfere notice of such refusal. The registration of transfers may be suspended on 14 days' notice being given by advertisement in such one or more newspapers or by electronic means and the register closed at such times and for such periods as our board may from time to time determine.

*Liquidation.* On a return of capital on winding up or otherwise (other than on conversion, redemption or purchase of shares), assets available for distribution shall be distributed among the holders of the ordinary shares on a pro rata basis, and the liquidator may with the sanction of an ordinary resolution of the shareholders divide amongst the shareholders in specie or in kind the whole or any part of the assets of our company, and may for such purpose set such value as he deems fair upon any property to be divided as aforesaid, and may determine how such division shall be carried out as between our shareholders or different classes of shareholder.

*Redemption, Repurchase and Surrender of Shares.* We may issue shares on terms that are subject to redemption, at our option or at the option of the holders, on such terms and in such manner as may, before the issue of such shares, be determined by our board of directors. Our company may also repurchase any of our shares provided that our shareholders shall have approved the manner of purchase by ordinary resolution or the manner of purchase is in accordance with the provisions of Articles 17 and 17A of our articles of association. Under the Companies Act, the redemption or repurchase of any share may be paid out of our company's profits or out of the proceeds of a fresh issue of shares made for the purpose of such redemption or repurchase, or out of capital (including share premium account and capital redemption reserve) if our company can, immediately following such payment, pay its debts as they fall due in the ordinary course of business. In addition, under the Companies Act no such share may be redeemed or repurchased (a) unless it is fully paid up, (b) if such redemption or repurchase would result in there being no shares outstanding, or (c) if the company has commenced liquidation. In addition, our company may accept the surrender of any fully paid share for no consideration.

*Calls on Shares and Forfeiture of Shares.* Our board of directors may from time to time make calls upon shareholders for any amounts unpaid on their shares in a notice served to such shareholders at least 14 calendar days prior to the specified time of payment. Shares that have been called upon and remain unpaid on the specified time are subject to forfeiture.

Variations of Rights of Shares. If at any time our share capital is divided into different classes or series of shares, all or any of the special rights attached to any class or series of shares may be varied either with the written consent of the holders of not less than three-fourths in the nominal value of the issued shares of that class or series or with the sanction passed at a general meeting of the holders of the shares of that class or series holding shares representing three-fourths in nominal value of the issue shares of that class present in person or by proxy and voting at such general meeting.

Inspection of Books and Records. Holders of our ordinary shares have no general right under Cayman Islands law to inspect or obtain copies of our list of shareholders or our corporate records, subject to certain limited exceptions (including the right to obtain our memorandum and articles of association, our register of mortgages and charges and special resolutions of our shareholders). However, we will provide our shareholders with annual audited financial statements. See "—H. Documents on Display."

Anti-Takeover Provisions. Some provisions of our memorandum and articles of association have the potential to discourage, delay or prevent a change of control of our company or management that shareholders may consider favorable, including provisions that:

- subject to the requirements under the Hong Kong Listing Rules, authorize our board of directors to issue Shares, grant rights
  over existing shares or issue other securities in one or more series as they deem necessary and appropriate and determine
  designations, powers, preferences, privileges and other rights, including dividend rights, conversion rights, terms of
  redemption and liquidation preferences, any or all of which may be greater than the powers and rights associated with the
  Shares held by existing Members, at such times and on such other terms as they think proper; and
- limit the ability of shareholders to call general meetings of shareholders.

However, under Cayman Islands law, our directors may only exercise the rights and powers granted to them under our memorandum and articles of association for a proper purpose and for what they believe in good faith to be in the best interests of our company.

*General Meetings of Shareholders.* Shareholders' meetings may be convened by our board of directors. An annual general meeting shall be called by not less than 21 days' notice in writing and any extraordinary general meeting shall be called by not less than 14 days' notice in writing. A quorum for a meeting of shareholders consists of members holding not less than an aggregate of one-tenth of all voting share capital of our company present in person or by proxy.

## C. <u>Material Contracts</u>

We have not entered into any material contracts other than in the ordinary course of business and other than those described in "Item 4. Information on the Company" or elsewhere in this annual report on Form 20-F.

## D. Exchange Controls

See "Item 4. Information on the Company-B. Business Overview-Regulations in China-Regulations on Foreign Exchange."

## E. <u>Taxation</u>

The following summaries of certain material Cayman Islands, PRC and U.S. federal income tax consequences of an investment in our ADSs or ordinary shares are based upon laws and relevant interpretations thereof in effect as of the date of this annual report, all of which are subject to change. The below summaries are subject in all circumstances to the limitations set forth herein and below. In addition, the below summaries do not deal with all possible tax consequences relating to an investment in our ADSs or ordinary shares, such as the tax consequences under state, local and other tax laws or tax laws of jurisdictions other than the Cayman Islands, the PRC and the United States.

#### **Cayman Islands Taxation**

The Cayman Islands currently levies no taxes on individuals or corporations based upon profits, income, gains or appreciation and there is no taxation in the nature of inheritance tax or estate duty and there are no other taxes likely to be material to us levied by the Government of the Cayman Islands except for stamp duties which may be applicable on instruments executed in, or brought within the jurisdiction of the Cayman Islands. Although it is unlikely that we will be subject to material taxes, there is no assurance that the Cayman Islands government will not impose taxes in the future, which could be material to us. In addition, there may be tax consequences if we are, for example, involved in any transfer or conveyance of immovable property in the Cayman Islands. The Cayman Islands is not party to any double tax treaties that are applicable to any payments made to or by us and there are no exchange control regulations or currency restrictions in the Cayman Islands.

## **People's Republic of China Taxation**

The PRC enterprise income tax is calculated based on the taxable income determined under the PRC laws and accounting standards. Under the EIT Law and the EIT Implementation Rules, all domestic and foreign-invested companies in China are subject to a uniform enterprise income tax at the rate of 25% and dividends from a PRC subsidiary to its foreign parent company are subject to a withholding tax at the rate of 10%, unless such foreign parent company's jurisdiction of incorporation has a tax treaty with China that provides for a reduced rate of withholding tax, or the tax is otherwise exempted or reduced pursuant to the PRC tax laws. Zhong Lun Law Firm advises us that since there is currently no such tax treaty between China and the Cayman Islands, dividends we receive from our PRC subsidiaries will be subject to a 10% withholding tax; in addition, we may be able to enjoy the 5% preferential withholding tax treatment for the dividends we receive from our PRC subsidiaries through Noah Insurance, according to Tax Arrangement between mainland China and Hong Kong, if they satisfy the conditions prescribed under relevant tax rules and regulations, and obtain the approvals as required under those rules and regulations. See "Item 4. Information on the Company—B. Business Overview—Regulations in China—Regulations on Tax."

Under the EIT Law, enterprises organized under the laws of jurisdictions outside China with their "de facto management bodies" located within China may be considered PRC resident enterprises and therefore subject to PRC enterprise income tax at the rate of 25% on their worldwide income. The EIT Implementation Rules define the term "de facto management body" as the management body that exercises full and substantial control and overall management over the business, productions, personnel, accounts and properties of an enterprise. In addition, according to a circular issued by the SAT in April 2009, a foreign enterprise controlled by a PRC company or a PRC company group will be classified as a "resident enterprise" with its "de facto management bodies" located within China if the following requirements are satisfied: (i) the senior management and core management departments in charge of its daily operations function mainly in the PRC; (iii) its financial and human resources decisions are subject to determination or approval by persons or bodies in the PRC; (iii) its major assets, accounting books, company seals, and minutes and files of its board and shareholders' meetings are located or kept in the PRC; and (iv) more than half of the enterprise's directors or senior management with voting rights reside in the PRC. We have evaluated whether we are a PRC resident enterprise and we believe that we are not a PRC resident enterprise for the year ended December 31, 2022.

However, the tax resident status of an enterprise is subject to determination by the PRC tax authorities and uncertainties remain with respect to the interpretation of the term "de facto management bodies". If we are deemed to be a PRC resident enterprise, we will be subject to PRC enterprise income tax at the rate of 25% on our global income. In that case, however, dividend income we receive from our PRC subsidiaries may be exempt from PRC enterprise income tax because the EIT Law and the EIT Implementation Rules generally provide that dividends received from a PRC resident enterprise from its directly invested entity that is also a PRC resident enterprise is exempt from PRC enterprise income tax. However, as there is still uncertainty as to how the EIT Law and the EIT Implementation Rules will be interpreted and implemented, we cannot assure investors in our ADSs or ordinary shares that we are eligible for such PRC enterprise income tax exemptions or reductions for any subsequent taxable year.

Provided that our Cayman Islands holding company, Noah Holdings Limited, is not deemed to be a PRC resident enterprise, holders of our ADSs and ordinary shares who are not PRC residents will not be subject to PRC income tax on dividends distributed by us or gains realized from the sale or other disposition of our shares or ADSs. SAT Circular 7 further clarifies that, if a non-resident enterprise derives income by acquiring and selling shares in an offshore listed enterprise in the public market, such income will not be subject to PRC tax under SAT Circular 7. However, because there is uncertainty as to the application of SAT Circular 7, we and our non-PRC resident investors may be at risk of being required to file a return and being taxed under SAT Circular 7 and we may be required to expend valuable resources to comply with SAT Circular 7 or to establish that we should not be taxed under and SAT Circular 7. See "Item 3. Key Information—D. Risk Factors—Risks Related to Doing Business in China—We face uncertainties with respect to the application of the Circular on Strengthening the Administration of Enterprise Income Tax for Share Transfers by Non-PRC Resident Enterprises."

## **U.S. Federal Income Tax Considerations**

The following is a summary of certain material U.S. federal income tax consequences of an investment in our ADSs or ordinary shares by a U.S. Holder (as defined below) that holds our ADSs or ordinary shares as "capital assets" (generally, property held for investment) within the meaning of Section 1221 of the U.S. Internal Revenue Code of 1986, as amended, or the Code.

#### Table of Contents

This summary is based upon the federal income tax laws of the United States as of the date of this annual report, including the Code, existing and proposed U.S. Treasury regulations promulgated thereunder, administrative pronouncements of the U.S. Internal Revenue Service, or the IRS, and judicial decisions, all as in effect as of the date of this annual report, and all of which may be replaced, revoked, or modified, possibly with retroactive effect, and which replacement, revocation, or modification could significantly affect the tax consequences described below. We have not sought any ruling from the IRS with respect to the statements made and the conclusions reached in the following discussion and there can be no assurance that the IRS or a court will agree with our statements and conclusions.

This summary does not discuss all aspects of U.S. federal income taxation that may be relevant to particular investors in light of their individual circumstances, including investors subject to special tax rules such as: banks and certain other financial institutions; insurance companies; brokers or dealers in stocks, securities, commodities or currencies; persons that use or are required to use a mark-tomarket method of accounting; pension plans; regulated investment companies; real estate investment trusts; cooperatives; tax-exempt entities (including private foundations); persons that own (directly, indirectly, or constructively) ADSs or ordinary shares representing 10% or more of our total voting power or value; investors that hold their ADSs or ordinary shares as part of a straddle, hedge, conversion, constructive sale, or other integrated transaction for U.S. federal income tax purposes; U.S. expatriates; entities subject to the U.S. antiinversion rules; persons subject to the alternative minimum tax provisions of the Code; partnerships or other pass-through entities, or persons holding ADSs or ordinary shares through such entities; persons who acquired ADSs or ordinary shares pursuant to the exercise of an employee equity grant or otherwise as compensation; persons required to accelerate the recognition of any item of gross income with respect to our ADSs or ordinary shares as a result of such income being recognized on an applicable financial statement; or investors that have a functional currency other than the U.S. dollar, all of whom may be subject to tax rules that differ significantly from those summarized below.

In addition, this summary does not address any U.S. federal estate, gift, Medicare, or alternative minimum tax considerations, or any state, local or non-U.S. tax considerations, relating to the ownership or disposition of our ADSs or ordinary shares. Except as specifically described below, this discussion does not address any tax consequences or reporting obligations that may be applicable to persons holding ADSs or ordinary shares through a bank, financial institution or other entity, or a branch thereof, located, organized or resident outside the United States, and does not describe any tax consequences arising in respect of the Foreign Account Tax Compliance Act, or FATCA regime.

If a partnership (including any entity or arrangement treated as a partnership for U.S. federal income tax purposes) is a beneficial owner of our ADSs or ordinary shares, the tax treatment of a partner in the partnership will depend upon the status of the partner and the activities of the partnership. Partnerships or partners in a partnership holding our ADSs or ordinary shares are urged to consult their tax advisors regarding the U.S. federal income tax consequences of acquiring, owning or disposing of our ADSs or ordinary shares.

## THE FOLLOWING DISCUSSION IS FOR INFORMATIONAL PURPOSES ONLY AND IS NOT A SUBSTITUTE FOR CAREFUL TAX PLANNING AND ADVICE. HOLDERS SHOULD CONSULT THEIR TAX ADVISORS WITH RESPECT TO THE APPLICATION OF THE U.S. FEDERAL INCOME TAX LAWS TO THEIR PARTICULAR SITUATIONS, AS WELL AS ANY TAX CONSEQUENCES ARISING UNDER THE U.S. FEDERAL ESTATE OR GIFT TAX LAWS OR THE LAWS OF ANY STATE, LOCAL OR NON-U.S. TAXING JURISDICTION OR UNDER ANY APPLICABLE TAX TREATY.

#### General

For purposes of this summary, a "U.S. Holder" is a beneficial owner of our ADSs or ordinary shares that is, for U.S. federal income tax purposes, (i) an individual who is a citizen or resident of the United States, (ii) a corporation created in, or organized under the laws of, the United States or any state thereof or the District of Columbia, (iii) an estate the income of which is subject to U.S. federal income taxation regardless of its source, or (iv) a trust (A) the administration of which is subject to the primary supervision of a U.S. court and which has one or more U.S. persons (as defined in the Code) who have the authority to control all of its substantial decisions or (B) that has otherwise elected to be treated as a U.S. person (as defined in the Code).

The discussion below assumes that the representations contained in the deposit agreement are true and that the obligations in the deposit agreement and any related agreement have been and will be complied with in accordance with their terms.

# ADSs

For U.S. federal income tax purposes, a U.S. Holder of our ADSs should be treated as the beneficial owner of the underlying shares represented by such ADSs. The remainder of this discussion assumes that a U.S. Holder of the ADSs will be treated in this manner. Accordingly, deposits or withdrawal of shares for ADSs should not be subject to U.S. federal income tax.

#### **Passive Foreign Investment Company**

Based on the market price of our ADSs, the value of our assets and the nature and composition of our income and assets, we believe that we were a passive foreign investment company, or PFIC, for our taxable year ended December 31, 2022. We believe we were also a PFIC for our taxable year ended December 31, 2020, but do not believe we were a PFIC for our taxable year ended December 31, 2021. The IRS does not issue rulings with respect to PFIC status, and we cannot assure you that the IRS, or a court, will agree with any determination we make.

We will be a PFIC for U.S. federal income tax purposes for any taxable year if, applying the applicable look-through rules, either: (1) at least 75% of our gross income for such year is passive income or (2) at least 50% of the value of our assets (generally determined based on an average of the quarterly values of the assets) during such year is attributable to assets that produce passive income or are held for the production of passive income. For this purpose, passive income generally includes dividends, interest, certain types of rents and royalties, annuities, net gains from the sale or exchange of property producing such income, net gains from commodity transactions, net foreign currency gains and net income from notional principal contracts. In addition, cash, cash equivalents, securities held for investment purposes, and certain other similar assets are generally categorized as passive assets.

We will be treated as owning a proportionate share of the assets and earning a proportionate share of the income of any other corporation in which we own, directly or indirectly, at least 25% (by value) of the stock. Although the law in this regard is unclear, we treat the Consolidated Affiliated Entities as being owned by us for U.S. federal income tax purposes because we control their management decisions and because we are entitled to substantially all of the economic benefits associated with them, and, as a result, we consolidate their operating results in our consolidated GAAP financial statements. If it were determined, however, that we are not the owner of our VIEs for U.S. federal income tax purposes, then the nature and composition of our income and assets would change and we would likely be treated as a PFIC for one or more taxable years.

We must make a separate determination after the close of each taxable year as to whether we were a PFIC for that year. Accordingly, we cannot assure you that we will not be a PFIC for our current or any future taxable year. The determination of whether we will be a PFIC for any taxable year may depend in part upon the value of our goodwill and other unbooked intangibles not reflected on our balance sheet (which may depend upon the market price of our ADSs or ordinary shares from time to time, which may fluctuate significantly) and also may be affected by how, and how quickly, we spend our liquid assets and the cash we generate from our operations and raise in any offering.

#### U.S. Federal Income Tax Treatment of a Shareholder of a PFIC

If we are a PFIC for any taxable year (as we believe we were for our taxable year ended December 31, 2020 and December 31, 2022 (but not our taxable year ended December 31, 2021)) during a U.S. Holder's holding period for our ADSs or ordinary shares, then, absent certain elections (including a mark-to-market election, a qualified electing fund election and a deemed sale election, each as described below), such U.S. Holder will generally be subject to adverse tax rules, regardless of whether we remain a PFIC in subsequent taxable years, on (i) any "excess distribution" that we make to the U.S. Holder (which generally means any distribution paid during a taxable year to a U.S. Holder that is greater than 125% of the average annual distributions paid in the three preceding taxable years to the U.S. Holder or, if shorter, the U.S. Holder's holding period for our ADSs or ordinary shares), and (ii) any gain realized on the sale or other disposition, including, under certain circumstances, a pledge, of ADSs or ordinary shares. Under the PFIC rules:

 the excess distribution and/or gain will be allocated ratably over the U.S. Holder's holding period for our ADSs or ordinary shares;

- the amount allocated to the current taxable year and any taxable years in the U.S. Holder's holding period prior to the first taxable year in which we are treated as a PFIC (each such year, a pre-PFIC year) will be taxable as ordinary income; and
- the amount allocated to each prior taxable year other than a pre-PFIC year will be subject to tax at the highest tax rate in effect applicable to the U.S. Holder for that year, and will be increased by an additional tax equal to interest on the resulting tax deemed deferred with respect to each such year.

The tax liability for amounts allocated to years prior to the year of disposition or excess distribution cannot be offset by any net operating losses for such years, and gains (but not losses) from a sale or other disposition of the ADSs or ordinary shares cannot be treated as capital, even if you hold the ADSs or ordinary shares as capital assets.

If we are a PFIC with respect to a U.S. Holder for any taxable year (as we believe we were for our taxable year ended December 31, 2020 and December 31, 2022 (but not our taxable year ended December 31, 2021)) during such U.S. Holder's holding period for our ADSs or ordinary shares and any of our non-U.S. subsidiaries that are corporations (or other corporations in which we directly or indirectly own equity interests) is also a PFIC, such U.S. Holder would generally be treated as owning a proportionate amount (by value) of the shares of each such non-U.S. entity that is a PFIC (each such corporation, a lower tier PFIC) for purposes of the application of these rules. U.S. Holders are strongly encouraged to consult their tax advisors regarding the application of the PFIC rules to any of our lower tier PFICs.

## Mark-to-Market Election

If we are a PFIC with respect to a U.S. Holder for any taxable year (as we believe we were for our taxable year ended December 31, 2020 and December 31, 2022 (but not our taxable year ended December 31, 2021)) during such U.S. Holder's holding period for our ADSs or ordinary shares, then in lieu of being subject to the tax and interest charge rules discussed above, the U.S. Holder may make an election to include gain on our ADSs or ordinary shares as ordinary income under a mark-to-market method, provided that our ADSs or ordinary shares constitute "marketable stock." Marketable stock is stock that is regularly traded on a qualified exchange or other market, as defined in applicable Treasury regulations. Our ADSs, but not our ordinary shares, are listed on the New York Stock Exchange, which is a qualified exchange or other market for these purposes. Consequently, so long as our ADSs remain listed on the New York Stock Exchange and are regularly traded, we expect that a mark-to-market election would be available to a U.S. Holder of our ADSs for each taxable year that we are a PFIC, but no assurances are given in this regard. If a U.S. Holder makes a valid mark-to-market election, the U.S. Holder will generally (i) include in gross income as ordinary income for each taxable year that we are a PFIC the excess, if any, of the fair market value of ADSs held at the end of the taxable year over the adjusted tax basis of such ADSs and (ii) deduct as an ordinary loss the excess, if any, of the adjusted tax basis of such ADSs over the fair market value of such ADSs held at the end of the taxable year, but only to the extent of the net amount previously included in income as a result of the mark-to-market election. The U.S. Holder's adjusted tax basis in such ADSs would be adjusted to reflect any income or loss resulting from the mark-to-market election. If a U.S. Holder makes a valid mark-to-market election, any gain such U.S. Holder recognizes upon the sale or other disposition of our ADSs in a taxable year for which we are a PFIC will be treated as ordinary income and any loss will be treated as ordinary loss, but only to the extent of the net amount previously included in income as a result of the mark-to-market election. If a U.S. Holder makes a valid mark-to-market election and we cease to be a PFIC, the U.S. Holder will not be required to take into account the mark-to-market gain or loss described above during any period for which we are not a PFIC.

Because a mark-to-market election cannot be made for any lower-tier PFICs that we may own, if we were a PFIC for any taxable year, a U.S. Holder that makes a mark-to-market election with respect to our ADSs may continue to be subject to the PFIC rules described above with respect to such U.S. Holder's indirect interest in any investments held by us that are treated as an equity interest in a PFIC for U.S. federal income tax purposes.

U.S. Holders are strongly urged to consult their tax advisors regarding the availability of, the procedure for, and the effect of making, a mark-to-market election, as well as whether making the election would be advisable, including in light of their particular circumstances.

## Qualified Electing Fund Election

In certain circumstances, a shareholder in a PFIC may avoid some of the disadvantageous tax treatment described above by making a "qualified electing fund" election to be taxed currently on its share of the PFIC's undistributed income. However, if we were a PFIC (as we believe we were for our taxable year ended December 31, 2020 and December 31, 2022 (but not our taxable year ended December 31, 2021)), a U.S. Holder would be able to make a qualified electing fund election with respect to our ADSs or ordinary shares only if we agreed to furnish the U.S. Holder annually with a PFIC annual information statement as specified in the applicable Treasury regulations. We currently do not intend to prepare or provide the information necessary for U.S. Holders to make qualified electing fund elections.

## Deemed Sale Election

If we are a PFIC for any taxable year (as we believe we were for our taxable year ended December 31, 2020 and December 31, 2022 (but not our taxable year ended December 31, 2021)) during a U.S. Holder's holding period for our ADSs or ordinary shares, we generally (unless such U.S. Holder makes a valid mark-to-market election with respect to its ADSs, as discussed above) will continue to be treated as a PFIC with respect to such U.S. Holder for all succeeding years, unless we cease to be a PFIC and the U.S. Holder makes a "deemed sale" election with respect to our ADSs or ordinary shares, as applicable. If a U.S. Holder makes such an election, such U.S. Holder will be deemed to have sold its ADSs or ordinary shares at their fair market value, and any gain from such deemed sale would be taxed as an "excess distribution" as described above. Any loss from the deemed sale is not recognized. After the deemed sale election, the U.S. Holder's ADSs or ordinary shares with respect to which such election was made will not be treated as shares in a PFIC unless we subsequently become a PFIC.

# U.S. Holders are strongly urged to consult their tax advisors as to the possibility and consequences of making a deemed sale election.

#### Reporting Requirements

For any taxable year for which we are a PFIC with respect to a U.S. Holder, such U.S. Holder will generally be required to file an annual information return on IRS Form 8621 regarding distributions received on our ADSs or ordinary shares and any gain realized on the disposition of our ADSs or ordinary shares, and certain U.S. Holders will be required to file an annual information return (also on IRS Form 8621) relating to their ownership of our ADSs or ordinary shares. Significant penalties are imposed for failure to file such form. As previously noted, we believe that we were a PFIC for our taxable year ended December 31, 2022.

## U.S. HOLDERS ARE STRONGLY URGED TO CONSULT THEIR TAX ADVISORS REGARDING THE IMPACT OF OUR BEING A PFIC FOR THE TAXABLE YEAR ENDED DECEMBER 31, 2022 ON THEIR INVESTMENT IN OUR ADSS OR ORDINARY SHARES, AS WELL AS THE ASSOCIATED REPORTING REQUIREMENTS AND THE AVAILABILITY, APPLICATION AND CONSEQUENCES OF THE ELECTIONS DISCUSSED ABOVE.

#### Dividends and Other Distributions on our ADSs or Ordinary Shares

Subject to the PFIC rules discussed above, the gross amount of any cash distributions (including the amount of any PRC or other tax withheld) paid with respect to our ADSs or ordinary shares out of our current or accumulated earnings and profits, as determined under U.S. federal income tax principles, will be includible in the gross income of a U.S. Holder as dividend income on the day actually or constructively received by the U.S. Holder, in the case of our ordinary shares, or by the depositary, in the case of our ADSs. However, because we do not intend to determine our earnings and profits on the basis of U.S. federal income tax principles, U.S. Holders should assume that any distribution paid will generally constitute a "dividend" for U.S. federal income tax purposes. Such dividends will not be eligible for the dividends-received deduction generally available to qualifying U.S. corporations under the Code.

A non-corporate U.S. Holder generally will be subject to tax on dividends received from a "qualified foreign corporation" at the reduced U.S. federal tax rate applicable to "qualified dividend income," rather than the marginal tax rates applicable to ordinary income, provided that certain holding period and other requirements are met. If we are neither a PFIC nor treated as such with respect to U.S. Holders (as discussed above) for the taxable year in which the dividend is paid or the preceding taxable year, we will be treated as a qualified foreign corporation with respect to any dividends paid on our ADSs or ordinary shares, provided that (i) the ADSs or ordinary shares are readily tradable on an established securities market in the United States, or (ii) we are eligible for the benefits of a comprehensive tax treaty with the United States that the Secretary of Treasury of the United States determines is satisfactory for this purpose and includes an exchange of information program. As discussed above under "—Passive Foreign Investment Company," we believe that we were a PFIC for our taxable year ended December 31, 2022.

Our ADSs (but not our ordinary shares) are currently listed on the New York Stock Exchange. We believe, though no assurances may be given in this regard, that our ADSs are readily tradable on an established securities market in the United States, and that, if we are not a PFIC nor treated as such with respect to U.S. Holders (as discussed above) for the taxable year in which the dividend is paid or the preceding taxable year, we would therefore be treated as a qualified foreign corporation with respect to any dividends paid on our ADSs, but not with respect to dividends paid on our ordinary shares. In the event we are deemed to be a resident enterprise under the EIT Law (see "—People's Republic of China Taxation" above), we may be eligible for the benefits under the U.S.-PRC income tax treaty, or the Treaty (which the U.S. Treasury Department has determined is satisfactory for this purpose). If we are eligible for such benefits, then dividends that we pay on our ordinary shares, regardless of whether such shares are represented by ADSs, would be eligible for the reduced rates of taxation, subject to applicable limitations (including ineligibility for reduced rates as a result of our being a PFIC for the taxable year in which the dividend is paid or the preceding taxable year).

Even if dividends would be treated as paid by a qualified foreign corporation, a non-corporate U.S. Holder will not be eligible for reduced rates of taxation if it does not hold our ADSs or ordinary shares for more than 60 days during the 121-day period beginning 60 days before the ex-dividend date (disregarding certain periods of ownership while the United States Holder's risk of loss is diminished) or if such U.S. Holder elects to treat the dividend income as "investment income" pursuant to Section 163(d)(4) of the Code. In addition, the rate reduction will not apply to dividends of a qualified foreign corporation if the non-corporate U.S. Holder receiving the dividend is obligated to make related payments with respect to positions in substantially similar or related property. U.S. Holders should consult their tax advisors regarding the availability of the reduced tax rate on any dividends that we pay with respect to our ADSs or ordinary shares in their particular circumstances.

The amount of any dividend income paid in foreign currency will be the U.S. dollar amount calculated by reference to the spot rate in effect on the date of receipt, regardless of whether the payment is in fact converted into U.S. dollars on such date. If the dividend is converted into U.S. dollars on the date of receipt, a U.S. Holder generally should not be required to recognize foreign currency gain or loss in respect of the amount received. A U.S. Holder may have foreign currency gain or loss if the dividend is converted into U.S. dollars after the date of receipt.

Dividends will be treated as foreign-source income, and generally will constitute passive income or in certain cases, general category income, for foreign tax credit purposes. For U.S. federal income tax purposes, the amount of the dividend income will include any amounts withheld in respect of PRC withholding tax, if applicable. See "—People's Republic of China Taxation" above. Subject to applicable limitations, which vary depending upon each U.S. Holder's particular circumstances, if PRC taxes are withheld from dividend payments (at a rate not exceeding the applicable rate provided in the Treaty in the case of a U.S. Holder that is eligible for Treaty benefits), such withheld PRC taxes generally will be creditable against a U.S. Holder's U.S. federal income tax liability. The rules governing foreign tax credits are complex and recently issued Treasury Regulations have introduced additional requirements and limitations to the foreign tax credit rules. U.S. Holder should consult their tax advisors regarding the creditability of foreign taxes in their particular circumstances. In lieu of claiming a credit, a U.S. Holder may elect to deduct any such withheld PRC taxes in computing its taxable income, subject to applicable limitations. An election to deduct foreign taxes instead of claiming foreign tax credits applies to all foreign taxes paid or accrued in the relevant taxable year.

#### Sale, Exchange or Other Taxable Disposition of our ADSs or Ordinary Shares

A U.S. Holder will recognize gain or loss on a sale or exchange of our ADSs or ordinary shares in an amount equal to the difference between the amount realized on the sale or exchange and the U.S. Holder's tax basis in our ADSs or ordinary shares. Subject to the discussion under "—Passive Foreign Investment Company" above, such gain or loss generally will be capital gain or loss. Capital gains of a non-corporate U.S. Holder, including an individual, that has held our ADSs or ordinary shares for more than one year currently are eligible for reduced tax rates. The deductibility of capital losses is subject to limitations.

Any gain or loss that a U.S. Holder recognizes on a disposition of our ADSs or ordinary shares generally will be treated as U.S.source income or loss for foreign tax credit limitation purposes, which could limit the availability of foreign tax credits. However, if we are treated as a PRC resident enterprise for PRC tax purposes and PRC tax is imposed on gain from the disposition of our ADSs or ordinary shares (see "—People's Republic of China Taxation" above), then a U.S. Holder that is eligible for the benefits of the Treaty may elect to treat the gain as PRC-source income for foreign tax credit purposes. If such an election is made, the gain so treated will be treated as a separate class or "basket" of income for foreign tax credit purposes. U.S. Holders should consult their tax advisors regarding the proper treatment of gain or loss, as well as the availability of a foreign tax credit, in their particular circumstances.

## Information Reporting and Backup Withholding

Dividend payments with respect to our ADSs or ordinary shares and proceeds from the sale or other disposition of our ADSs or ordinary shares generally will be subject to information reporting to the IRS and U.S. backup withholding. Backup withholding generally will not apply, however, to a U.S. Holder who furnishes a correct taxpayer identification number and makes any other required certification, or who otherwise establishes an exemption from backup withholding. U.S. Holders should consult their tax advisors regarding the application of the U.S. information reporting and backup withholding rules.

Backup withholding is not an additional tax. Amounts withheld as backup withholding may be credited against a U.S. Holder's U.S. federal income tax liability, and a U.S. Holder may be entitled to obtain a refund of any excess amounts withheld under the backup withholding rules by filing the appropriate claim for refund with the IRS in a timely manner and furnishing any required information.

## Specified Foreign Financial Assets

Individual U.S. Holders and certain domestic entities generally will be required to submit certain information to the IRS with respect to their beneficial ownership of our ADSs or ordinary shares as is necessary to identify the class or issue of which our ADSs or ordinary shares are a part. These requirements are subject to exceptions, including an exception for ADSs or ordinary shares held in accounts maintained by certain financial institutions and an exception applicable if the aggregate value of all "specified foreign financial assets" (as defined in the Code) does not exceed US\$50,000. This law also imposes penalties if a U.S. Holder is required to submit such information to the IRS and fails to do so. U.S. Holders are urged to consult their tax advisors regarding the potential reporting requirements that may be imposed with respect to ownership of our ADSs or ordinary shares.

## F. Dividends and Paying Agents

Not applicable.

G. Statement by Experts

Not applicable.

H. Documents on Display

We are subject to the periodic reporting and other informational requirements of the Exchange Act. Under the Exchange Act, we are required to file reports and other information with the SEC. Specifically, we are required to file annually a Form 20-F no later than four months after the close of each fiscal year, which is December 31. All information filed with the SEC can be obtained over the internet at the SEC's website at www.sec.gov.

Our Internet website is ir.noahgroup.com. We make available on our website our annual reports on Form 20-F and any amendments to such reports as soon as reasonably practicable following the electronic filing of such report with the SEC, all free of charge. In addition, we provide electronic or paper copies of our filings free of charge upon request. The information contained on our website is not part of this or any other report filed with or furnished to the SEC.

As a foreign private issuer, we are exempt from the rules under the Exchange Act prescribing the furnishing and content of quarterly reports and proxy statements, and officers, directors and principal shareholders are exempt from the reporting and short-swing profit recovery provisions contained in Section 16 of the Exchange Act. Our financial statements have been prepared in accordance with GAAP.

We will furnish our shareholders with annual reports, which will include a review of operations and annual audited consolidated financial statements prepared in conformity with GAAP.

## I. <u>Subsidiary Information</u>

For a listing of our subsidiaries, see "Item 4. Information on the Company-C. Organizational Structure."

#### J. <u>Annual Report to Security Holders</u>

Not applicable.

## Item 11. Quantitative and Qualitative Disclosures about Market Risk

#### Foreign Exchange Risk

Our financial statements are expressed in Renminbi, which is our reporting currency. We earn the majority of our revenues and incur the majority of our expenses in Renminbi, and the majority of our sales contracts are denominated in Renminbi. We do not believe that we currently have any significant direct foreign exchange risk and have not used any derivative financial instruments to hedge our exposure to such risk. Although in general, our exposure to foreign exchange risks should be limited, the value of your investment in our ADSs will be affected by the exchange rate between the U.S. dollar and the Renminbi because the value of our business is effectively denominated in Renminbi, while the ADSs will be traded in U.S. dollars.

The value of the Renminbi against the U.S. dollar and other currencies is affected by changes in China's political and economic conditions and by China's foreign exchange policies, among other things. In July 2005, the PRC government changed its decadesold policy of pegging the value of the Renminbi to the U.S. dollar, and the Renminbi appreciated more than 20% against the U.S. dollar over the following three years. Between July 2008 and June 2010, this appreciation halted and the exchange rate between the Renminbi and the U.S. dollar remained within a narrow band. After June 2010, the Renminbi began to appreciate against the U.S. dollar again, although starting from June 2015, the trend of appreciation changed and the Renminbi started to depreciate against the U.S. dollar gradually. It is difficult to predict how market forces or PRC or U.S. government policy may impact the exchange rate between the Renminbi and the U.S. dollar in the future. There still remains significant international pressure on the Chinese government to adopt a substantial liberalization of its currency policy, which could result in further appreciation in the value of the Renminbi against the U.S. dollar.

To the extent that we need to convert U.S. dollars we received from overseas offering into Renminbi for our operations, appreciation of the Renminbi against the U.S. dollar would have an adverse effect on the Renminbi amount we receive from the conversion. As of December 31, 2022, we had an Renminbi or Hong Kong dollar or other non-U.S. dollar denominated cash balance of US\$168.3 million and a U.S. dollar denominated cash balance of US\$168.3 million. Assuming we had converted the U.S. dollar denominated cash balance of US\$168.3 million. Assuming we had converted the U.S. dollar denominated cash balance of US\$168.3 million. Assuming we had converted the U.S. dollar denominated cash balance of US\$168.3 million. Conversely, if we decide to convert our RMB into U.S. dollars for the purpose of making payments for dividends on our ordinary shares or ADSs or for other business purposes, appreciation of the U.S. dollar against the RMB would have a negative effect on the U.S. dollar amount available to us. We have not used any forward contracts or currency borrowings to hedge our exposure to foreign currency exchange risk.

## **Interest Rate Risk**

Our exposure to interest rate risk primarily relates to interest income generated by excess cash, which is mostly held in interest bearing bank deposits.

As of December 31, 2022, we had RMB243.3 million (US\$35.3 million) invested in debt products with a weighted average duration of approximately 0.1 years.

We have not used derivative financial instruments in our investment portfolio. Interest earning instruments carry a degree of interest rate risk. We have not been exposed to, nor do we anticipate being exposed to, material risks due to changes in market interest rates. However, our future interest income may fall short of expectations due to changes in market interest rates.

## Inflation

Inflation in China has not materially impacted our results of operations in recent years. According to the National Bureau of Statistics of China, the year-over-year increase in the consumer price index in 2020, 2021 and 2022 was 2.5%, 0.9% and 2.0%, respectively. Although we have not been materially affected by inflation in the past, we can provide no assurance that we will not be affected in the future by higher inflation rates in China.

## Item 12. Description of Securities Other than Equity Securities

A. Debt Securities

Not applicable.

B. <u>Warrants and Rights</u>

Not applicable.

C. Other Securities

Not applicable.

## D. American Depositary Shares

#### Fees and Charges Our ADS holders May Have to Pay

ADS holders will be required to pay the following service fees to the depository:

Service	Fees
Issuance of ADSs	Up to US\$0.05 per ADS issued
Cancellation of ADSs	Up to US\$0.05 per ADS canceled
• Distribution of cash dividends or other cash distributions	Up to US\$0.05 per ADS held
• Distribution of ADSs pursuant to stock dividends, free stock	
distributions or exercise of rights to purchase additional ADSs	Up to US\$0.05 per ADS held
• Distribution of securities other than ADSs or rights to purchase	
additional ADSs	Up to US\$0.05 per ADS held
• Depositary services	Up to US\$0.05 per ADS held on the applicable record date(s) established by the depositary

As an ADS holder you will also be responsible to pay certain charges such as:

- taxes (including applicable interest and penalties) and other governmental charges;
- such registration fees as may from time to time be in effect for the registration of shares or other deposited securities on the share register and applicable to transfers of shares or other deposited securities to or from the name of the custodian, the depositary or any nominees upon the making of deposits and withdrawals, respectively;
- such cable, telex and facsimile transmission and delivery expenses as are expressly provided in the Deposit Agreement to be at the expense of the person depositing or withdrawing shares or holders and beneficial owners of ADSs;
- the expenses and charges incurred by the depositary in the conversion of foreign currency;
- such fees and expenses as are incurred by the depositary in connection with compliance with exchange control regulations and other regulatory requirements applicable to shares, deposited securities, ADSs and ADRs; and
- the fees and expenses incurred by the depositary, the custodian, or any nominee in connection with the servicing or delivery of deposited securities.

Depositary fees payable upon (i) deposit of shares against issuance of ADSs and (ii) surrender of ADSs for cancellation and withdrawal of deposited securities will be charged by the depositary to the person to whom the ADSs so issued are delivered (in the case of ADS issuances) and to the person who delivers the ADSs for cancellation to the depositary (in the case of ADS cancellations). In the case of ADSs issued by the depositary into DTC or presented to the depositary via DTC, the ADS issuance and cancellation fees will be payable to the depositary by the DTC participant(s) receiving the ADSs from the depositary or the DTC participant(s) surrendering the ADSs to the depositary for cancellation, as the case may be, on behalf of the beneficial owner(s) and will be charged by the DTC participant(s) to the account(s) of the applicable beneficial owner(s) in accordance with the procedures and practices of the DTC participant(s) as in effect at the time. Depositary fees in respect of distributions and the depositary services fee are payable to the depositary by holders as of the applicable ADS Record Date established by the depositary. In the case of distributions of cash, the amount of the applicable depositary fees is deducted by the depositary from the funds being distributed. In the case of distributions other than cash and the depositary service fee, the depositary fees for distributions other than cash and the depositary service fee are charged by the depositary. For ADSs held through DTC, the depositary fees for distributions other than cash and the depositary service fee are charged by the depositary. For ADSs held through DTC, the depositary fees to the beneficial owners for whom they hold ADSs.

In the event of refusal to pay the depositary fees, the depositary may, under the terms of the deposit agreement, refuse the requested service until payment is received or may offset the amount of the depositary fees from any distribution to be made to the ADS holder.

The fees and charges that ADS holders may be required to pay may vary over time and may be changed by us and by the depositary.

The depositary may reimburse us for certain expenses incurred by us in respect of the ADS program established pursuant to the deposit agreement, by making available a portion of the depositary fees charged in respect of the ADS program or otherwise, upon such terms and conditions as we and the depositary may agree from time to time. As described in the deposit agreement, we or the depositary may withhold or deduct from any distributions made in respect of ordinary shares and may sell for the account of a holder any or all of the ordinary shares and apply such distributions and sale proceeds in payment of any taxes (including applicable interest and penalties) or charges that are or may be payable by holders in respect of the ADSs.

#### Fees and Other Payments Made by the Depositary to Us

The depositary has agreed to reimburse us for certain expenses we incur that are related to establishment and maintenance of the ADS program, including investor relations expenses and exchange application and listing fees. There are limits on the amount of expenses for which the depositary will reimburse us, but the amount of reimbursement available to us is not related to the amounts of fees the depositary collects from investors. Reimbursement paid by the depositary was RMB2.9 million (US\$426.7 thousand) in 2022.

## Conversion between ADSs and Shares Trading in Hong Kong

#### Dealings and Settlement of Shares in Hong Kong

Our Shares trade on the Hong Kong Stock Exchange in board lots of 20 Shares. Dealings in our Shares on the Hong Kong Stock Exchange are conducted in Hong Kong dollars.

The transaction costs of dealings in our Shares on the Hong Kong Stock Exchange include:

- Hong Kong Stock Exchange trading fee of 0.00565% of the consideration of the transaction, charged to each of the buyer and seller;
- SFC transaction levy of 0.0027% of the consideration of the transaction, charged to each of the buyer and seller;
- AFRC Transaction Levy of 0.00015%, charged per side of the consideration of a transaction, collected for the Accounting and Financial Reporting Council (AFRC) (formerly known as Financial Reporting Council (FRC));
- transfer deed stamp duty of HK\$5.00 per transfer deed (if applicable), payable by the seller;
- ad valorem stamp duty at a total rate of 0.26% of the consideration for, or (if greater) the value of, the Shares transferred, with 0.13% payable by each of the buyer and seller;
- stock settlement fee, which is currently 0.002% of the gross transaction value, subject to a minimum fee of HK\$2.00 and a maximum fee of HK\$100.00 per side per trade;
- brokerage commission, which is freely negotiable with the broker; and
- the Hong Kong Share Registrar will charge between HK\$2.50 to HK\$20.00, depending on the speed of service (or such higher fee as may from time to time be permitted under the Hong Kong Listing Rules), for each transfer of Shares from one registered owner to another, each share certificate canceled or issued by it and any applicable fee as stated in the share transfer forms used in Hong Kong;

Investors must settle their trades executed on the Hong Kong Stock Exchange through their brokers directly or through custodians. For an investor who has deposited his or her Shares in his or her stock account or in his or her designated Central Clearing and Settlement System participant's stock account maintained with the Central Clearing and Settlement System, or CCASS, settlement will be effected in CCASS in accordance with the General Rules of CCASS and CCASS Operational Procedures in effect from time to time. For an investor who holds the physical certificates, settlement certificates and the duly executed transfer forms must be delivered to his broker or custodian before the settlement date.

## Conversion between ADSs and Shares Trading in Hong Kong

In connection with the listing of our ordinary shares in Hong Kong, we have established a branch register of members in Hong Kong (the "Hong Kong share register"), which will be maintained by its Hong Kong Share Registrar, Computershare Hong Kong Investor Services Limited. Our principal register of members (the "Cayman share register") will continue to be maintained by its Principal Share Registrar, Maples Fund Services (Cayman) Limited.

All ordinary shares offered in our Hong Kong public offering are registered on the Hong Kong share register in order to be listed and traded on the Hong Kong Stock Exchange. As described in further detail below, holders of ordinary shares registered on the Hong Kong share register will be able to convert these shares into ADSs, and vice versa.

In connection with the Hong Kong public offering, and to facilitate fungibility and conversion between ADSs and ordinary shares and trading between the NYSE and the Hong Kong Stock Exchange, we moved a portion of our issued ordinary shares that are represented by ADSs from our Cayman share register to our Hong Kong share register.

#### **Our** ADSs

Our ADSs are traded on the NYSE. Dealings in our ADSs on the NYSE are conducted in U.S. Dollars.

ADSs may be held either:

- directly, by having a certificated ADS, or an ADR, registered in the holder's name, or by holding in the direct registration system, pursuant to which the depositary may register the ownership of uncertificated ADSs, which ownership shall be evidenced by periodic statements issued by the depositary to the ADS holders entitled thereto; or
- indirectly, through the holder's broker or other financial institution.

The depositary for the Company's ADSs is Citibank, N.A., whose office is located at 388 Greenwich Street, New York, New York, 10013.

#### **Converting Ordinary Shares Trading in Hong Kong to ADSs**

An investor who holds ordinary shares registered in Hong Kong and who intends to convert them to ADSs to trade on the NYSE must deposit or have his or her broker deposit the ordinary shares with the depositary's Hong Kong custodian, Citibank, N.A., Hong Kong, or the custodian, in exchange for ADSs.

A deposit of ordinary shares trading in Hong Kong in exchange for ADSs involves the following procedures:

- If ordinary shares have been deposited with CCASS, the investor must transfer ordinary shares to the depositary's account
  with the custodian within CCASS by following the CCASS procedures for transfer and submit and deliver a duly completed
  and signed conversion form to the depositary via his or her broker.
- If ordinary shares are held outside CCASS, the investor must arrange to deposit his or her ordinary shares into CCASS for delivery to the depositary's account with the custodian within CCASS, submit and deliver a request for conversion form to the custodian and after duly completing and signing such conversion form, deliver such conversion form to the custodian.

• Upon payment of its fees and expenses and of any taxes or charges, such as stamp taxes or stock transfer taxes or fees, if applicable, the depositary will issue the corresponding number of ADSs in the name(s) requested by an investor and will deliver the ADSs to the designated DTC account of the person(s) designated by an investor or his or her broker.

For ordinary shares deposited in CCASS, under normal circumstances, the above steps generally require two business days. For ordinary shares held outside CCASS in physical form, the above steps may take 14 business days, or more, to complete. Temporary delays may arise. For example, the transfer books of the depositary may from time to time be closed to ADS issuances. The investor will be unable to trade the ADSs until the procedures are completed.

#### Converting ADSs to Ordinary Shares Trading in Hong Kong

An investor who holds ADSs and who intends to convert his/her ADSs into ordinary shares to trade on the Hong Kong Stock Exchange must cancel the ADSs the investor holds and withdraw ordinary shares from the Company's ADS program and cause his or her broker or other financial institution to trade such ordinary shares on the Hong Kong Stock Exchange.

An investor that holds ADSs indirectly through a broker should follow the broker's procedure and instruct the broker to arrange for cancelation of the ADSs, and transfer of the underlying ordinary shares from the depositary's account with the custodian within the CCASS system to the investor's Hong Kong stock account.

For investors holding ADSs directly, the following steps must be taken:

- To withdraw ordinary shares from the Company's ADS program, an investor who holds ADSs may turn in such ADSs at the office of the depositary (and the applicable ADR(s) if the ADSs are held in certificated form), and send an instruction to cancel such ADSs to the depositary.
- Upon payment or net of its fees and expenses and of any taxes or charges, such as stamp taxes or stock transfer taxes or fees, if applicable, the depositary will instruct the custodian to deliver ordinary shares underlying the canceled ADSs to the CCASS account designated by an investor.
- If an investor prefers to receive ordinary shares outside CCASS, he or she must receive ordinary shares in CCASS first and then arrange for withdrawal from CCASS. Investors can then obtain a transfer form signed by HKSCC Nominees (as the transferor) and register ordinary shares in their own names with the Hong Kong Share Registrar.

For ordinary shares to be received in CCASS, under normal circumstances, the above steps generally require two business days. For ordinary shares to be received outside CCASS in physical form, the above steps may take 14 business days, or more, to complete. The investor will be unable to trade the ordinary shares on the Hong Kong Stock Exchange until the procedures are completed.

Temporary delays may arise. For example, the transfer books of the depositary may from time to time be closed to ADS cancellations. In addition, completion of the above steps and procedures is subject to there being a sufficient number of ordinary shares on the Hong Kong share register to facilitate a withdrawal from the ADS program directly into the CCASS system. We are not under any obligation to maintain or increase the number of ordinary shares on the Hong Kong share register to facilitate such withdrawals.

## **Depositary Requirements**

Before the depositary issues ADSs or permits withdrawal of ordinary shares, the depositary may require:

- production of satisfactory proof of the identity and genuineness of any signature or other information it deems necessary; and
- compliance with procedures it may establish, from time to time, consistent with the deposit agreement, including
  presentation of transfer documents.

The depositary may refuse to deliver, transfer, or register issuances, transfers and cancelations of ADSs generally when the transfer books of the depositary or our Hong Kong or Cayman share registers are closed or at any time if the depositary or our Company determines it advisable to do so or it would violate any applicable law or the depositary's policies or procedures.

All costs attributable to the transfer of ordinary shares to effect a withdrawal from or deposit of ordinary shares into the Company's ADS program will be borne by the investor requesting the transfer. In particular, holders of ordinary shares and ADSs should note that the Hong Kong Share Registrar will charge between HK\$2.50 to HK\$20.00, depending on the speed of service (or such higher fee as may from time to time be permitted under the Hong Kong Listing Rules), for each transfer of ordinary shares from one registered owner to another, each share certificate canceled or issued by it and any applicable fee as stated in the share transfer forms used in Hong Kong. In addition, holders of ordinary shares and ADSs must pay up to US\$5.00 (or less) per 100 ADSs for each issuance of ADSs and for each cancelation of ADSs, as the case may be, in connection with the deposit of ordinary shares into, or withdrawal of ordinary shares from, the Company's ADS program.

## PART II

## Item 13. Defaults, Dividend Arrearages and Delinquencies

None.

## Item 14. Material Modifications to the Rights of Security Holders and Use of Proceeds

## Material Modifications to the Rights of Security Holders

Upon our lising on the Hong Kong Stock Exchange, all the Class B ordinary shares were converted into Class A ordinary shares on a one-for-one basis. Subsequently, no Class B ordinary shares will be issued or outstanding and and we will cease to have a dual-class voting structure. On December 23, 2022, we adopted the sixth amended and restated memorandum and articles of association to reflect the removal of the dual-class voting structure, among other things.

See "Item 10. Additional Information" for a description of the rights of securities holders.

## **Use of Proceeds**

The following "Use of Proceeds" information relates to the shelf registration statement on Form F- 3 (File Number: 333- 265732) filed on June 21, 2022 and prospectus supplements filed on June 29 and July 7, 2022, respectively, relating to our global offering in connection with the Hong Kong listing in 2022. We offered and sold 1,152,160 ordinary shares at an initial offering price of HK\$292.00 per ordinary share, including the partial exercise of the over-allotment option by the joint global coordinators, on behalf of the international underwriters, of 52,160 ordinary shares. Goldman Sachs (Asia) L.L.C. was the sole sponsor and sole representative for the global offering. Goldman Sachs (Asia) L.L.C., BOCI Asia Limited and DBS Asia Capital Limited were joint global coordinators, joint bookrunner and joint lead managers for the global offering. Futu Securities International (Hong Kong) Limited was a joint bookrunner and joint lead manager for the global offering.

We raised approximately US\$40.2 million in net proceeds from the global offering, after deducting estimated underwriting fees and other offering expenses, including the net proceeds we received from the partial exercise of the over-allotment option by the international underwriters. As of December 31, 2022, we did not use any of the net proceeds from our global offering. We plan to use the net proceeds to further develop our wealth management business and asset management business, selectively pursue potential investments, invest in our in-house technology across all business lines, for our overseas expansion, and for general corporate purposes.

## Item 15. Controls and Procedures

## **Disclosure Controls and Procedures**

Our management, with the participation of our chief executive officer and chief financial officer, has performed an evaluation of the effectiveness of our disclosure controls and procedures (as defined in Rule 13a-15(e) under the Exchange Act) as of the end of the period covered by this report, as required by Rule 13a-15(b) under the Exchange Act. Based upon that evaluation, our management has concluded that, as of December 31, 2022, our disclosure controls and procedures were effective in ensuring that the information required to be disclosed by us in the reports that we file or submit under the Exchange Act was recorded, processed, summarized and reported, within the time periods specified in the SEC's rules and forms, and that the information required to be disclosed by us in the reports that we file or submit under the exchange Act our management, including our chief executive officer and chief financial officer, to allow timely decisions regarding required disclosure.

## Management's Annual Report on Internal Control over Financial Reporting

Our management is responsible for establishing and maintaining adequate internal control over financial reporting, as such term is defined in Rule 13a-15(f) under the Exchange Act, for our company. Internal control over financial reporting is a process designed to provide reasonable assurance regarding the reliability of financial reporting and the preparation of consolidated financial statements in accordance with GAAP and includes those policies and procedures that (1) pertain to the maintenance of records that, in reasonable detail, accurately and fairly reflect the transactions and dispositions of a company's assets, (2) provide reasonable assurance that transactions are recorded as necessary to permit preparation of consolidated financial statements in accordance with GAAP, and that a company's receipts and expenditures are being made only in accordance with authorizations of a company's management and directors, and (3) provide reasonable assurance regarding prevention or timely detection of unauthorized acquisition, use, or disposition of a company's assets that could have a material effect on the consolidated financial statements.

Because of its inherent limitations, internal control over financial reporting may not prevent or detect misstatements. Also, projections of any evaluation of effectiveness to future periods are subject to the risk that controls may become inadequate because of changes in conditions, or that the degree of compliance with the policies or procedures may deteriorate.

As required by Section 404 of the Sarbanes-Oxley Act of 2002 and related rules as promulgated by the Securities and Exchange Commission, our management assessed the effectiveness of our internal control over financial reporting as of December 31, 2022 using criteria established in Internal Control-Integrated Framework (2013) issued by the Committee of Sponsoring Organizations of the Treadway Commission.

Based on this assessment, management concluded that our internal control over financial reporting was effective as of December 31, 2022 based on the criteria established in Internal Control-Integrated Framework (2013) issued by the Committee of Sponsoring Organizations of the Treadway Commission.

#### Attestation Report of the Registered Public Accounting Firm

The effectiveness of internal control over financial reporting as of December 31, 2022 has been audited by Deloitte Touche Tohmatsu Certified Public Accountants LLP, an independent registered public accounting firm, who has also audited our consolidated financial statements for the year ended December 31, 2022.

## **Report of the Independent Registered Public Accounting Firm**

## **Opinion on Internal Control over Financial Reporting**

We have audited the internal control over financial reporting of Noah Holdings Limited and its subsidiaries (the "Company") as of December 31, 2022, based on criteria established in *Internal Control—Integrated Framework (2013)* issued by the Committee of Sponsoring Organizations of the Treadway Commission (COSO). In our opinion, the Company maintained, in all material respects, effective internal control over financial reporting as of December 31, 2022, based on criteria established in *Internal Control—Integrated Framework (2013)* issued by COSO.

We have also audited, in accordance with the standards of the Public Company Accounting Oversight Board (United States) (the "PCAOB"), the consolidated financial statements as of and for the year ended December 31, 2022 of the Company and our report dated March 28, 2023 expressed an unqualified opinion on those financial statements and included an explanatory paragraph regarding the convenience translation.

## **Basis for Opinion**

The Company's management is responsible for maintaining effective internal control over financial reporting and for its assessment of the effectiveness of internal control over financial reporting, included in the accompanying Management's Annual Report on Internal Control over Financial Reporting. Our responsibility is to express an opinion on the Company's internal control over financial reporting based on our audit. We are a public accounting firm registered with the PCAOB and are required to be independent with respect to the Company in accordance with the U.S. federal securities laws and the applicable rules and regulations of the Securities and Exchange Commission and the PCAOB.

We conducted our audit in accordance with the standards of the PCAOB. Those standards require that we plan and perform the audit to obtain reasonable assurance about whether effective internal control over financial reporting was maintained in all material respects. Our audit included obtaining an understanding of internal control over financial reporting, assessing the risk that a material weakness exists, testing and evaluating the design and operating effectiveness of internal control based on the assessed risk, and performing such other procedures as we considered necessary in the circumstances. We believe that our audit provides a reasonable basis for our opinion.

#### Definition and Limitations of Internal Control over Financial Reporting

A company's internal control over financial reporting is a process designed to provide reasonable assurance regarding the reliability of financial reporting and the preparation of financial statements for external purposes in accordance with generally accepted accounting principles. A company's internal control over financial reporting includes those policies and procedures that (1) pertain to the maintenance of records that, in reasonable detail, accurately and fairly reflect the transactions and dispositions of the assets of the company; (2) provide reasonable assurance that transactions are recorded as necessary to permit preparation of financial statements in accordance with generally accepted accounting principles, and that receipts and expenditures of the company are being made only in accordance with authorizations of management and directors of the company; and (3) provide reasonable assurance regarding prevention or timely detection of unauthorized acquisition, use, or disposition of the company's assets that could have a material effect on the financial statements.

Because of its inherent limitations, internal control over financial reporting may not prevent or detect misstatements. Also, projections of any evaluation of effectiveness to future periods are subject to the risk that controls may become inadequate because of changes in conditions, or that the degree of compliance with the policies or procedures may deteriorate.

/s/ Deloitte Touche Tohmatsu Certified Public Accountants LLP Shanghai, China March 28, 2023

#### **Changes in Internal Controls over Financial Reporting**

As required by Rule 13a-15(d), under the Exchange Act, our management, including our chief executive officer and our chief financial officer, also conducted an evaluation of our internal control over financial reporting to determine whether any changes occurred during the period covered by this report have materially affected, or are reasonably likely to materially affect, our internal control over financial reporting. Based on that evaluation, it has been determined that there were no changes in our internal control over financial reporting that occurred during the year ended December 31, 2022 that have materially affected, or are reasonably likely to materially affect, our internal control over financial reporting.

#### Item 16. Reserved

#### Item 16A. Audit Committee Financial Expert

Our board of directors has determined that Mr. Tze-Kaing Yang, Mr. Zhiwu Chen and Ms. May Yihong Wu, independent directors (under the standards set forth in Section 303A of the Corporate Governance Rules of the NYSE and Rule 10A-3 under the Exchange Act) and members of our audit committee, are audit committee financial experts.

## Item 16B. Code of Ethics

Our board of directors has adopted a code of ethics that applies to our directors, officers, employees and agents, including certain provisions that specifically apply to our chief executive officer, chief financial officer, chief operating officer, chief technology officer, vice presidents and any other persons who perform similar functions for us. We have filed our code of business conduct and ethics as an exhibit to our registration statement on Form F-1 (No. 333-170055).

#### Item 16C. Principal Accountant Fees and Services

The following table sets forth the aggregate fees by categories specified below in connection with certain professional services rendered by Deloitte Touche Tohmatsu Certified Public Accountants LLP and Deloitte Touche Tohmatsu, our principal external auditors, for the periods indicated. We did not pay any other fees to our auditors during the periods indicated below.

		For the Year Ended December 31,	
	2021	2022	
	(RMB'	000)	
Audit fees(1)	8,600	9,950	
Audit-related fees(2)	3,532	5,290	
Tax and other fees(3)	285	1,752	

Note:

- (1) "Audit fees" means the aggregate fees billed for professional services rendered by our principal auditors for the audit of our annual financial statements, the review of our comparative interim financial statements and the PRC statutory audits of certain of our subsidiaries and the consolidated affiliated entities.
- (2) "Audit-related fees" represents aggregate fees billed for professional services rendered for assurance and related services that are not reported under audit fees, including the services provided for the issuance of our ordinary shares of our secondary listing on the Hong Kong Stock Exchange.
- (3) "Tax and other fees" represents aggregate fees for professional services performed in connection with tax planning, tax compliance and other consulting service fees.

The policy of our audit committee is to pre-approve all audit and non-audit services provided by Deloitte Touche Tohmatsu Certified Public Accountants LLP and its affiliates, including audit services, audit-related services, tax services and other services as described above, other than those for de minimis services which are approved by the audit committee prior to the completion of the audit.

## Item 16D. Exemptions from the Listing Standards for Audit Committees

Not applicable.

#### Item 16E. Purchases of Equity Securities by the Issuer and Affiliated Purchasers

On May 12, 2017, our board of directors approved an extension of our previously approved share repurchase program for one year from July 8, 2017 and authorized us to repurchase up to US\$50 million worth of our issued and outstanding ADSs, or the 2017 Share Repurchase Program. As of December 31, 2022, we had repurchased no ADSs under the 2017 Share Repurchase Program.

On December 1, 2020, our board of directors authorized a share repurchase program, or the Share Repurchase Program, under which we may repurchase up to US\$100 million worth of our ADSs over the following two years. On February 25, 2021, we completed the Share Repurchase Program, with approximately 2,233,770 ADSs representing 1,116,885 ordinary shares repurchased at an average price of US\$44.77 per ADS.

## Item 16F. Change in Registrant's Certifying Accountant

Not applicable.

## Item 16G. Corporate Governance

As a Cayman Islands company listed on the NYSE, we are subject to the NYSE corporate governance listing standards. However, NYSE rules permit a foreign private issuer like us to follow the corporate governance practices of its home country. Certain corporate governance practices in the Cayman Islands, which is our home country, differ significantly from the New York Stock Exchange corporate governance listing standards. For example, neither the Companies Act (As Revised) of the Cayman Islands nor our memorandum and articles of association requires a majority of our directors to be independent and we could include non-independent directors as members of our compensation committee, and our independent directors would not necessarily hold regularly scheduled meetings at which only independent directors are present. We currently rely on home country practice exemption with respect to the requirement of having a corporate governance and nominating committee composed entirely of independent directors. As a result, our shareholders may be afforded less protection than they otherwise would under the NYSE corporate governance listing standards applicable to domestic issuers. See "Item 3. Key Information-D. Risk Factors-Risks Related to Our ADSs and Ordinary Shares-As a company incorporated in the Cayman Islands, we are permitted to adopt certain home country practices in relation to corporate governance matters that differ significantly from NYSE corporate governance listing standards; these practices may afford less protection to shareholders than they would enjoy if we complied fully with NYSE corporate governance listing standards."

Other than the practice described above, there are no significant differences between our corporate governance practices and those followed by U.S. domestic companies under NYSE corporate governance standards.

## Item 16H. Mine Safety Disclosure

Not applicable.

#### Item 16I. Disclosure Regarding Foreign Jurisdictions that Prevent Inspections

On December 16, 2021, the PCAOB issued a report to notify the SEC of its determination that the PCAOB was unable to inspect or investigate completely registered public accounting firms headquartered in mainland China and Hong Kong, and our auditor was subject to that determination.

On April 12, 2022, we were conclusively listed by the SEC as a Commission-Identified Issuer under the HFCA Act following the filing of our annual report on Form 20-F for the fiscal year ended December 31, 2021.

On December 15, 2022, the PCAOB vacated its December 16, 2021 determination and removed mainland China and Hong Kong from the list of jurisdictions where it is unable to inspect or investigate completely registered public accounting firms. For this reason, we do not expect to be identified as a Commission-Identified Issuer under the HFCA Act after we file this annual report on Form 20-F.

As of the date of this annual report, to our best knowledge, (i) no governmental entities in the Cayman Islands or in China own shares of Noah Holdings Limited or the Consolidated Affiliated Entities in China, (ii) no governmental entities in the applicable foreign jurisdiction with respect to our registered public accounting firm have a controlling financial interest in Noah Holdings Limited or the Consolidated Affiliated Entities, (iii) none of the members of the board of directors of Noah Holdings Limited or our operating entities, including the Consolidated Affiliated Entities, is an official of the Chinese Communist Party, and (iv) none of the currently effective memorandum and articles of association (or equivalent organizing document) of Noah Holdings Limited or the Consolidated Affiliated Entities, Entities Communist Party.

# Item 16J. Insider trading policies

Not applicable.

# PART III

# Item 17. Financial Statements

We have elected to provide financial statements pursuant to Item 18.

## Item 18. Financial Statements

The consolidated financial statements of Noah Holdings Limited and its subsidiaries and consolidated entities are included at the end of this annual report.

# Item 19. Exhibits

Exhibit Number	Description of Document
1.1	Sixth Amended and Restated Memorandum and Articles of Association of the Registrant (incorporated herein by reference to Exhibit 3.1 to the Registrant's current report on Form 6-K furnished to the Commission on December 22, 2022 (File No. 001-34936))
2.1	Registrant's Specimen Certificate for Ordinary Shares under the Cayman Islands Share Registrar (incorporated herein by reference to Exhibit 4.2 to the Registrant's registration statement on Form F-1, as amended (File No. 333-170055), initially filed with the Commission on October 20, 2010)
2.2	Registrant's Specimen Certificate for Ordinary Shares under the Hong Kong Share Registrar (incorporated herein by reference to Exhibit 4.1 to the Registrant's current report on Form 6-K furnished to the Commission on July 5, 2022 (File No. 001-34936))
2.3	Registrant's Specimen American Depositary Receipt (incorporated herein by reference to Form 424B3 (File No. 333- 170167) filed with the Commission on December 23, 2022)
2.4	Deposit Agreement among the Registrant, the depositary and holders and beneficial holders of the American Depositary Shares (incorporated by reference to Exhibit 4.3 from our S-8 registration statement (File No. 333-171541), as amended, filed with the Commission on January 5, 2011)
2.5	Amendment No. 1 to the Deposit Agreement among the Registrant, the depositary and holders and beneficial owners of the American Depositary Shares (incorporated herein by reference to Exhibit (a)(i) to the Post-Effective Amendment No.1 to the registration statement on Form F-6 (File No. 333-170167) filed with the Commission on March 15, 2016)
2.6	Amended and Restated Shareholders Agreement between the Registrant and other parties therein dated June 30, 2010 (incorporated by reference to Exhibit 4.4 from our F-1 registration statement (File No. 333-170055), as amended, initially filed with the Commission on October 20, 2010)
2.7*	Description of Registrant's Securities
4.1	2017 Share Incentive Plan (incorporated by reference to Exhibit 10.1 from our Form S-8 registration statement (File No. 333-222342) filed with the Commission on December 29, 2017)
4.2	2022 Share Incentive Plan (incorporated by reference to Exhibit 10.1 from our Form S-8 registration statement (File No. 333-268978) filed with the Commission on December 23, 2022)
4.3	Form of Indemnification Agreement between the Registrant and its Directors and Officers (incorporated by reference to Exhibit 10.3 from our F-1 registration statement (File No. 333-170055), as amended, initially filed with the Commission on October 20, 2010)

Exhibit Number	Description of Document
4.4	Form of Employment Agreement between the Registrant and an Executive Officer of the Registrant (incorporated by reference to Exhibit 10.4 from our F-1 registration statement (File No. 333-170055), as amended, initially filed with the Commission on October 20, 2010)
4.5	English translation of the Exclusive Option Agreement between Shanghai Noah Investment (Group) Co., Ltd. and shareholders of Noah Investment Management Co., Ltd. (incorporated by reference to Exhibit 10.5 from our F-1 registration statement (File No. 333-170055), as amended, initially filed with the Commission on October 20, 2010)
4.6	English translation of the Exclusive Support Service Contract between Shanghai Noah Investment Management Co., Ltd. and Shanghai Noah Investment (Group) Co., Ltd. (incorporated by reference to Exhibit 10.6 from our F-1 registration statement (File No. 333-170055), as amended, initially filed with the Commission on October 20, 2010)
4.7	English translation of the form of Power of Attorney issued by shareholders of Shanghai Noah Investment Management Co., Ltd. (incorporated by reference to Exhibit 10.7 from our F-1 registration statement (File No. 333-170055), as amended, initially filed with the Commission on October 20, 2010)
4.8	English translation of the Share Pledge Agreement between Shanghai Noah Investment (Group) Co., Ltd. and shareholders of Noah Investment Management Co., Ltd. (incorporated by reference to Exhibit 10.8 from our F-1 registration statement (File No. 333-170055), as amended, initially filed with the Commission on October 20, 2010)
4.9	English translation of Loan Agreement between Jingbo Wang, Zhe Yin, Xinjun Zhang, Yan Wei, Boquan He, Qianghua Yan and Shanghai Noah Investment (Group) Co., Ltd. (formerly known as Shanghai Noah Rongyao Investment Consulting Co., Ltd.), dated December 26, 2013 (incorporated by reference to Exhibit 4.9 from our annual report on Form 20- F (File No. 001-34936), as amended, initially filed with the Commission on March 24, 2014)
4.10	English translation of the Acquisition Agreement among Noah Kekong (Shanghai) Enterprise Management Co., Ltd., Ningbo Meishan Free Trade Port Xinting Investment Partnership (Limited Partnership), Nanchang Qingting Asset Management Co., Ltd., United Win (China) Technology Limited, Shanghai Qingting SunnyWorld Real Estate Co., Ltd., New World (Qingdao) Real Estate Co., Ltd., Qi Hongbo and Lin Xia, dated May 9, 2021 (incorporated by reference to Exhibit 4.11 from our annual report on Form 20-F (File No. 001-34936), as amended, initially filed with the Commission on April 6, 2022).
8.1*	List of Significant Consolidated Entities
11.1	Code of Business Conduct and Ethics of Registrant (incorporated by reference to Exhibit 99.1 from our F-1 registration statement (File No. 333-170055), as amended, initially filed with the Commission on October 20, 2010)
12.1*	Chief Executive Officer Certification Pursuant to Section 302 of the Sarbanes-Oxley Act of 2002
12.2*	Principal Accounting Officer Certification Pursuant to Section 302 of the Sarbanes-Oxley Act of 2002
13.1**	Chief Executive Officer Certification Pursuant to Section 906 of the Sarbanes-Oxley Act of 2002
13.2**	Principal Accounting Officer Certification Pursuant to Section 906 of the Sarbanes-Oxley Act of 2002
15.1*	Consent of Deloitte Touche Tohmatsu Certified Public Accountants LLP, an Independent Registered Public Accounting Firm
15.2*	Consent of Zhong Lun Law Firm
15.3*	Consent of Maples and Calder (Hong Kong) LLP

Exhibit Number	Description of Document		
15.4*	Submission under Item 16.L(a) of Form 20-F in relation to the Holding Foreign Companies Accountable Act		
101.INS*	XBRL Instance Document		
101.SCH*	XBRL Taxonomy Extension Schema Document		
101.CAL*	XBRL Taxonomy Extension Calculation Linkbase Document		
101.DEF*	XBRL Taxonomy Extension Definition Linkbase Document		
101.LAB*	XBRL Taxonomy Extension Label Linkbase Document		
101.PRE*	XBRL Taxonomy Extension Presentation Linkbase Document		
104*	Cover Page Interactive Data File (embedded within the Inline XBRL document)		
* Filed w	* Filed with this Annual Report on Form 20-F.		

\*\* Furnished with this Annual Report on Form 20-F.

# SIGNATURES

The registrant hereby certifies that it meets all of the requirements for filing on Form 20-F and that it has duly caused and authorized the undersigned to sign this annual report on its behalf.

## NOAH HOLDINGS LIMITED

By: /s/ Jingbo Wang Name: Jingbo Wang

Title: Chairwoman and Chief Executive Officer

Date: April 24, 2023

# **Noah Holdings Limited**

# Index to Consolidated Financial Statements For the Years Ended December 31, 2020 2021 and 2022

# REPORT OF INDEPENDENT REGISTERED PUBLIC ACCOUNTING FIRM

To the Board of Directors and Shareholders of Noah Holdings Limited

## **Opinion on the Financial Statements**

We have audited the accompanying consolidated balance sheets of Noah Holdings Limited and its subsidiaries (the "Company") as of December 31, 2021 and 2022, the related consolidated statements of operations, comprehensive income (loss), changes in equity, and cash flows for each of the three years in the period ended December 31, 2022, and the related notes and the financial statement schedule listed in the Schedule I (collectively referred to as the "financial statements"). In our opinion, the financial statements present fairly, in all material respects, the financial position of the Company as of December 31, 2022 and the results of their operations and their cash flows for each of the three years in the period ended December 31, 2022, in conformity with accounting principles generally accepted in the United States of America.

We have also audited, in accordance with the standards of the Public Company Accounting Oversight Board (United States) (PCAOB), the Company's internal control over financial reporting as of December 31, 2022, based on the criteria established in *Internal Control* — *Integrated Framework (2013)* issued by the Committee of Sponsoring Organizations of the Treadway Commission and our report dated March 28, 2023 expressed an unqualified opinion on the Company's internal control over financial reporting.

## **Convenience Translation**

Our audits also comprehended the translation of Renminbi amounts into United States dollar amounts and, in our opinion, such translation has been made in conformity with the basis stated in Note 2(u) to the financial statements. Such United States dollar amounts are presented solely for the convenience of readers outside the People's Republic of China.

## **Basis for Opinion**

These financial statements are the responsibility of the Company's management. Our responsibility is to express an opinion on the financial statements based on our audits. We are a public accounting firm registered with the PCAOB and are required to be independent with respect to the Company in accordance with the U.S. federal securities laws and the applicable rules and regulations of the Securities and Exchange Commission and the PCAOB.

We conducted our audits in accordance with the standards of the PCAOB. Those standards require that we plan and perform the audit to obtain reasonable assurance about whether the financial statements are free of material misstatement, whether due to error or fraud. Our audits included performing procedures to assess the risks of material misstatement of the financial statements, whether due to error or fraud, and performing procedures that respond to those risks. Such procedures included examining, on a test basis, evidence regarding the amounts and disclosures in the financial statements. Our audits also included evaluating the accounting principles used and significant estimates made by management, as well as evaluating the overall presentation of the financial statements. We believe that our audits provide a reasonable basis for our opinion.

## **Critical Audit Matter**

The critical audit matter communicated below is a matter arising from the current-period audit of the financial statements that was communicated or required to be communicated to the audit committee and that (1) relates to accounts or disclosures that are material to the financial statements and (2) involved our especially challenging, subjective, or complex judgments. The communication of critical audit matter does not alter in any way our opinion on the financial statements, taken as a whole, and we are not, by communicating the critical audit matter below, providing a separate opinion on the critical audit matter or on the accounts or disclosures to which it relates.

## Allowance for credit losses — Loan receivables — Refer to Notes 2(x) and 11 to the financial statements

### Critical Audit Matter Description

As of December 31, 2022, the Company's allowance of credit losses on loan receivables ("ACLL") was RMB93.9 million, represents management's best estimate of losses inherent in the loan receivables. The Company estimated expected loss for loans with different risk charateristics by using a method which involves the probability of default and loss given default assumption derived from applicable statistical models. The methodology requires the projection of future loan repayments based on assumptions which are impacted by reasonable and supportable forecasts. The expected loss is computed on individual loan basis. In addition, adjustments for qualitative factors are made to the ACLL when unique risk factors are identified and not considered within the models.

Given the significant amount of judgment required by management to estimate the ACLL, performing audit procedures to evaluate the reasonableness of the estimated ACLL required a high degree of audit judgment and increased effort, including the need to involve our credit specialists.

#### How the Critical Audit Matter Was Addressed in the Audit

Our audit procedures related to the Company's ACLL included the following, among others:

- We tested the design and operating effectiveness of controls implemented by the Company related to the estimation of ACLL, including the appropriateness of the models applied, the reasonableness of the assumptions utilized and the qualitative factors considered.
- On a sample basis, we tested the accuracy and completeness of the loan-level information and the internal historical data used.
- With the assistance of our specialists, we (i) evaluated the appropriateness of the statistical models utilized by the management, (ii) evaluated the relevance and appropriateness of internal and external information applied in the models and (iii) tested the mathematical accuracy of management's calculation.
- We inspected management's documentation supporting the use of qualitative factors and analyzed the reasonableness of such factors.

/s/ Deloitte Touche Tohmatsu Certified Public Accountants LLP

Shanghai, China March 28, 2023

We have served as the Company's auditor since 2010.

# REPORT OF INDEPENDENT REGISTERED PUBLIC ACCOUNTING FIRM

To the Board of Directors and Shareholders of Noah Holdings Limited

## **Opinion on Internal Control over Financial Reporting**

We have audited the internal control over financial reporting of Noah Holdings Limited and its subsidiaries (the "Company") as of December 31, 2022, based on criteria established in *Internal Control—Integrated Framework (2013)* issued by the Committee of Sponsoring Organizations of the Treadway Commission (COSO). In our opinion, the Company maintained, in all material respects, effective internal control over financial reporting as of December 31, 2022, based on criteria established in *Internal Control — Integrated Framework (2013)* issued by COSO.

We have also audited, in accordance with the standards of the Public Company Accounting Oversight Board (United States) (PCAOB), the consolidated financial statements as of and for the year ended December 31, 2022 of the Company and our report dated March 28, 2023 expressed an unqualified opinion on those financial statements and included an explanatory paragraph regarding the convenience translation.

## **Basis for Opinion**

The Company's management is responsible for maintaining effective internal control over financial reporting and for its assessment of the effectiveness of internal control over financial reporting, included in the accompanying Management's Annual Report on Internal Control over Financial Reporting. Our responsibility is to express an opinion on the Company's internal control over financial reporting based on our audit. We are a public accounting firm registered with the PCAOB and are required to be independent with respect to the Company in accordance with the U.S. federal securities laws and the applicable rules and regulations of the Securities and Exchange Commission and the PCAOB.

We conducted our audit in accordance with the standards of the PCAOB. Those standards require that we plan and perform the audit to obtain reasonable assurance about whether effective internal control over financial reporting was maintained in all material respects. Our audit included obtaining an understanding of internal control over financial reporting, assessing the risk that a material weakness exists, testing and evaluating the design and operating effectiveness of internal control based on the assessed risk, and performing such other procedures as we considered necessary in the circumstances. We believe that our audit provides a reasonable basis for our opinion.

#### Definition and Limitations of Internal Control over Financial Reporting

A company's internal control over financial reporting is a process designed to provide reasonable assurance regarding the reliability of financial reporting and the preparation of financial statements for external purposes in accordance with generally accepted accounting principles. A company's internal control over financial reporting includes those policies and procedures that (1) pertain to the maintenance of records that, in reasonable detail, accurately and fairly reflect the transactions and dispositions of the assets of the company; (2) provide reasonable assurance that transactions are recorded as necessary to permit preparation of financial statements in accordance with generally accepted accounting principles, and that receipts and expenditures of the company are being made only in accordance with authorizations of management and directors of the company; and (3) provide reasonable assurance regarding prevention or timely detection of unauthorized acquisition, use, or disposition of the company's assets that could have a material effect on the financial statements.

Because of its inherent limitations, internal control over financial reporting may not prevent or detect misstatements. Also, projections of any evaluation of effectiveness to future periods are subject to the risk that controls may become inadequate because of changes in conditions, or that the degree of compliance with the policies or procedures may deteriorate.

/s/ Deloitte Touche Tohmatsu Certified Public Accountants LLP

Shanghai, China March 28, 2023

# Noah Holdings Limited Consolidated Balance Sheets (Amount in Thousands, Except Share and Per Share Data)

	As	As of December 31,	
	2021	2022	2022
	RMB	RMB	US\$
Assets			
Current assets:			
Cash and cash equivalents	3,404,603	4,403,915	638,508
Restricted cash	510	23,203	3,364
Short-term investments (including short-term investments measured at fair value of RMB63,515 and RMB295,319 as of December 31, 2021 and			
2022, respectively)	92,803	315,979	45,813
Accounts receivable, net of allowance for credit losses of RMB458 and RMB3,647 as of December 31, 2021 and 2022, respectively	808,029	498,106	72,219
Amounts due from related parties, net of allowance for credit losses of RMB30,128 and RMB25,666 as of December 31, 2021 and 2022,			
respectively	451,389	443,424	64,290
Loan receivables, net of allowance for credit losses of RMB93,926 and RMB93,859 as of December 31, 2021 and 2022, respectively	595,766	465,780	67,532
Other current assets	163,710	166,739	24,175
Total current assets	5,516,810	6,317,146	915,901
Long-term investments (including long-term investments measured at fair value of RMB457,284 and RMB706,413 as of December 31, 2021 and			
2022, respectively)	668,572	774,095	112,232
Investment in affiliates	1,402,083	1,491,820	216,293
Property and equipment, net	2,580,935	2,486,317	360,482
Operating lease right-of-use assets, net	223,652	168,192	24,386
Deferred tax assets	335,905	436,441	63,278
Other non-current assets, net of allowance for credit losses of RMB4,000 and nil as of December 31, 2021 and 2022, respectively	161,832	124,124	17,996
Total Assets	10.889,789	11,798,135	1.710.568
Liabilities and Equity	10,005,705	11,770,100	1,710,000
Current liabilities: (including amounts of the consolidated VIEs without recourse to Noah Holdings Ltd. See Note 2(b))			
Accrued payroll and welfare expenses	946,547	668,953	96,989
Income tax payable	190,260	126,848	18,391
Deferred revenues	63,631	67,967	9.854
Contingent liabilities	433,345	568,018	82,355
Other current liabilities	649,255	473,175	68,604
Total current liabilities	2.283.038	1.904.961	276,193
	234,134	249,768	36,213
Operating lease liabilities, non-current	130,956	83,171	12.059
Operand grease nationals, non-current Other non-current liabilities	100,020	59,760	8,664
Total Liabilities	2,748,148	2.297.660	333.129
Total Liabilities	2,/40,140	2,297,000	333,129
Contingencies (Note 20)			
Shareholders' equity:			
Ordinary shares (US\$0.0005 par value): 91,394,900 Class A ordinary shares authorized, 22,683,970 shares issued and 21,764,455 shares			
outstanding as of December 31, 2021 and 100,000,000 ordinary shares authorized, 31,945,575 shares issued and 31,301,932 shares outstanding			
as of December 31, 2022	76	105	15
8.605,100 shares and nil Class B ordinary shares authorized, 8.315,000 and nil shares issued and outstanding as of December 31, 2021 and 2022,	10	105	10
respectively	28		
Treasury stock (919,515 and nil ordinary shares as of December 31, 2021 and 2022, respectively)	(541,379)	_	_
Additional paid-in capital	3.534.741	3.803.183	551.410
Retained earnings	5,187,323	5,604,954	812,642
Accumulated other comprehensive loss	(140,014)	(2,546)	(370)
Total Noah Holdings Limited shareholders' equity	8,040,775	9,405,696	1,363,697
Non-controlling interests	100,866	94,779	13,742
Non-controlling interests Total Shareholders' Equity	8.141.641	94,779	13,742
Total Liabilities and Equity	10,889,789	11,798,135	1,710,568
Total Liability and Equity	10,007,789	11,790,135	1,/10,500

The accompanying notes are an integral part of these consolidated financial statements.

# Noah Holdings Limited Consolidated Statements of Operations (Amount in Thousands, Except Share and Per Share Data)

	Year Ended December 31.			
	2020	2021	2022	2022
	RMB	RMB	RMB	USS
Revenues:				
Revenues from others				
One-time commissions	679,014	1,130,894	617,636	89,549
Recurring service fees	700,157	913,700	768,980	111,492
Performance-based income	180,529	391,903	184,048	26,684
Other service fees	196,151	161,982	223,441	32,396
Total revenues from others	1,755,851	2,598,479	1,794,105	260,121
Revenues from funds Gopher manages				
One-time commissions	129,823	140,522	63,809	9,251
Recurring service fees	1,230,042	1,195,309	1,145,435	166,072
Performance-based income	208,996	392,290	125,528	18,200
Total revenues from funds Gopher manages	1,568,861	1,728,121	1,334,772	193,523
Total revenues	3,324,712	4,326,600	3,128,877	453,644
Less:VAT related surcharges	(18,886)	(33,506)	(28,505)	(4,133)
Net revenues	3,305,826	4.293.094	3,100,372	449,511
Operating cost and expenses:		, ,	-, -,-	- )-
Compensation and benefits				
Relationship manager compensation	(613,999)	(920,896)	(497,147)	(72,080)
Performance-based compensation	(85,413)	(158,043)	(7,039)	(1,021)
Other compensations	(804,600)	(1,089,941)	(937,696)	(135,953)
Total compensation and benefits	(1,504,012)	(2,168,880)	(1,441,882)	(209,054)
Selling expenses	(271,692)	(437,131)	(349,014)	(50,602)
General and administrative expenses	(277,879)	(383,321)	(235,319)	(34,118)
(Provision for) reversal of credit losses	(8,083)	(112,959)	424	61
Other operating expenses, net	(99,040)	(107,844)	(115,653)	(16,768)
Government subsidies	113,356	115,939	129,521	18,779
Total operating cost and expenses	(2.047.350)	(3.094,196)	(2.011.923)	(291,702)
Income from operations	1,258,476	1.198.898	1.088.449	157,809
Other (expenses) income:	1,200,110	1,120,020	1,000,112	10,000
Interest income	67.317	71.866	61,416	8,904
Investment (loss) income	(86,369)	65,426	85,554	12,404
Settlement expenses	(1,828,907)	(19,908)		
Contingent litigation expenses	(1,020,707)	(1),500)	(99,000)	(14,354)
Other income (expense)	4.164	(18,240)	13,130	1.904
Total other (expense) income	(1,843,795)	99,144	61.100	8.858
(Loss) income before taxes and income from equity in affiliates	(585,319)	1.298.042	1,149,549	166,667
Income tax expense	(258,460)	(293,940)	(267,108)	(38,727)
Income from equity in affiliates	100.257	301.979	89,148	12,925
Net (loss) income	(743,522)	1.306.081	971.589	140.865
Less: net income (loss) attributable to non-controlling interests	1.703	(8.050)	(4,982)	(722)
Net (loss) income attributable to Noah Holdings Limited shareholders	(745,225)	1.314.131	976.571	141,587
Net (loss) income per share:	(143,225)	1,514,151	770,571	141,507
Basic	(24.02)	39.12	28.58	4.14
Diluted	(24.02)	38.90	28.56	4.14
Weighted average number of shares used in computation:	(27.02)	50.70	20.00	4.14
Basic	31.020.439	33,585,818	34,166,016	34,166,016
Diluted	31,020,439	33,781,773	34,198,071	34,198,071
Diluicu	51,020,459	33,/01,//3	34,190,071	34,190,071

The accompanying notes are an integral part of these consolidated financial statements.

# Noah Holdings Limited Consolidated Statements of Comprehensive (Loss) Income (Amount in Thousands)

	Year Ended December 31,				
	2020	2021	2022	2022	
	RMB	RMB	RMB	US\$	
Net (loss) income	(743,522)	1,306,081	971,589	140,865	
Other comprehensive (loss) income, net of tax					
Foreign currency translation adjustments	(176,910)	(60,851)	137,555	19,944	
Fair value fluctuation of available-for-sale investments, net of tax of nil					
(Note 4)	771				
Total other comprehensive (loss) income, net of tax	(176,139)	(60,851)	137,555	19,944	
Comprehensive (loss) income	(919,661)	1,245,230	1,109,144	160,809	
Less: comprehensive income (loss) attributable to non-controlling interests	1,727	(8,001)	(4,895)	(710)	
Comprehensive (loss) income attributable to Noah Holdings Limited					
shareholders	(921,388)	1,253,231	1,114,039	161,519	

The accompanying notes are an integral part of these consolidated financial statements.

## Noah Holdings Limited Consolidated Statements of Changes in Equity (Amount in Thousands, Except for Share Data)

Total Noah

	Class	Shares <sup>2</sup>	Class Ordinary	Shares	Treasury		Additional Paid-in Capital	Retained Earnings	Accumulated Other Comprehensive (Loss) Income	Holdings Limited Shareholders' Equity	Noncontrolling Interests	Total Shareholders' Equity
	Shares	RMB <sup>1</sup>	Shares	RMB	Shares	RMB	RMB	RMB	RMB	RMB	RMB	RMB
Balance at December 31, 2019	22,484,657	75	8,315,000	28	—	_	2,181,323	4,734,992	97,049	7,013,467	861,493	7,874,960
Net loss	-	_	-	-	-	_	-	(745,225)	-	(745,225)	1,703	(743,522)
Share-based compensation	_	_	_	_	_	_	59,789	_	_	59,789	_	59,789
Vesting of restricted shares	75,253	_	_	_	-	_	_	_	_	-	-	_
Issuance of ordinary shares upon exercise of options	134,639	1	-	_	_	_	33,371	_	_	33,372	_	33,372
Restricted share units for settlement (Note 15)	78,993	_			_	_	1,290,811			1,290,811	_	1,290,811
Other comprehensive income (loss)-foreign currency translation adjustments	_	_	_	_	_	_	_	_	(176,934)	(176,934)	24	(176,910)
Other comprehensive income-change in fair value of available-for-sale investments									771	771	_	771
Divestment of non-controlling interests									771	//1	(90,849)	(90,849)
Impact of acquisition (Note 2(b))	_	_	_	_	_	_	_	_		_	(90,849)	1.417
Distributions to non-controlling interests	_	_	_	_	_	_	_	_	_	_	(28,335)	(28,335)
Disposal of a subsidiary (Note 2(b))	_	_	_		_	_	_	_		_	(649,220)	(649,220)
					(644.202)	(200.012)				(200.012)	(049,220)	
Repurchase of ordinary shares	_	_	_	_	(544,202)	(290,913)		_	_	(290,913)	(1.070)	(290,913)
Acquisition of non-controlling interests in subsidiaries	22,773,542		0.245.000	-	(211.000)	(200.012)	373	2 000 8 48	(80.44.0)	373	(4,373)	(4,000)
Balance at December 31, 2020		76	8,315,000	28	(544,202)	(290,913)	3,565,667	3,989,767	(79,114)	7,185,511	91,860	7,277,371
Net income		-	-	-	-	-	-	1,314,131		1,314,131	(8,050)	1,306,081
Share-based compensation	-	-	—	—	-		51,037	-	-	51,037	-	51,037
Treasury stock reissued for vesting of restricted shares, net	-	-	-	-	57,064	32,557	(5,700)	(26,857)		-		-
Treasury stock reissued for stock options exercised, net	-	_	-	_	37,606	21,456	(3,748)	(6,594)	-	11,114	-	11,114
Treasury stock reissued for settlement, net (Note 15)	-	-	-	-	102,700	58,594	95,339	(48,336)		105,597	-	105,597
Other comprehensive income (loss)-foreign currency												
translation adjustments	-	_	_	_	-	-	-	-	(60,900)	(60,900)	49	(60,851)
Receipt of employees' shares to satisfy tax withholding												
obligations related to share-based compensation	-	_	_	_	(89,572)	(34,788)		-	-	(34,788)	-	(34,788)
Non-controlling interest capital injection	-	_	_	_	-	-	15,689	-	-	15,689	27,674	43,363
Divestment of non-controlling interests	-	_	_	_	-	-	3,547	-	-	3,547	(14,190)	(10,643)
Impact of acquisition (Note 2(b))	-	_	_	_	-	-	-	-	-	-	1,012	1,012
Distributions to non-controlling interests	-	_	_	_	-	-	-	-	-	-	(5,772)	(5,772)
Acquisition of non-controlling interests in subsidiaries												
(Note 2 (j))	-	_	_	_	-	-	(187,090)	-	-	(187,090)	8,283	(178, 807)
Repurchase of ordinary shares		_	_	_	(572.683)	(363,073)	-	-		(363,073)	-	(363,073)
Retirement of treasury stock	(89,572)	_	_	_	89,572	34,788	-	(34,788)	-	-	-	-
Balance at December 31, 2021	22,683,970	76	8.315.000	28	(919,515)	(541,379)	3,534,741	5,187,323	(140,014)	8,040,775	100.866	8,141,641
Net income	-	-	_	_	_		-	976,571		976,571	(4,982)	971.589
Share-based compensation	-	-	_	_	_	_	42.300	-	-	42,300	-	42,300
Treasury stock reissued for vesting of restricted shares, net	-	-	_	_	32,312	20,252	(3,436)	(16,816)	-	-	-	_
Treasury stock reissued for stock options exercised, net		-	_	_	6.009	3,585	(618)	(1,474)	-	1.493	-	1.493
Restricted share units for settlement (Note 15)	102,700	-	_	_		5,505	(	(1,171)	-		-	
Other comprehensive income (loss)-foreign currency	1.02,100											
translation adjustments	_	_	_	_	_	_	_	_	137.468	137,468	87	137,555
Receipt of employees' shares to satisfy tax withholding									157,400	157,408	07	157,555
obligations related to share-based compensation					(70,704)	(23,111)				(23,111)		(23,111)
Non-controlling interest capital injection	-	-	_	_	(/0,/04)	(25,111)	-	-	-	(23,111)	17.680	17.680
Divestment of non-controlling interests	-	-					(10,315)			(10,315)	(13,338)	(23,653)
Impact of acquisition (Note 2(b))	-	-	_	_	_	_	(10,315)	-	-	(10,315)	(13,338) 966	(23,653) 966
Distributions to non-controlling interests							(6.500)			(6,500)		
							(6,500)			(6,500)	(6,500)	(13,000)
Class B Ordinary Shares transfer to Class A Ordinary	0.015.000	20	(0.015.000)	(20)								
Shares (Note 3)	8,315,000	28	(8,315,000)	(28)	-	-	-	-		-	-	-
Issuance of ordinary shares upon completion of Hong Kong												
public Offering	1,152,160	4	-	-	_	_	247,011	-	-	247,015		247,015
Retirement of treasury stock	(951,898)	(3)	-	-	951,898	540,653		(540,650)	-		-	
Balance at December 31, 2022	31,301,932	105	-	-	-	-	3,803,183	5,604,954	(2,546)	9,405,696	94,779	9,500,475

The accompanying notes are an integral part of these consolidated financial statements.

<sup>2</sup> Upon adoption of the sixth amended memorandum and articles of association on December 23, 2022, the Company no longer has dualclass voting structure.

<sup>3</sup> As of December 31, 2022, 643,643 ordinary shares were issued in relation to the future share awards for employees (Note 14) and settlement (Note 15). These shares are considered legally issued but not outstanding.

<sup>&</sup>lt;sup>1</sup> The amount less than RMB 1 is rounded to zero.

# Noah Holdings Limited Consolidated Statements of Cash Flows (Amount in Thousands)

2020         2021         2022         2022           RMB         RMB         RMB         RMB         USS           Adjustments for econcile net (loss) income to net cash provided by operating activities:         72         (0.63)         971,589         140,865           Loss (gain) from disposal of property and equipment         972         (6.063)         1,183         72           Non-cash lease expenses         59,789         51,007         42,300         6,133           Share-based compensation expenses         1,290,811         19,908		Year Ended December 31,				
Cash Brows from operating activities:         (743,522)         [1,306,081         971,589         (108,305)           Adjustments to reconcile net (loss) income to net cash provided by operating activities:         572         (6,063)         1,183         172           Depreciation expenses         88,453         146,557         155,968         22,061           Barne-based compensition expenses         5978         51,137         42,300         6,133           Share-based compensition expenses         1,290,811         19,908         -		2020	2021	2022	2022	
Net (loss) income         (743.52)         1.306.081         971.589         140.865           Loss (gain) from disposal of property and equipment         572         (6.063)         1.183         172           Deprecisition expresses         98.452         146.657         155.968         22.613           Non-tash lease expenses         94.748         85.065         95.280         1.3.81           Mane-based compensation expenses         94.748         85.065         95.280         1.3.81           Insolation for expenses         94.748         85.065         95.280         1.3.81           Insolation for expenses         94.791         1.0.908         64.230         6.1.33           Income from equity in affiliates, net off-vidends         (60.377)         (206.18)         (33.708)         (48.87)           Invoit regions of losses in the cossolidated fluids         (11.333)         (2.2.20)         10.433         1.520           Fair value gains of equity investments measured at fair value         (64.83)         (57.420)         (99.991)         (14.440)           Changes in operating assets and in cossolidated fluids         (21.330)         (32.09)         33.622         4.875           Accound paryotil and welfare expenses         (42.930)         24.092.5         (27.75.94)		RMB	RMB	RMB	US\$	
Adjustments to reconcile net (loss) income to net each provided by operating activities:       572       (6.063)       1.183       1/12         Depreciation expenses       98,452       146,567       155,968       22,613         Non-cash lease expenses       95,979       51,037       42,300       6,133         Share-based compensation expenses       1,209,811       19,908						
Loss (gain) from disposal of property and equipment         572         (6.063)         1.183         1/72           Deprecisition expenses         98,452         146,567         155,968         22,613           Non-rash lease expenses         1,209,811         19,908		(743,522)	1,306,081	971,589	140,865	
Depretation expenses         98,452         146,567         155,968         22,613           Non-cash less expenses         83,748         85,695         95,280         13,814           Shar-based compension expenses         1,290,811         19,908         —         —           Income from equity in affiliates, net of dividends $(60,397)$ $(206,218)$ $(33,708)$ $(44,887)$ Loss from dipposid of subdialares         1,879         —         —         —         —           provision for (reversal of) credit losses         8(3)         112,999 $(24)$ $(61)$ provision for dippermitted forgatern investments         115,100         10,000         —         —           Fair value ginso for equity investments measured at fair value $(6,438)$ $(25,20)$ $(0,448)$ $(1,439)$ Charges in operating assets and liabilities:         (219,330) $(362,996)$ $304,698$ $44,170$ Accounts receivable $(14,904)$ $53,135$ $(17,001)$ $(2465)$ Other current assets $(96,832)$ $57,135$ $(17,010)$ $(2465)$ Other current assets $(22,212)$ $(8,919)$ $(3,222)$						
Non-cash lease expenses         84,748         85,055         95,280         13,814           Share-based compensation expenses         1,290,811         19,908						
$\begin{split} & \text{Sharc-based compension expenses} & 59,789 & 51,037 & 42,300 & 6,133 \\ & \text{Isome-based settlement expenses} & 1,290,811 & 19,098 & - & - \\ & - & - & - & - & - \\ & - & -$						
Share-based settlement expenses       1,29,081       19,908           Income from quity an affiliates and divideds       (60,397)       (206,218)       (33,008)       (4,887)         Loss from disposal of subsidiaries       1,879             Provision for (versal of) credit bases       8,083       112,959       (424)       (61)         Amotization of uncamed lease income       (3,091)             Fair value gains) losse in the consolidated funds       (11,383)       (2,220)       10,483       1,320         Charge are specified       (6,453)       (67,420)       (99,991)       (14,496)         Charge are specified       (24,203)       (362,2966)       304,698       44,171         Amounts due from related parties       (24,203)       (37,135       (17,001)       (2,465)         Other comerent assets       (32,202)       (8,919)       33,622       4,875         Accrued payroll and welfare expenses       (14,990)       2,40,925       (277,594)       (40,246)         Other comerent assets       (24,620)       (7,982)       4,335       (25,927)         Other comerent liabilities       (23,433)       (11,949)       9,000 <t< td=""><td>Non-cash lease expenses</td><td>84,748</td><td>85,695</td><td></td><td></td></t<>	Non-cash lease expenses	84,748	85,695			
Income from equity in affiliates, net of dividends       (00.397)       (206,218)       (33,708)       (4,487)         Dors from disposal of subsidiaries       18,79       —       —       —         Provision for (reversal of) credit losses       8,083       112,959       (424)       (61)         Amontization of uncamed leases in come       (3,091)       —       —       —       —         Impairment of long-term investments       (11,133)       (2,520)       10,483       1,520         Fair value (gains) losses in the consolidated funds       (11,133)       (2,520)       10,483       1,520         Changes in operating assets and liabilities:       —       (36,2996)       304,698       44,177         Accounts receivable       (14,900)       (31,914)       (2,040)       (2,960)         Other current assets       (32,202)       (8,919)       33,466       (32,919)       33,452         Accounts due from related parties       (32,020)       (8,317)       (40,245)       (42,455)         Account due from related parties       (29,080)       (7,823)       (42,53)       (62,537)         Other unrent massitis       (29,143)       (21,252)       (40,260)       (53,37)         Other current liabilities       (29,430)       (11,830	Share-based compensation expenses	59,789		42,300	6,133	
Loss from disposal of subsidiaries       1,879       —       —       —         Provision for (reversal of) credit losses       8,083       112,999       (424)       (61)         Amortization of uncarned lease income       (3,091)       —       …       …       …       …       …       …       …       …       …       …       …       …       …       …       …       … <td></td> <td>1,290,811</td> <td>19,908</td> <td>_</td> <td>_</td>		1,290,811	19,908	_	_	
Provision for [reversal 0] credit losses       8,083       112,959       (424)       (61)         Impairment of long-term investments       13,100 $0.000$ $ -$ Fair value gains of equity investments measured at fair value       (6,458)       (67,420)       (99,991)       (14,496)         Changes in operating assets and liabilities:       (12,9330)       (362,996)       304,698       44,177         Accounts receivable       (19,9330)       (362,996)       304,698       44,177         Accounts receivable       (19,930)       (32,020)       (8,919)       33,622       4,875         Accounter receivable       (39,200)       (7,921)       (40,246)       (6,919)         Other current assets       (36,210)       191,420       (17,823)       (6,29,27)         Other current assets       (36,210)       191,420       (17,823)       (6,29,27)         Other current liabilities       (2,278)       99,165       (40,260)       (5,837)         Other current liabilities       (2,2463)       (13,308)       13,308       13,308         Deferred revenues       (92,433)       (11,338)       99,000       14,354       -       -       -       -       -       -       -       -       - </td <td>Income from equity in affiliates, net of dividends</td> <td></td> <td>(206,218)</td> <td>(33,708)</td> <td>(4,887)</td>	Income from equity in affiliates, net of dividends		(206,218)	(33,708)	(4,887)	
Amortization of uneared lease income $(3,091)$	Loss from disposal of subsidiaries	1,879	_	_	_	
$\begin{tabular}{ c c c c c c c c c c c c c c c c c c c$	Provision for (reversal of) credit losses	8,083	112,959	(424)	(61)	
Fair value (gains) [asses in the consolidated funds       (11.383)       (2.520)       10.483       1520         Fair value gains) of equity investments measured at fair value       (6.458)       (67,420)       (99,991)       (14,496)         Changes in operating assets and liabilities:       (219,330)       (36,2996)       304,698       44,117         Accounts receivable       (219,330)       (36,2996)       304,698       44,117         Accounts receivable       (96,832)       57,135       (17,001)       (2,465)         Other non-current assets       (36,202)       (8,919)       33,622       4,835         Income taxes payable       (20,900)       (7,982)       4,336       (3,412)       (40,246)         Income taxes payable       (20,900)       (7,982)       4,335       (25,227)         Other current liabilities       (36,1210)       (14,802)       (12,823)       (25,227)         Other current liabilities       (36,1210)       (14,802)       (13,803)       94000       (14,334)         Lease asset and liabilities       (22,463)       (13,808)       94000       (14,334)         Lease asset and liabilities       (22,463)       (13,808)       94000       (14,334)         Lease asset and liabilities       (22,463) <td< td=""><td>Amortization of unearned lease income</td><td>(3,091)</td><td>_</td><td>_</td><td>_</td></td<>	Amortization of unearned lease income	(3,091)	_	_	_	
Fair value gains of equity investments measured at fair value       (6,458)       (6,7420)       (99,991)       (14,496)         Changes in operating assets and liabilities:       (219,330)       (362,996)       304,698       44,177         Accounts receivable       (14,990)       53,194       (2,040)       (296)         Other current assets       (96,832)       57,135       (17,001)       (2,465)         Other current assets       (96,832)       57,135       (17,001)       (2,463)         Accrued partiel assets       (49,903)       240,925       (277,594)       (40,246)         Income taxes payable       (14,014)       49,483       (63,412)       (9,143)         Deferred revenues       (20,800)       (7,982)       4,336       629         Other current liabilities       (2,278)       99,165       (40,266)       (5,837)         Contingent liabilities       (2,278)       99,165       (40,266)       (5,837)         Contingent liabilities       (2,278)       99,165       (42,260)       (5,837)         Contingent liabilities       (2,278)       99,100       (14,324)       (12,210)         Accound payable       (2,278)       119,200       (13,230)       (12,210)         Deferred tax sastes and li	Impairment of long-term investments	115,100				
	Fair value (gains) losses in the consolidated funds	(11,383)	(2,520)	10,483	1,520	
$\begin{tabular}{l lllllllllllllllllllllllllllllllllll$	Fair value gains of equity investments measured at fair value	(6,458)	(67,420)	(99,991)	(14,496)	
$ \begin{array}{llllllllllllllllllllllllllllllllllll$						
				304,698		
	Amounts due from related parties			(2,040)	(296)	
$ \begin{array}{ c c c c c c c c c c c c c c c c c c c$	Other current assets	(96,832)	57,135	(17,001)	(2,465)	
$\begin{array}{c c c c c c c c c c c c c c c c c c c $	Other non-current assets	(32,202)	(8,919)	33,622	4,875	
$\begin{array}{c c c c c c c c c c c c c c c c c c c $	Accrued payroll and welfare expenses	149,903	240,925	(277,594)	(40,246)	
$\begin{array}{c c c c c c c c c c c c c c c c c c c $	Income taxes payable	14,034	49,483	(63,412)	(9,194)	
$\begin{array}{ c c c c c c c c c c c c c c c c c c c$	Deferred revenues	(29,080)	(7,982)	4,336	629	
$\begin{array}{c c c c c c c c c c c c c c c c c c c $	Other current liabilities	(361,210)	191,420	(178, 823)	(25,927)	
$ \begin{array}{ c c c c c c c c c c c c c c c c c c c$	Other non-current liabilities	(2,578)	99,165	(40,260)	(5,837)	
Trading debt securities $(12,866)$ $(27,963)$ Deferred tax assets and liabilities $(67,330)$ $(119,606)$ $(84,904)$ $(12,310)$ Acquisitions and sales of investment products $83,435$	Contingent liabilities	530,433	(11,398)	99,000	14,354	
Deferred tax assets and liabilities $(67,330)$ $(119,606)$ $(84,904)$ $(12,310)$ Acquisitions and sales of investment products $83,435$ Net cash provided by operating activities796,353 $1,521,838$ $632,901$ $91,764$ Cash flows from investing activities:38,845Purchases of property and equipment $38,845$ Proceeds from disposal of property and equipment $38,845$ Purchases of held-to-maturity investments(225,000)(17,000)(1,035)(150)Proceeds from sale or redemption of held-to-maturity investments(15,000)Purchases of short-term equity securities15,632Purchases of short-term equity securities36,863,887564Purchases of ond brot-term equity securities36,863,887564Purchases of ion stort-term equity securities3,6663,943(572)Proceeds from sale of other long-term investments(6,454)(91,256)(3,943)(572)Proceeds from investments held by consolidated funds(164,993)(28,629)(21,375)(3,099)Proceeds from investments held by consolidated funds(33,27)(5,029)(10,878)Proceeds from investments held by consolidated funds(33,65,7)(3,086)5,264Loans to related parties(164,993)(28,629)(21,375) <t< td=""><td>Lease assets and liabilities</td><td>(22,463)</td><td>(93,805)</td><td>(94,535)</td><td>(13,706)</td></t<>	Lease assets and liabilities	(22,463)	(93,805)	(94,535)	(13,706)	
Acquisitions and sales of investment products $83,435$ $  -$ Net cash provided by operating activities796,3531,521,838632,90191,764Cash flows from investing activities:796,3531,521,838632,90191,764Purchases of property and equipment(51,618)(2,271,216)(62,710)(9,092)Proceeds from disposal of property and equipment-38,845Purchase of held-to-maturity investments(225,000)(17,000)(1,035)(150)Proceeds from redemption of held-to-maturity investments176,389101,6399,6621,401Purchases of short-term equity securities15,632Purchases of short-term equity securities3,6863,887564Purchases of other long-term investments(6,454)(91,256)(3,943)(572)Proceeds from sale of other long-term investments26,6068,46519,3662,808Purchases of other long-term investments26,6068,46519,3662,808Proceeds from she of other long-term investments26,6068,46519,3662,808Proceeds from she of other long-term investments-(3,327)(75,029)(10,878)Proceeds from investments held by consolidated funds(3,327)(75,029)(10,878)Proceeds from investments held by consolidated funds-(3,327)(75,029)(10,878)Proceeds from investments held parties(164,993) <t< td=""><td>Trading debt securities</td><td></td><td>(14,804)</td><td>(192,866)</td><td>(27,963)</td></t<>	Trading debt securities		(14,804)	(192,866)	(27,963)	
Net cash provided by operating activities         796,353         1,521,838         632,901         91,764           Cash flows from investing activities: $   -$	Deferred tax assets and liabilities	(67,330)	(119,606)	(84,904)	(12,310)	
Cash flows from investing activities:Purchases of property and equipment $(51,618)$ $(2,271,216)$ $(62,710)$ $(9,092)$ Proceeds from disposal of property and equipment $ 38,845$ $ -$ Purchase of held-to-maturity investments $(225,000)$ $(17,000)$ $(1,035)$ $(150)$ Proceeds from redemption of held-to-maturity investments $176,389$ $101,639$ $9,662$ $1,401$ Purchases of available-for-sale investments $ (15,000)$ $ -$ Proceeds from sale or redemption of available-for-sale investments $ (15,000)$ $ -$ Purchases of short-term equity securities $ (15,02)$ $(250)$ Proceeds from sale of other long-term investments $ (6,454)$ $(91,256)$ $(3,943)$ $(572)$ Proceeds from sale of other long-term investments $26,606$ $8,465$ $19,366$ $2,808$ Purchase of investments held by consolidated funds $ (3,327)$ $(75,029)$ $(10,878)$ Proceeds from investments held by consolidated funds $72,608$ $8,777$ $30,627$ $4,440$ Loans to related parties $(164,993)$ $(28,629)$ $(21,375)$ $(3,099)$ Principal collection of loans to related parties $(67,865)$ $(10,988)$ $(73,296)$ $(10,627)$ Principal collection of loans to related parties $(67,865)$ $(101,988)$ $(73,296)$ $(10,627)$ Capital return from investments in affiliates $168,344$ $129,507$ $65,214$ $9,455$ </td <td>Acquisitions and sales of investment products</td> <td>83,435</td> <td>_</td> <td></td> <td>_</td>	Acquisitions and sales of investment products	83,435	_		_	
Cash flows from investing activities:Purchases of property and equipment $(51,618)$ $(2,271,216)$ $(62,710)$ $(9,092)$ Proceeds from disposal of property and equipment $ 38,845$ $ -$ Purchase of held-to-maturity investments $(225,000)$ $(17,000)$ $(1,035)$ $(150)$ Proceeds from redemption of held-to-maturity investments $176,389$ $101,639$ $9,662$ $1,401$ Purchases of available-for-sale investments $ 15,632$ $ -$ Purchases of short-term equity securities $ 15,632$ $ -$ Purchases of other long-term investments $ 18,975)$ $(1,722)$ $(250)$ Proceeds from sale of other long-term investments $ 3,886$ $3,887$ $564$ Purchase of other long-term investments $26,606$ $8,465$ $19,366$ $2,808$ Purchase of investments held by consolidated funds $ (3,327)$ $(75,029)$ $(10,878)$ Proceeds from investments held by consolidated funds $72,608$ $8,777$ $30,627$ $4,440$ Loans to related parties $174,523$ $18,101$ $36,308$ $5,264$ Loans disbursement to third parties $639,551$ $685,978$ $348,446$ $50,521$ Principal collection of loans originated to third parties $639,551$ $685,978$ $348,446$ $50,521$ Increase in investments in affiliates $66,344$ $129,507$ $65,214$ $9,455$ Proceeds from siny originated to third parties $639,551$ <td>Net cash provided by operating activities</td> <td>796,353</td> <td>1,521,838</td> <td>632,901</td> <td>91,764</td>	Net cash provided by operating activities	796,353	1,521,838	632,901	91,764	
Purchases of property and equipment $(51,618)$ $(2,271,216)$ $(62,710)$ $(9,092)$ Proceeds from disposal of property and equipment—38,845——Purchase of held-to-maturity investments $(225,000)$ $(17,000)$ $(1,035)$ $(15)$ Proceeds from redemption of held-to-maturity investments $176,389$ $101,639$ $9,662$ $1,401$ Purchases of available-for-sale investments— $(15,000)$ ——Proceeds from sale or redemption of available-for-sale investments— $(18,975)$ $(1,722)$ $(250)$ Proceeds from sale or short-term equity securities— $(6,454)$ $(91,256)$ $(3,943)$ $(572)$ Proceeds from sale of other long-term investments $26,606$ $8,465$ $19,366$ $2,808$ Purchase of investments held by consolidated funds— $(3,327)$ $(75,029)$ $(10,878)$ Proceeds from investments held by consolidated funds $72,608$ $8,777$ $30,627$ $4,440$ Loans to related parties $(164,993)$ $(28,629)$ $(21,375)$ $(3,099)$ Principal collection of loans to related parties $(17,934)$ $(1,007,378)$ $(200,111)$ $(29,012)$ Principal collection of loans or ginated to third parties $(67,865)$ $(10,98)$ $(73,296)$ $(10,627)$ Principal collection of loans or cash deconsolidated $20,331$ ———Acquisitions, net of cash acquired $8,096$ $(27,955)$ ——	Cash flows from investing activities:			· · · · ·	<i>,</i>	
Proceeds from disposal of property and equipment $ 38,845$ $ -$ Purchase of held-to-maturity investments(225,000)(17,000)(1,035)(150)Purchases of stort elemption of held-to-maturity investments176,389101,6399,6621,401Purchases of available-for-sale investments $-$ (15,000) $ -$ Proceeds from sale or redemption of available-for-sale investments $-$ (15,000) $ -$ Purchases of short-term equity securities $-$ (18,975)(1,722)(250)Proceeds from sale of other long-term investments $-$ 3,6863,887564Purchase of other long-term investments(6,454)(91,256)(3,943)(572)Proceeds from sale of other long-term investments26,6068,46519,3662,808Purchase of investments held by consolidated funds $-$ (14,993)(28,629)(21,375)(3,099)Principal collection of loans to related parties(174,52318,10136,3085,264Loans disbursement to third parties(417,934)(1,007,378)(200,111)(29,012)Principal collection of loans originated to third parties(67,865)(101,988)(73,296)(10,6221)Principal collection of loans originated to third parties(67,865)(101,988)(73,296)(10,6221)Principal collection of loans originated to third parties(67,865)(101,988)(73,296)(10,6221)Principal collection of loans originated to third parties(67,865) <t< td=""><td></td><td>(51,618)</td><td>(2,271,216)</td><td>(62.710)</td><td>(9.092)</td></t<>		(51,618)	(2,271,216)	(62.710)	(9.092)	
Purchase of held-to-maturity investments       (225,000)       (17,000)       (1,035)       (150)         Proceeds from redemption of held-to-maturity investments       176,389       101,639       9,662       1,401         Purchases of available-for-sale investments       -       (15,000)       -       -         Proceeds from sale or redemption of available-for-sale investments       -       15,632       -       -         Purchases of short-term equity securities       -       15,632       -       -         Purchases of other long-term investments       -       3,686       3,887       564         Purchase of other long-term investments       (6,454)       (91,256)       (3,943)       (572)         Proceeds from sale of other long-term investments       26,606       8,465       19,366       2,808         Purchase of investments held by consolidated funds       -       (3,327)       (75,029)       (10,878)         Proceeds from investments held by consolidated funds       72,608       8,777       30,627       4,440         Loans to related parties       (174,932)       (1,007,378)       (200,111)       (29,012)         Principal collection of loans to related parties       639,551       685,978       348,446       50,521         Loans disbursements in					(.,)	
Proceeds from redemption of held-to-maturity investments $176,389$ $101,639$ $9,662$ $1,401$ Purchases of available-for-sale investments- $(15,000)$ Proceeds from sale or redemption of available-for-sale investments- $(15,000)$ Purchases of short-term equity securities- $(18,975)$ $(1,722)$ $(250)$ Proceeds from short-term equity securities- $3,686$ $3,887$ $564$ Purchase of other long-term investments $(6,454)$ $(91,256)$ $(3,943)$ $(572)$ Proceeds from sale of other long-term investments $26,606$ $8,465$ $19,366$ $2,808$ Purchase of investments held by consolidated funds- $(3,327)$ $(75,029)$ $(10,878)$ Proceeds from investments held by consolidated funds72,608 $8,777$ $30,627$ $4,440$ Loans to related parties $(164,993)$ $(28,629)$ $(21,375)$ $(3,099)$ Principal collection of loans to related parties $(17,934)$ $(1,007,378)$ $(200,111)$ $(29,012)$ Principal collection of loans originated to third parties $639,551$ $685,978$ $348,446$ $50,521$ Increase in investments in affiliates $(67,865)$ $(101,988)$ $(73,296)$ $(10,627)$ Capital return from investments in affiliates $168,344$ $129,507$ $65,214$ $9,455$ Proceeds from disposal of subsidiaries, net of cash deconsolidated $20,331$ Acquisitions, net of cash acquired $8,096$ $(27,955)$ <td></td> <td>(225,000)</td> <td></td> <td>(1.035)</td> <td>(150)</td>		(225,000)		(1.035)	(150)	
Purchases of available-for-sale investments—(15,000)———Proceeds from sale or redemption of available-for-sale investments—15,632———Purchases of short-term equity securities—(18,975)(1,722)(250)Proceeds from short-term equity securities—3,6863,887564Purchases of other long-term investments(6,454)(91,256)(3,943)(572)Proceeds from sale of other long-term investments26,6068,46519,3662,808Purchase of investments held by consolidated funds——(3,327)(75,029)(10,878)Proceeds from investments held by consolidated funds72,6088,77730,6274,440Loans to related parties(164,993)(28,629)(21,375)(3,099)Principal collection of loans to related parties(174,52318,10136,3085,264Loans disbursement to third parties(417,934)(1,007,378)(200,111)(29,012)Principal collection of loans originated to third parties(67,865)(101,988)(73,296)(10,622)Capital return from investments in affiliates168,344129,50765,2149,455Proceeds from disposal of subsidiaries, net of cash deconsolidated20,331———Acquisitions, net of cash acquired8,096(27,955)———						
Proceeds from sale or redemption of available-for-sale investments       —       15,632       —       —         Purchases of short-term equity securities       —       (18,975)       (1,722)       (250)         Proceeds from short-term equity securities       —       3,686       3,887       564         Purchase of other long-term investments       (6,454)       (91,256)       (3,943)       (572)         Proceeds from sale of other long-term investments       26,606       8,465       19,366       2,808         Purchase of investments held by consolidated funds       —       (3,327)       (75,029)       (10,878)         Proceeds from investments held by consolidated funds       72,608       8,777       30,627       4,440         Loans to related parties       (164,993)       (28,629)       (21,375)       (3,099)         Principal collection of loans to related parties       174,523       18,101       36,308       5,264         Loans disbursement to third parties       639,551       685,978       348,446       50,521         Increase in investments in affiliates       (67,865)       (101,988)       (73,296)       (10,627)         Capital return from investments in affiliates       168,344       129,507       65,214       9,455         Proceeds from disp		_	(15,000)			
Purchases of short-term equity securities $(18,975)$ $(1,722)$ $(250)$ Proceeds from short-term equity securities $3,686$ $3,887$ $564$ Purchase of other long-term investments $(6,454)$ $(91,256)$ $(3,943)$ $(572)$ Proceeds from sale of other long-term investments $26,606$ $8,465$ $19,366$ $2,808$ Purchase of investments held by consolidated funds $(3,327)$ $(75,029)$ $(10,878)$ Proceeds from investments held by consolidated funds       72,608 $8,777$ $30,627$ $4,440$ Loans to related parties $(164,993)$ $(28,629)$ $(21,375)$ $(3,099)$ Principal collection of loans to related parties $174,523$ $18,101$ $36,308$ $5,264$ Loans disbursement to third parties $639,551$ $685,978$ $348,446$ $50,521$ Increase in investments in affiliates $(67,865)$ $(10,988)$ $(73,296)$ $(10,627)$ Capital return from investments in affiliates $168,344$ $129,507$ $65,214$ $9,455$ Proceeds from disposal of subsidiaries, net of cash deconsolidated $20,331$ </td <td></td> <td></td> <td></td> <td></td> <td></td>						
$\begin{array}{cccccccccccccccccccccccccccccccccccc$			(18,975)	(1,722)	(250)	
Purchase of other long-term investments $(6,454)$ $(91,256)$ $(3,943)$ $(572)$ Proceeds from sale of other long-term investments $26,606$ $8,465$ $19,366$ $2,808$ Purchase of investments held by consolidated funds $ (3,327)$ $(75,029)$ $(1,0878)$ Proceeds from investments held by consolidated funds $72,608$ $8,777$ $30,627$ $4,440$ Loans to related parties $(164,993)$ $(28,629)$ $(21,375)$ $(3,099)$ Principal collection of loans to related parties $174,523$ $18,101$ $36,308$ $5,264$ Loans disbursement to third parties $639,551$ $685,978$ $348,446$ $50,521$ Increase in investments in affiliates $(67,865)$ $(101,988)$ $(73,296)$ $(10,627)$ Capital return from investments in affiliates $168,344$ $129,507$ $65,214$ $9,455$ Proceeds from disposal of subsidiaries, net of cash deconsolidated $20,331$ ———Acquisitions, net of cash acquired $8,096$ $(27,955)$ ———			3,686	3,887	564	
Proceeds from sale of other long-term investments $26,606$ $8,465$ $19,366$ $2,808$ Purchase of investments held by consolidated funds $ (3,327)$ $(75,029)$ $(10,878)$ Proceeds from investments held by consolidated funds $72,608$ $8,777$ $30,627$ $4,440$ Loans to related parties $(164,993)$ $(28,629)$ $(21,375)$ $(3,099)$ Principal collection of loans to related parties $174,523$ $18,101$ $36,308$ $5,264$ Loans disbursement to third parties $639,551$ $685,978$ $348,446$ $50,521$ Increase in investments in affiliates $(67,865)$ $(101,988)$ $(73,296)$ $(10,627)$ Capital return from investments in affiliates $168,344$ $129,507$ $65,214$ $9,455$ Proceeds from disposal of subsidiaries, net of cash deconsolidated $20,331$ $  -$ Acquisitions, net of cash acquired $8,096$ $(27,955)$ $ -$		(6,454)	(91,256)	(3,943)	(572)	
Purchase of investments held by consolidated funds         — $(3,327)$ $(75,029)$ $(10,878)$ Proceeds from investments held by consolidated funds         72,608         8,777         30,627         4,440           Loans to related parties $(164,993)$ $(28,629)$ $(21,375)$ $(3,09)$ Principal collection of loans to related parties $174,523$ $18,101$ $36,308$ $5,264$ Loans disbursement to third parties $(417,934)$ $(1,007,378)$ $(200,111)$ $(29,012)$ Principal collection of loans originated to third parties $639,551$ $685,978$ $348,446$ $50,521$ Increase in investments in affiliates $(67,865)$ $(10,988)$ $(73,296)$ $(10,627)$ Capital return from investments in affiliates $168,344$ $129,507$ $65,214$ $9,455$ Proceeds from disposal of subsidiaries, net of cash deconsolidated $20,331$ —         —         —           Acquisitions, net of cash acquired $8,096$ $(27,955)$ —         —         —		26,606				
Proceeds from investments held by consolidated funds         72,608         8,777         30,627         4,440           Loans to related parties         (164,993)         (28,629)         (21,375)         (3,099)           Principal collection of loans to related parties         174,523         18,101         36,308         5,264           Loans disbursement to third parties         (417,934)         (1,007,378)         (200,111)         (29,012)           Principal collection of loans originated to third parties         639,551         685,978         348,446         50,521           Increase in investments in affiliates         (67,865)         (101,988)         (73,296)         (10,627)           Capital return from investments in affiliates         168,344         129,507         65,214         9,455           Proceeds from disposal of subsidiaries, net of cash deconsolidated         20,331         —         —         —           Acquisitions, net of cash acquired         8,096         (27,955)         —         —         —		_	(3,327)		(10,878)	
Loans to related parties         (164,993)         (28,629)         (21,375)         (3,099)           Principal collection of loans to related parties         174,523         18,101         36,308         5,264           Loans disbursement to third parties         (417,934)         (1,007,378)         (200,111)         (29,012)           Principal collection of loans originated to third parties         639,551         685,978         348,446         50,521           Increase in investments in affiliates         (67,865)         (101,988)         (73,296)         (10,627)           Capital return from investments in affiliates         168,344         129,507         65,214         9,455           Proceeds from disposal of subsidiaries, net of cash deconsolidated         20,331         —         —         —           Acquisitions, net of cash acquired         8,096         (27,955)         —         —         —	Proceeds from investments held by consolidated funds	72,608	8,777	30.627	4,440	
Principal collection of loans to related parties         174,523         18,101         36,308         5,264           Loans disbursement to third parties         (417,934)         (1,007,378)         (200,111)         (29,012)           Principal collection of loans originated to third parties         639,551         685,978         348,446         50,521           Increase in investments in affiliates         (67,865)         (101,988)         (73,296)         (10,627)           Capital return from investments in affiliates         168,344         129,507         65,214         9,455           Proceeds from disposal of subsidiaries, net of cash deconsolidated         20,331         —         —         —           Acquisitions, net of cash acquired         8,096         (27,955)         —         —         —		(164,993)	(28,629)	(21,375)	(3,099)	
Loans disbursement to third parties         (417,934)         (1,007,378)         (200,111)         (29,012)           Principal collection of loans originated to third parties         639,551         685,978         348,446         50,521           Increase in investments in affiliates         (67,865)         (101,988)         (73,296)         (10,627)           Capital return from investments in affiliates         168,344         129,507         65,214         9,455           Proceeds from disposal of subsidiaries, net of cash deconsolidated         20,331         —         —         —           Acquisitions, net of cash acquired         8,096         (27,955)         —         —         —	Principal collection of loans to related parties	174,523	18,101		5,264	
Principal collection of loans originated to third parties639,551685,978348,44650,521Increase in investments in affiliates(67,865)(101,988)(73,296)(10,627)Capital return from investments in affiliates168,344129,50765,2149,455Proceeds from disposal of subsidiaries, net of cash deconsolidated20,331———Acquisitions, net of cash acquired8,096(27,955)———		(417,934)	(1,007,378)	(200,111)	(29,012)	
Increase in investments in affiliates         (67,865)         (101,988)         (73,296)         (10,627)           Capital return from investments in affiliates         168,344         129,507         65,214         9,455           Proceeds from disposal of subsidiaries, net of cash deconsolidated         20,331         —         —         —           Acquisitions, net of cash acquired         8,096         (27,955)         —         —         —					50,521	
Capital return from investments in affiliates168,344129,50765,2149,455Proceeds from disposal of subsidiaries, net of cash deconsolidated20,331———Acquisitions, net of cash acquired8,096(27,955)——	Increase in investments in affiliates					
Proceeds from disposal of subsidiaries, net of cash deconsolidated 20,331 — — — Acquisitions, net of cash acquired 8,096 (27,955) — — —						
Acquisitions, net of cash acquired 8.096 (27,955) — — —			· —	·		
			(27,955)	_	_	
				74,289	10,773	

The accompanying notes are an integral part of these consolidated financial statements.

# Noah Holdings Limited Consolidated Statements of Cash Flows (Amount in Thousands)

	Year Ended December 31,				
	2020	2021	2022	2022	
	RMB	RMB	RMB	US\$	
Cash flows from financing activities:					
Proceeds from offereing, net of issuance cost		—	247,015	35,814	
Proceeds from issuance of ordinary shares upon exercise of stock options	33,372	11,114	1,493	216	
Contribution from non-controlling interests	_	43,363	17,680	2,563	
Distributions to non-controlling interests	(28,335)	(5,772)	—		
Payments to acquire non-controlling interests in subsidiaries	(4,000)	(178,807)	_		
Divestment of non-controlling interests	(90,849)	(10,643)	(23,653)	(3,429)	
Payment for repurchase of ordinary shares	(281,610)	(372,376)	_		
Payments of assumed liability resulting from certain asset acquisition			(8,774)	(1,272)	
Net cash (used in) provided by financing activities	(371,422)	(513,121)	233,761	33,892	
Effect of exchange rate changes	(148,745)	(46,714)	81,054	11,751	
Net increases (decrease) in cash, cash equivalents and restricted cash	628,770	(1,610,091)	1,022,005	148,180	
Cash, cash equivalents and restricted cash—beginning of the year	4,393,934	5,022,704	3,412,613	494,782	
Cash, cash equivalents and restricted cash—end of the year	5,022,704	3,412,613	4,434,618	642,962	
Supplemental disclosure of cash flow information:					
Cash paid for income taxes	310,586	364,120	407,494	59,081	
Supplemental disclosure of non-cash investing and financing activities:					
Purchase of property and equipment in other current liabilities	1,662	44,875	36,763	5,330	
Consideration payable of repurchase of ordinary shares	9,303	_	_	_	
Operating lease right-of-use assets obtained in exchange for operating lease liabilities	64,275	52,183	55,761	8,085	
Reconciliation to amounts on consolidated balance sheets:					
Cash and cash equivalents	5,005,211	3,404,603	4,403,915	638,508	
Restricted cash	9,993	510	23,203	3,364	
Restricted cash - non-current included in other non-current assets	7,500	7,500	7,500	1,090	
Total cash, cash equivalents and restricted cash	5,022,704	3,412,613	4,434,618	642,962	

The accompanying notes are an integral part of these consolidated financial statements.

## Noah Holdings Limited Notes to the Consolidated Financial Statements For the Years Ended December 31, 2020, 2021 and 2022 (In Thousands Renminbi, except for share and per share data, or otherwise stated)

## 1. Organization and Principal Activities

Noah Holdings Limited ("Company") was incorporated on June 29, 2007 in the Cayman Islands with limited liability. The Company, through its subsidiaries and consolidated variable interest entities ("VIEs") (collectively, the "Group"), is a leading and pioneer wealth management service provider in the People's Republic of China ("PRC") offering comprehensive one-stop advisory services on global investment and asset allocation primarily for high net wealth ("HNW") investors. The Group began offering services in 2005 through Shanghai Noah Investment Management Co., Ltd. ("Noah Investment"), a consolidated VIE, founded in the PRC in August 2005.

### 2. Summary of Principal Accounting Policies

#### (a) Basis of Presentation

The consolidated financial statements were prepared in accordance with accounting principles generally accepted in the United States of America ("U.S. GAAP").

## (b) Principles of Consolidation

The consolidated financial statements include the financial statements of the Company, its subsidiaries and consolidated VIEs. All inter-company transactions and balances have been eliminated upon consolidation.

A consolidated subsidiary is an entity in which the Company, directly or indirectly, controls more than one half of the voting power or has the power to: appoint or remove the majority of the members of the board of directors; cast a majority of votes at the meeting of the board of directors; or govern the financial and operating policies of the investee under a statute or agreement among the shareholders or equity holders.

U.S. GAAP provides guidance on the identification and financial reporting for entities over which control is achieved through means other than voting interests. The Group evaluates each of its interests in entities to determine whether or not the investee is a VIE and, if so, whether the Group is the primary beneficiary of such VIE. In determining whether the Group is the primary beneficiary, the Group considers if the Group (1) has power to direct the activities that most significantly affects the economic performance of the VIE, and (2) receives the economic benefits of the VIE that could be significant to the VIE. The consolidation guidance requires an analysis to determine (i) whether an entity in which the Group holds a variable interest is a VIE and (ii) whether the Group's involvement, through holding interests directly or indirectly in the entity or contractually through other variable interests (for example, management and performance income), would give it a controlling financial interest. If deemed the primary beneficiary, the Group consolidates the VIE.

## Consolidation through contractual arrangements

The Company had been engaged in the asset management business through contractual arrangements among its PRC subsidiary, Shanghai Noah Investment (Group) Co., Ltd ("Noah Group"), its PRC VIE, Noah Investment, and Noah Investment's shareholders ("Registered Shareholders"). The Group relies on the contractual agreements with Noah Investment and the Registered Shareholders for a portion of its operations in the PRC, including the Group's asset management business. Because of the contractual arrangements, the Company is able to consolidate the financial results of Noah Investment and its operating subsidiaries.



Since the Company does not have any equity interests in Noah Investment, in order to exercise effective control over its operations, the Company, through Noah Group, entered into a series of contractual arrangements with Noah Investment and its shareholders, pursuant to which the Company is entitled to receive effectively all economic benefits generated from all the equity interests in Noah Investment. These contractual arrangements include:

### (i) Exclusive Option Agreement

Pursuant to an exclusive option agreement entered into by the Registered Shareholders and Noah Group in September 2007 (the "Exclusive Option Agreement"), the Registered Shareholders granted Noah Group or its third-party designee an irrevocable and exclusive option to purchase all or part of their equity interests in Noah Investment when and to the extent permitted by PRC law. The purchase price shall be the minimum purchase price permitted under PRC law, or a higher price as otherwise agreed by the Noah Group. Noah Group may exercise such option at any time and from time to time until it has acquired all equity interests of Noah Investment. During the term of this agreement, the Registered Shareholders are prohibited from transferring their equity interests in Noah Investment to any third party, and Noah Investment is prohibited from declaring and paying any dividend without Noah Group's prior consent.

## (ii) Exclusive Support Service Agreement

Pursuant to an exclusive support service agreement entered into by Noah Investment and Noah Group in September 2007 (the "Exclusive Support Service Agreement"), Noah Investment has engaged Noah Group as its exclusive technical and operational consultant to support Noah Investment's operational activities. Noah Group has agreed to provide certain support services to Noah Investment, including client management, technical and operational support and other services, for which Noah Investment has agreed to pay to Noah Group service fees determined based on actual services provided, which shall be the income of Noah Investment, less (i) expenses and costs, and (ii) the License Fee (as defined below). Noah Group is also obligated to grant Noah Investment licenses to use certain intellectual property rights, for which Noah Investment has agreed to pay license fees (the "License Fee") at the rates set by the board of Noah Group.

## (iii) Share Pledge Agreement

Pursuant to the share pledge agreement entered into by each of the Registered Shareholders and Noah Group in September 2007 (the "Share Pledge Agreement"), the Registered Shareholders pledged all of their equity interests in Noah Investment (the "Pledge Equity Interests") to Noah Group as collateral to secure their obligations under the Exclusive Option Agreement and Noah Investment's obligations under the Exclusive Support Service Agreement. In the case that Noah Investment increases its registered capital upon prior written consent of Noah Group, the Pledge Equity Interests shall include all the additional equity interests subscribed by the Registered Shareholders in such capital increase. If Noah Investment or the Registered Shareholders breach any of their respective obligations under the Exclusive Support Service Agreement or the Exclusive Option Agreement, Noah Group, as the pledgee, will be entitled to certain rights, including being repaid in priority by the proceeds from auction or sale of the Pledge Equity Interests. The share pledges under the Share Pledge Agreement have been registered with competent branches of State Administration for Market Regulation of the PRC.

## (iv) Powers of Attorney

Each of the Registered Shareholders executed a power of attorney in September 2007 (the "Powers of Attorney"), respectively, to grant Noah Group or its designee the power of attorney to act on his or her behalf on all matters pertaining to Noah Investment and to exercise all of his or her rights as the registered shareholder of Noah Investment, including the right to attend shareholders meetings, appoint board members and senior management members, other voting rights and the right to transfer all or a part of his or her equity interests in Noah Investment. The Powers of Attorney shall remain irrevocable and effective during the period that the Registered Shareholders are shareholders of Noah Investment.

The contractual arrangements provide the Company effective control over Noah Investment and its subsidiaries, while the Share Pledge Agreement secure the equity owners' obligations under the relevant agreements. Because the Company, through Noah Group, has (i) the power to direct the activities of Noah Investment that most significantly affect its economic performance and (ii) the right to receive substantially all of the benefits from Noah Investment, the Company is deemed the primary beneficiary of Noah Investment. Accordingly, the Group has consolidated the financial statements of Noah Investment since its inception. The aforementioned contractual agreements are effective agreements between a parent and a consolidated subsidiary, neither of which is separately accounted for in the consolidated financial statements (i.e. a call option on subsidiary shares under the Exclusive Option Agreement or a guarantee of subsidiary performance under the Share Pledge Agreement) or are ultimately eliminated upon consolidation (i.e. service fees under the Exclusive Support Service Agreement).

The Company believes that its corporate structure and the contractual arrangements do not result in a violation of the current applicable PRC laws and regulations. The Company's PRC Legal Adviser, based on its understanding of PRC laws and regulations currently in effect, is of the opinion that each of the contracts under the contractual arrangements among the Company's wholly-owned PRC subsidiary, Noah Group, Noah Investment, and its shareholders, is valid, legal and binding in accordance with its terms. However, the Company has been further advised by its PRC Legal Adviser that as there are substantial uncertainties regarding the interpretation and application of PRC laws and regulations and relevant regulatory measures concerning the foreign investment restrictions and administrative licenses and permits related to various underlying industries, there can be no assurance that the PRC government authorities or courts, or other authorities that regulate the industries that the Group's funds are directly or indirectly investing into, would agree that the Company's corporate structure or any of the contracts under the contractual arrangements comply with PRC licensing, registration or other regulatory requirements, with existing policies or with requirements or policies that may be adopted in the future. PRC laws and regulations governing the legality, validity and enforceability of the contractual arrangements are uncertain and the relevant government authorities have broad discretion in interpreting these laws and regulations.

If the Company's corporate structure and the contractual arrangements are deemed by relevant regulatory authorities to be illegal, either in whole or in part, the Company may lose control of its VIEs and have to modify such structure to comply with regulatory requirements. However, there can be no assurance that the Company can achieve this without material disruption to its business. Further, if the Company's corporate structure and the contractual arrangements are found to be in violation of any existing or future PRC laws or regulations, the relevant regulatory authorities would have broad discretion in dealing with such violations, including:

- revoking the Group's business and operating licenses;
- levying fines on the Group;
- confiscating any of the Group's income that they deem to be obtained through illegal operations;
- shutting down the Group's services;
- discontinuing or restricting the Group's operations in China;
- imposing conditions or requirements with which the Group may not be able to comply;
- requiring the Group to change its corporate structure and the contractual arrangements;
- restricting or prohibiting the Group's use of the proceeds from overseas offering to finance the VIEs' business and operations; and
- taking other regulatory or enforcement actions that could be harmful to the Group's business.

## Consolidation of investment funds

In evaluating whether the investment funds in the legal form of limited partnership the Group manages as general partner are VIEs or not, the Group firstly assesses whether a simple majority or lower threshold of limited partnership interests, excluding interests held by the general partner, parties under common control of the general partner, or parties acting on behalf of the general partner, have substantive kick-out rights or participating rights. If such rights exist, the limited partnership is not deemed as a VIE and no further analysis will be performed. If the limited partnership is assessed to be a VIE, the Group will further assess whether there is any interest it has constituted a variable interest. The Group concludes that the service fees it earns, including carried interest earned in the capacity of general partner, are commensurate with the level of effort required to provide such services and are at arm's length and therefore are not deemed as variable interests. Before 2015, all limited partnerships the Group managed as general partner had substantive kick-out rights exercisable by a simple-majority of non-related limited partners have substantive kick-out rights exercisable by a simple-majority of non-related limited partners have substantive kick-out rights exercisable by a simple-majority of non-related limited partners have substantive kick-out rights exercisable by a simple-majority of non-related limited partners have substantive kick-out rights exercisable by a simple-majority of non-related limited partners have substantive kick-out rights exercisable by a simple-majority of non-related limited partners have substantive kick-out rights exercisable by a simple-majority of non-related limited partners have substantive kick-out rights exercisable by a simple-majority of non-related limited partners have substantive kick-out rights exercisable by a simple-majority of non-related limited partners have substantive kick-out rights exercisable by a simple-majority of non-related limited partner

The Group also manages contractual funds as fund manager and earns management fee and/or performance-based income. The contractual funds are VIEs as the fund investors do not have substantive kick-out rights or participating rights. The Group from time to time invested in the contractual funds it manages for investment income. Such investments constitute variable interests to the contractual funds.

The Group determines whether it is a primary beneficiary of a VIE when it initially involves with a VIE and reconsiders that conclusion when facts and circumstances change.

The Group does not provide performance guarantees and has no other financial obligation to provide funding to consolidated VIEs other than its own capital commitments.

During the year ended December 31, 2020, the Group deconsolidated an investment fund upon the withdrawal of partial investment as it was no longer the primary beneficiary of the fund. As of the date of deconsolidation, the Group's total assets, total liabilities and non-controlling interests were reduced by RMB757.8 million, RMB108.6 million and RMB649.2 million, respectively.

The Group assessed whether it was the primary beneficiary and consolidated or deconsolidated several funds during the years ended December 31, 2020, 2021 and 2022, other than the transaction described herein, the impact of which was immaterial.

The following amounts of Noah Investment and its subsidiaries and the consolidated funds were included in the Group's consolidated financial statements and are presented before the elimination of intercompany transactions with the non-VIE subsidiaries of the Group.

	(Ar	As of December 31, (Amount in Thousands)		
	2021 RMB	2022 RMB	2022 US\$	
Cash and cash equivalents	1,181,479	1,566,729	227,154	
Restricted cash	510	1,916	278	
Short-term investments	9,662	82,594	11,975	
Accounts receivable, net	475,652	161,957	23,482	
Amounts due from related parties, net	276,744	287,577	41,694	
Loans receivables, net	50,884	68,805	9,976	
Other current assets	53,247	64,900	9,410	
Long-term investments	300,720	348,992	50,599	
Investment in affiliates	854,138	858,700	124,500	
Property and equipment, net	43,971	35,694	5,175	
Operating lease right-of-use assets, net	15,031	13,598	1,972	
Deferred tax assets	63,312	92,105	13,354	
Other non-current assets	7,620	3,753	544	
Total assets	3,332,970	3,587,320	520,113	
Accrued payroll and welfare expenses	381,653	236,131	34,236	
Income tax payable	149,226	123,099	17,848	
Amounts due to the Group's subsidiaries*	179,325	55,762	8,085	
Deferred revenue	6,721	8,616	1,249	
Other current liabilities	238,738	178,652	25,902	
Deferred tax liabilities	254	17,719	2,569	
Other non-current liabilities	53,119	13,967	2,025	
Operating lease liabilities, non-current	15,512	6,850	993	
Total liabilities	1,024,548	640,796	92,907	

\*Amounts due to the Group's subsidiaries are eliminated in the process of preparing the consolidated balance sheets.

	Year Ended December 31, (Amount in Thousands)				
	2020	2021	2022	2022	
_	RMB	RMB	RMB	US\$	
Revenues:					
Revenues from others					
One-time commissions	161,272	552,761	365,927	53,054	
Recurring service fees		50,817	50,494	7,321	
Other service fees	84,752	69,951	105,612	15,312	
Total revenues from others	246,024	673,529	522,033	75,687	
Revenues from funds Gopher manages					
One-time commissions	36,290	86,801	50,227	7,282	
Recurring service fees	569,154	588,337	665,724	96,521	
Performance-based income	133,276	165,791	51,688	7,494	
Total revenues from funds Gopher manages	738,720	840,929	767,639	111,297	
Total revenues <sup>(1)</sup>	984,744	1,514,458	1,289,672	186,984	
Less: VAT related surcharges	(6,155)	(9,350)	(7,452)	(1,080)	
Net revenues	978,589	1,505,108	1,282,220	185,904	
Total operating cost and expenses <sup>(2)</sup>	(524,913)	(867,215)	(586,993)	(85,106)	
Total other income	68,444	23,868	105,426	15,285	
Net income	393,299	616,421	658,023	95,404	
Net income attributable to Noah Holdings Limited shareholders	393,508	621,010	628,645	91,145	
Cash flows (used in) provided by operating activities <sup>(3)</sup>	(409,359)	562,400	661,944	95,973	
Cash flows provided by (used in) investing activities	357,026	(207,114)	(275,289)	(39,913)	
Cash flows used in financing activities	—	(16,416)	—	—	

(1) The total revenues include intragroup transactions amounted to RMB43,101, RMB38,399 and RMB64,419 for the years ended December 31, 2020, 2021 and 2022, respectively, which were eliminated in the process of preparing the consolidated statements of operations.

- (2) The total operating cost and expenses include intragroup transactions amounted to RMB141,702, RMB186,962 and RMB264,376 for the years ended December 31, 2020, 2021 and 2022, respectively, which were eliminated in the process of preparing the consolidated statements of operations.
- (3) Cash flows provided by operating activities in 2020, 2021 and 2022 include amounts due to the Group's subsidiaries of RMB143,454, RMB179,325 and RMB55,762 (US\$8,085).

The VIEs contributed an aggregate of 29.6%, 35.1% and 41.4% of the consolidated net revenues for the years ended December 31, 2020, 2021 and 2022, respectively and an aggregate of 47.2% and 66.4% of the consolidated net income for the years ended December 31, 2020 and 2022, respectively. For the year ended December 31, 2021, the net income of the VIEs contributed an aggregate 36.2% of the consolidated net income excluding the settlement expenses. As of December 31, 2021 and 2022, the VIEs accounted for an aggregate of 30.6% and 30.4%, respectively, of the consolidated total assets.

There are no consolidated assets of the VIEs and their subsidiaries that are collateral for the obligations of the VIEs and their subsidiaries and can only be used to settle the obligations of the VIEs and their subsidiaries, except for the cash held by the consolidated funds of which cash could only be used by the consolidated funds. There are no terms in any arrangements, considering both explicit arrangements and implicit variable interests that require the Company or its subsidiaries to provide financial support to the VIEs. However, if the VIEs ever need financial support, the Company or its subsidiaries may, at its option and subject to statutory limits and restrictions, provide financial support to its VIEs through loans to the shareholders of the VIEs or entrustment loans to the VIEs.

Relevant PRC laws and regulations restrict the VIEs from transferring a portion of their net assets, equivalent to the balance of its statutory reserve and its share capital, to the Group in the form of loans and advances or cash dividends. Please refer to Note 17 for disclosure of restricted net assets.

As of December 31, 2021 and 2022, the Group had some variable interests in various investment funds and contractual funds that were VIEs but were not consolidated by the Group as the Group was not determined to be the primary beneficiary of the funds. The maximum potential financial statement loss the Group could incur if the investment funds and contractual funds were to default on all of their obligations is (i) the loss of value of the interests in such investments that the Group holds, including equity investments recorded in investments in affiliates as well as debt securities investments recorded in short-term investments and long-term investments in the consolidated balance sheet, and (ii) any management fee and/or carried interest receivables as well as loans to the funds recorded in amounts due from related parties. The following table summarizes the Group's maximum exposure to loss associated with identified non-consolidated VIEs in which it holds variable interests as of December 31, 2021 and 2022, respectively.

		As of December 31, (Amount in Thousands)		
	2021 RMB	2022 RMB	2022 US\$	
Amounts due from related parties	40,401	25,473	3,693	
Investments	497,154	508,376	73,708	
Maximum exposure to loss in non-consolidated VIEs	537,555	533,849	77,401	

The Group has not provided other form of financial support to these non-consolidated VIEs during the years ended December 31, 2021 and 2022, and had no liabilities, contingent liabilities, or guarantees (implicit or explicit) related to these non-consolidated VIEs as of December 31, 2021 and 2022.

#### (c) Use of Estimates

The preparation of financial statements in conformity with U.S. GAAP requires management to make estimates and assumptions that affect the reported amounts of assets and liabilities and the disclosures of contingent assets and liabilities at the date of the financial statements and the reported amounts of revenue and expense during the reporting period. Actual results could differ materially from such estimates. Significant accounting estimates reflected in the Group's consolidated financial statements include assumptions used to determine valuation allowance for deferred tax assets, allowance for credit losses, fair value measurement of underlying investment portfolios of the funds that the Group invests, fair value of financial instruments, assumptions related to the consolidation of entities in which the Group holds variable interests, assumptions related to the valuation of share-based compensation, variable consideration for revenue recognition, impairment of long-term investments, impairment of long-lived assets, determination of the incremental borrowing rates used for operating lease liabilities and loss contingencies.

## (d) Concentration of Credit Risk

The Group is subject to potential significant concentrations of credit risk consisting principally of cash and cash equivalents, accounts receivable, amounts due from related parties, loan receivables and investments. All of the Group's cash and cash equivalents and more than half of investments are held at financial institutions, Group's management believes, to be high credit quality. The Group also invests in equity securities of private companies, of which no single equity security accounted for more than 3% of total assets as of December 31, 2021, and 2022. In addition, the Group's investment policy limits its exposure to concentrations of credit risk.

Credit of lending business is controlled by the application of credit approvals, limits and monitoring procedures. To minimize credit risk, the Group requires collateral in form of right to securities. The Group identifies credit risk on a customer by customer basis. The information is monitored regularly by management.

There were no investment product providers which accounted for 10% or more of total revenues for the years ended December 31, 2020. There was an investment product provider which accounted for 11.4% and 11.1% of the Group's total revenues for the year ended December 31, 2021 and 2022.

### (e) Investments in Affiliates

Affiliated companies are entities over which the Group has significant influence, but which it does not control. The Group generally considers an ownership interest of 20% or higher to represent significant influence. Investments in affiliates are accounted for by the equity method of accounting. Under this method, the Group's share of the post-acquisition profits or losses of affiliated companies is recognized in the statements of operations and its shares of post-acquisition movements in other comprehensive income are recognized in other comprehensive income. Unrealized gains on transactions between the Group and its affiliated companies are eliminated to the extent of the Group's interest in the affiliated companies; unrealized losses are also eliminated unless the transaction provides evidence of an impairment of the asset transferred. When the Group's share of losses in an affiliated company equals or exceeds its interest in the affiliated company, the Group does not recognize further losses, unless the Group has incurred obligations or made payments on behalf of the affiliated company. Any dividends received on affiliated companies are recorded as a reduction to the investment balance. An impairment loss is recorded when there has been a loss in value of the investment that is other than temporary.

The Group also considers it has significant influence over the funds that it serves as general partner or fund manager. For funds that the Group is not deemed the primary beneficiary of these funds, the equity method of accounting is accordingly used for investments by the Group in these funds. In addition, the investee funds meet the definition of an Investment Company under ASC 946 and are required to report their investment assets at fair value. The Group records its equity pick-up based on its percentage ownership of the investee funds' operating result.

## (f) Fair Value of Financial Instruments

The Group records certain of its financial assets and liabilities at fair value on a recurring basis. Fair value reflects the price that would be received from selling an asset or paid to transfer a liability in an orderly transaction between market participants at the measurement date. When determining the fair value measurements for assets and liabilities required or permitted to be recorded at fair value, the Group considers the principal or most advantageous market in which it would transact and considers assumptions that market participants would use when pricing the asset or liability.

The Group applies a fair value hierarchy that requires an entity to maximize the use of observable inputs and minimize the use of unobservable inputs when measuring fair value. A financial instrument's categorization within the fair value hierarchy is based upon the lowest level of input that is significant to the fair value measurement. The hierarchy is as follows:

Level 1 applies to assets or liabilities for which there are quoted prices in active markets for identical assets or liabilities.

Level 2 applies to assets or liabilities for which there are inputs other than quoted prices included within Level 1 that are observable for the asset or liability, such as quoted prices for similar assets or liabilities in active markets; quoted prices for identical asset or liabilities in markets with insufficient volume or infrequent transactions (less active markets); or model-derived valuations in which significant inputs are observable or can be derived principally from, or corroborated by, observable market data.

Level 3 applies to assets or liabilities for which there are unobservable inputs to the valuation methodology that are significant to the measurement of the fair value of the assets or liabilities.

As a practical expedient, the Group uses Net Asset Value ("NAV") or its equivalent to measure the fair value of certain private equity funds. NAV is primarily determined based on information provided by external fund administrators.

## (g) Cash and Cash Equivalents

Cash and cash equivalents consist of cash on hand, demand deposits, fixed term deposits and money market funds, which are unrestricted as to withdrawal and use, and which have original maturities of three months or less when purchased, presenting insignificant risk of changes in value.

As of December 31, 2021 and 2022, cash and cash equivalents of RMB24,806 and RMB11,455, respectively, was held by the consolidated funds. Cash and cash equivalents held by the consolidated funds represents cash that, although not legally restricted, is not available to general liquidity needs of the Group as the use of such funds is generally limited to the investment activities of the consolidated funds.

## (h) Restricted Cash

The Group's restricted cash primarily represents cash legally set aside for specified purposes, including (1) cash deposits required by China Insurance Regulatory Commission for entities engaging in insurance agency or brokering activities in the PRC, which cannot be withdrawn without the written approval of the China Insurance Regulatory Commission, and (2) cash held on behalf of clients which shall be segregated or set aside based on the rules mandated by regulators.

#### (i) Investments

The Group invests in debt securities and accounts for the investments based on the nature of the products invested, and the Group's intent and ability to hold the investments to maturity.

The Group's investments in debt securities include marketable bond fund securities, trust products, asset management plans, contractual funds and real estate funds those have a stated maturity and normally pay a prospective fixed rate of return and secondary market equity fund products, the underlying assets of which are portfolios of equity investments in listed enterprises. The Group classifies the investments in debt securities as held-to-maturity when it has both the positive intent and ability to hold them until maturity. Held-to-maturity investments are recorded at amortized cost and are classified as long-term or short-term according to their contractual maturity. Long-term investments are reclassified as short-term when their contractual maturity date is less than one year. Investments that are bought and held principally for the purpose of selling them in the near term are classified as trading debt securities. Investments that do not meet the criteria of held-to-maturity or trading debt securities are classified as available-for-sale, and are reported at fair value with changes in fair value deferred in other comprehensive income.

The Group records equity investments that are not subject to equity method of accounting at fair value, with gains and losses recorded through net earnings. In accordance with ASC 321, the Group elects the measurement alternative and records certain equity investments without readily determinable fair value at cost, less impairments, plus or minus observable price changes. The Group continues to apply the alternative measurement guidance until the investments have readily determinable fair values or become eligible for the NAV practical expedient. The Group may subsequently elect to measure such investments at fair value and the election of changing measurement approach is irrevocable. For the year ended December 31, 2022, the Group subsequently elected to apply fair value measurement for several equity investments initially measured at cost, less impairment, and upon the election, RMB105,856 of fair value gain was recorded in the investment income.

Equity investments the Group elects to use measurement alternative are evaluated for impairment qualitatively at each reporting date based on various factors, including projected and historical financial performance, cash flow forecasts and financing needs, the regulatory and economic environment of the investee and overall health of the investee's industry. If impairment indicators of the investment are noted, the Group has to estimate the fair value of the investment in accordance with ASC 820. An impairment loss in net income will be recognized equal to the difference between the carrying value and fair value if the fair value is less than the investment's carrying value.

For held-to-maturity investments, the Group evaluates current expected credit loss ("CECL") upon acquisition at the pool level based on available information relevant to assessing the collectability of cash flows. An expected credit loss will be recognized as an allowance through earnings if the net amount of cash flow expected to be collected is less than the amortized cost basis. For available-forsale investments, the impairment is assessed under the specific identification method based on available quantitative and qualitative evidences, and the credit loss is recorded through an allowance approach as opposed to a permanent write-down of cost basis.

## (j) Non-controlling interests

A non-controlling interest in a subsidiary of the Group represents the portion of the equity (net assets) in the subsidiary not directly or indirectly attributable to the Group. Non-controlling interests are presented as a separate component of equity in the consolidated balance sheet, earnings and other comprehensive income are attributed to controlling and non-controlling interests.

The following schedule shows the effects of changes in the Company's ownership interest in less than wholly owned subsidiaries on equity attributable to Noah Holdings Limited shareholders:

	_	Years Ended D (Amount in T		
	2020	2021	2022	2022
Not (leas) in some officiants black. No shall the line of the data such a line	RMB	RMB	RMB	US\$
Net (loss) income attributable to Noah Holdings Limited shareholders	(745,225)	1,314,131	976,571	141,587
Transfers from (to) the non-controlling interests:				
Increase (decrease) in Noah's equity by acquiring equity interests from non-				
controlling interests	373	(187,090)	—	
Increase (decrease) in Noah's equity from divestment of non-controlling interests	—	3,547	(10,315)	(1,496)
Increase in Noah's capital from contribution of non-controlling interests	—	15,689	—	
Decrease in Noah's equity from distributions to non-controlling interests	—	—	(6,500)	(942)
Net transfers from (to) non-controlling interests	373	(167,854)	(16,815)	(2,438)
Change from net (loss) income attributable to Noah Holdings Limited shareholders				
and transfers from (to) non-controlling interests	(744,852)	1,146,277	959,756	139,149

In 2021, the Group purchased equity interests in subsidiaries from certain non-controlling interest holders (unrelated third parties) for cash considerations of RMB178.8 million while the Group maintains control of subsidiaries and thus represents equity transactions. The transactions were accounted for equity transactions with no impact on current period earnings, given the Group maintained the control of the subsidiaries before and after the transactions.

## (k) Property and Equipment, net

Property and equipment is stated at cost less accumulated depreciation, and is depreciated using the straight-line method over the following estimated useful lives:

	<b>Estimated Useful Lives in Years</b>
Leasehold improvements	Shorter of the lease term or expected useful life
Furniture, fixtures and equipment	3 - 5 years
Motor vehicles	5 years
Software	2 - 5 years
Buildings	30 years

The estimated useful life of buildings acquired in the year of 2021 was determined based on the remaining term of the real estate certificate.

Gains and losses from the disposal of property and equipment are included in income from operations.

## (1) Impairment of long-lived assets

The Group reviews long-lived assets for indicators of impairment whenever events or changes in circumstances indicate that the carrying amount may not be recoverable. The evaluation is performed at the lowest level of identifiable cash flows. Undiscounted cash flows expected to be generated by the related assets are estimated over the asset's useful life based on updated projections. If the evaluation indicates that the carrying amount of the asset may not be recoverable, any potential impairment is measured based upon the fair value of the related asset or asset group as determined by an appropriate market appraisal or other valuation technique.

### (m) Revenue Recognition

Under the guidance of ASC 606, the Group is required to (a) identify the contract(s) with a customer, (b) identify the performance obligations in the contract, (c) determine the transaction price, (d) allocate the transaction price to the performance obligations in the contract and (e) recognize revenue when (or as) the Group satisfies its performance obligation. In determining the transaction price, the Group has included variable consideration only to the extent that it is probable that a significant reversal in the amount of cumulative revenue recognized would not occur. Revenues are recorded, net of sales related taxes and surcharges.

The following table summarizes the Group's main revenues streams from contracts with its customers:

Revenue Streams	Performance Obligation Satisfied Over Time or Point In Time	Payment Terms	Variable or Fixed Considerations
One-time commissions - Fund		Typically paid within a month after investment product	
distribution services	Point in time	established	Fixed
One-time commissions - Insurance		Typically paid within a month after insurance policy issued	Fixed and
brokerage services	Point in time	and/or renewed	Variable
Recurring service fees	Over time	Typically quarterly, semi-annually or annually	Variable
Performance-based income	Point in time	Typically paid shortly after the income has been determined	Variable
Lending services	Over time	Typically monthly in arrears	Fixed

#### **One-time commissions**

The Group earns one-time commissions from fund raising services provided to clients or investment product providers. The Group enters into one-time commission agreements with clients or investment product providers which specify the key terms and conditions of the arrangement. One-time commissions are separately negotiated for each transaction and generally do not include rights of return, credits or discounts, rebates, price protection or other similar privileges, and typically paid on or shortly after the transaction is completed. Upon establishment of an investment product, the Group earns one-time commission from clients or investment product providers, calculated as a percentage of the investment products purchased by its clients. The Group defines the "establishment of an investment product growiders, calculated as a percentage of the investment products purchased by its clients. The Group defines the "establishment of an investment product" for its revenue recognition purpose as the time when both of the following two criteria are met: (1) the investor referred by the Group has entered into a purchase or subscription contract with the relevant product provider and, if required, the investor has transferred a deposit to an escrow account designated by the product provider and (2) the product provider has issued a formal notice to confirm the establishment of an investment product. After the contract is established, there are no significant judgments made when determining the one-time commission price. Therefore, one-time commissions are recorded at point in time when the investment product is established. For certain contracts that require a portion of the payment be deferred until the end of the investment products' life or other specified contingency, the Group evaluates each variable consideration and recognizes revenue only when the Group concludes that it is probable that changes in its estimate of such consideration will not result in significant reversals of revenue in subsequent periods.

The Group earns one-time commissions from insurance companies by referring clients to purchase the insurance products from them, and recognizes revenues when the underlying insurance contracts become effective. The Group is also entitled to subsequent renewal commissions under certain contracts, and does not identify any additional performance obligation. The renewal commission is treated as variable consideration and the Group estimates the consideration incorporating a constraint applied to renewal. Revenue related to the variable consideration is recorded when it is probable that a significant reversal of revenue recognized will not occur.

### **Recurring service fees**

The Group also provides investment management services to investment funds and other vehicles in exchange for recurring service fees. Recurring service fees are determined based on the types of investment products the Group distributes and/or manages and are calculated as either (i) a percentage of the total capital commitments of investments made by the investors or (ii) as a percentage of the fair value of the total investment in the investment products, calculated daily. These customer contracts require the Group to provide investment management services, which represents a performance obligation that the Group satisfies over time. After the contract is established, there are no significant judgments made when determining the transaction price. As the Group provides these services throughout the contract term, for either method of calculating recurring service fees, revenue is calculated on a daily basis over the contract term. Recurring service agreements do not include rights of return, credits or discounts, rebates, price protection or other similar privileges. Payment of recurring service fees are normally on a regular basis (typically quarterly or annually) and are not subject to clawback once determined.

#### Performance-based income

In a typical arrangement in which the Group serves as fund manager, and in some cases in which the Group serves as distributor, the Group is entitled to a performance-based fee based on the extent by which the fund's investment performance exceeds a certain threshold based on the contract term. Such performance-based fees earned based on the performance of the underlying fund are a form of variable consideration in its contracts with customers to provide investment management services. Those performance-based income is typically calculated and distributed when the cumulative return of the fund can be determined. Performance-based income will not be recognized as revenue until (a) it is probable that a significant reversal in the amount of cumulative revenue recognized will not occur, or (b) the uncertainty associated with the variable consideration is subsequently resolved. At each reporting date, the Group updates its estimate of the transaction price and concludes that it cannot include its estimate of performance-based income in the transaction price because performance-based income has various possible consideration amounts and the experience that the Group has with similar contracts is of little predictive value in determining the future performance of the funds, thus the Group cannot conclude that it is probable that a significant reversal in the asymptotic of the funds, thus the Group cannot conclude that it is probable that a significant reversal in the cumulative amount of revenue recognized would not occur.

#### Other service fees

The Group mainly derived other service fees from lending services, investor education services and other services.

Revenue from lending services represents interest income from loan origination services, and is recognized monthly in accordance with their contractual terms and recorded as part of other service fees in the consolidated statement of operations. The Group does not charge prepayment penalties from its customers.

### **Transaction price allocation**

For certain contracts that the Group provides both fund raising and investment management services involving two separate performance obligations which belong to two major streams (i.e., one time and recurring services), the Group allocates transaction price between these two performance obligations at the relative stand-alone selling price ("SSP"). Judgment is required to determine the SSP for each distinct performance obligation. As the service fee rate for each service contained in the contract is typically negotiated separately, the Group determines that those fee rates are generally consistent with SSP, and can be deemed as the transaction price allocated to each performance obligation.

### Accounts receivable

Timing of revenue recognition may differ from the timing of invoicing to customers. Amounts due from related parties (receivables from funds that Gopher manages) and accounts receivable represent amounts invoiced or the Group has the right to invoice, and revenue recognized prior to invoicing when the Group has satisfied its performance obligations and has the unconditional right to consideration. As the Group is entitled to unconditional right to consideration in exchange for services transferred to customers, the Group therefore does not recognize any contract asset. The balances of accounts receivable as of December 31, 2021 and 2022 were substantially within one year.

## **Contract liability**

Contract liability (deferred revenue) relates to unsatisfied performance obligations at the end of each reporting period which consists of cash payment received in advance for recurring service fees and/or from customers of investment management services. The prepayment was normally paid on a quarterly basis and the majority of the performance obligations are satisfied within one year. The amount of revenue recognized in 2020, 2021 and 2022 that was included in deferred revenue balance at the beginning of the year was RMB91.7 million, RMB67.8 million and RMB54.8 million, respectively.

### **Practical expedients**

The Group has used the following practical expedients as allowed under ASC 606:

The Group expenses sales commissions as incurred when the amortization period is one year or less. Sales commission expenses are recorded within "Relationship manager compensation" in the consolidated statements of operations.

The Group assessed and concluded that there is no significant financing component given that the period between performance and payment is generally one year or less.

The Group has also applied the practical expedient for certain revenue streams to not disclose the value of remaining performance obligations for (i) contracts with an original expected term of one year or less or (ii) contracts for which the Group recognizes revenue in proportion to the amount the Group has the right to invoice for services performed.

#### (n) VAT Related Surcharges

The Group is subject to Value-added Tax ("VAT") and its related education surtax, urban maintenance and construction tax, on the services provided in the PRC. VAT and related surcharges are primarily levied based on revenues concurrent with a specific revenue-producing transaction. Starting from April 1, 2019, the applicable VAT rates include 3%, 6%, 9% and 13%. The applicable VAT rate for the Group's PRC entities is mainly 6%. The Group records such VAT related surcharges on a net basis as a reduction of revenues.

## (o) Compensation and benefits

Compensation and benefits mainly include salaries and commissions for relationship managers, share-based compensation expenses, bonus related to performance based income, salaries and bonuses for middle office and back office employees and social welfare benefits.

## (p) Income Taxes

Current income taxes are provided for in accordance with the relevant statutory tax laws and regulations.

The Group accounts for income taxes under the asset and liability method, which requires the recognition of deferred tax assets and liabilities for the expected future tax consequences of events that have been included in the financial statements. Under this method, deferred tax assets and liabilities are determined on the basis of the differences between the financial statements and tax basis of assets and liabilities using enacted tax rates in effect for the year in which the differences are expected to reverse. The effect of a change in tax rates on deferred tax assets and liabilities is recognized in income in the period that includes the enactment date.

The Group recognizes net deferred tax assets to the extent that it believes these assets are more likely than not to be realized. In making such a determination, it considers all available positive and negative evidence, including future reversals of existing taxable temporary differences, projected future taxable income, tax-planning strategies, and results of recent operations. If the Group determines that its deferred tax assets are realizable in the future in excess of their net recorded amount, the Group would make an adjustment to the deferred tax asset valuation allowance, which would reduce the provision for income taxes.

#### (q) Share-Based Compensation

The Group recognizes share-based compensation based on the fair value of equity awards on the date of the grant, with compensation expense recognized using a straight-line vesting method over the requisite service periods of the awards, which is generally the vesting period. The Group estimates the fair value of share options granted using the Black-Scholes option pricing model. The fair value of non-vested restricted shares is computed based on the fair value of the Group's ordinary shares on the grant date. The expected term represents the period that share-based awards are expected to be outstanding, giving consideration to the contractual terms of the share-based awards, vesting schedules and expectations of future employee exercise behavior. The computation of expected volatility is based on the fluctuation of the historical share price. Amortization of share-based compensation is presented in the consolidated statements of operations as compensation and benefits.

### (r) Government Subsidies

Government subsidies include cash subsidies received by the Group's entities in the PRC from local governments as incentives for investing in certain local districts, and are typically granted based on the amount of investment made by the Group in form of registered capital or taxable income generated by the Group in these local districts. Such subsidies allow the Group full discretion in utilizing the funds and are used by the Group for general corporate purposes. The local governments have final discretion as to whether the Group has met all criteria to be entitled to the subsidies. The Group does not in all instances received written confirmation from local governments indicating the approval of the cash subsidy before cash is received. Cash subsidies received were RMB113,356, RMB115,939 and RMB129,521 for the years ended December 31, 2020, 2021 and 2022, respectively. Cash subsidies are recognized when received and when all the conditions for their receipt have been satisfied.

#### (s) Net Income (Loss) per Share

Basic net income (loss) per share is computed by dividing net income (loss) attributable to ordinary shareholders by the weighted average number of common shares outstanding during the reporting period. Diluted net income per share reflects the potential dilution that could occur if securities or other contracts to issue ordinary shares were exercised or converted into ordinary shares, which consist of the ordinary shares issuable upon the conversion of the convertible notes and ordinary shares issuable upon the exercise of stock options and vest of non-vested restricted shares. Common share equivalents are excluded from the computation of the diluted net income per share in years when their effect would be anti-dilutive.

## (t) Leases

#### The Group as a lessee

The Group has operating leases primarily for office space. The determination of whether an arrangement is a lease or contains a lease is made at inception by evaluating whether the arrangement conveys the right to use an identified asset and whether the Group obtains substantially all of the economic benefits from and has the ability to direct the use of the asset. Operating leases are included in operating lease right-of-use assets and operating lease liabilities on the consolidated balance sheet and operating lease liabilities - short-term are recorded within other current liabilities. Operating lease assets represent the Group's right to use an underlying asset for the lease term and lease liabilities represent the Group's obligation to make lease payments arising from the lease. The Group uses its estimated incremental borrowing rates as of the commencement date in determining the present value of lease payments. Operating lease ROU assets and operating lease liabilities are recognized based on the present value of future lease term at the lease commencement date. To determine the incremental borrowing rate used to calculate the present value of future lease payments, the Group uses information including the Group's credit rating, interest rates of similar debt instruments of entities with comparable credit ratings, as applicable. Variable components of the lease terms include options to extend or terminate the lease when it is reasonably certain that the Group will exercise that option. The Group considers these options, which may be elected at the Group's sole discretion, in determining the lease term on a lease-by-lease basis. Lease expense is recognized on a straight-line basis over the lease term.

#### (u) Foreign Currency Translation

The Company's reporting currency is Renminbi ("RMB"). The Company's functional currency is the United States dollar ("U.S. dollar or US\$"). The Company's operations are principally conducted through the subsidiaries and VIEs located in the PRC where RMB is the functional currency. For those subsidiaries and VIEs which are not located in the PRC and have the functional currency other than RMB, the financial statements are translated from their respective functional currencies into RMB.

Assets and liabilities of the Group's overseas entities denominated in currencies other than the RMB are translated into RMB at the rates of exchange ruling at the balance sheet date. Equity accounts are translated at historical exchange rates and revenues, expenses, gains and losses are translated using the average rate for the year. Translation adjustments are reported as foreign currency translation adjustment and are shown as a separate component of other comprehensive income (loss) in the consolidated statements of comprehensive income (loss).

Translations of amounts from RMB into US\$ are included solely for the convenience of the readers and have been made at the rate of US\$1 = RMB6.8972 on December 30, 2022, representing the certificated exchange rate published by the Federal Reserve Board. No representation is intended to imply that the RMB amounts could have been, or could be, converted, realized or settled into US\$ at that rate, or at any other rate.

#### (v) Comprehensive (Loss) Income

Comprehensive (loss) income includes all changes in equity except those resulting from investments by owners and distributions to owners. For the years presented, total comprehensive (loss) income included net (loss) income, foreign currency translation adjustments and change in fair value of available-for-sale investments.

## (w) Loan receivables, net

Loan receivables represent loans offered to the clients in the lending business. Loan receivables are initially recognized at fair value which is the cash disbursed to originate loans, measured subsequently at amortized cost using the effective interest method, net of allowance that reflects the Group's best estimate of the amounts that will not be collected. The Group also transfers some of the loan receivables to unrelated third parties. The Group accounts for the transfer of loan receivables in accordance with ASC 860, Transfers and Servicing. As the loans are sold at par value, no gain or loss is recorded as a result. The Group's continuing involvement subsequent to the transfer is limited to the services performed as a collection agent to collect and disburse cash flows received from the underlying receivables to the individual investors, and does not provide guarantee on the return of the receivables. The Group has no retained interests, servicing liabilities related to the loans sold.

#### (x) Allowance for credit losses

On January 1, 2020, the Group adopted Accounting Standards Update No. 2016-13, Financial Instruments-Credit Losses (Topic 326): Measurement of Credit Losses on Financial Instruments, using the modified retrospective transition method. Upon adoption, the Group changed its impairment model to utilize a current expected credit losses model in place of the incurred loss methodology for financial instruments measured at amortized cost, including loans receivables, amount due from related parties, accounts receivable and other receivable, and held-to-maturities debt investments (see Note 2(i)). CECL estimates on those financial instruments are recorded as allowance for credit losses on the Group's consolidated statements of operations. The cumulative effect adjustment from adoption was immaterial to the Group's consolidated financial statements. The Group continues to monitor the financial implications of the COVID-19 pandemic and regulatory change of certain industries on expected credit losses.

<u>Allowance for loan losses.</u> The expected losses of loans are estimated using a probability of default and loss given default assumption. For loans secured by investment products issued by the Group, the assumption is derived from a statistical model which incorporates the estimated value of collaterals, term of the loan and historical loss information. For past due loans secured by real estate properties, the loss given default is derived using discounted cash flow methodology. The projection of cash flows is determined by a combination of factors including the value of collaterals, historical collection experience, industry recovery rates of loans with similar risk characteristics and other available relevant information about the collectability of cash flows.

The Group estimates the allowance for loan losses on a quarterly basis and qualitatively adjusts model results, if needed, for risk factors that are not considered within the models, which are relevant in assessing the expected credit losses within the loan balances. Charge-offs of principal amounts, net of recoveries are deducted from the allowance. The changes of allowances for loan losses are detailed in Note 11.

<u>Allowance for accounts receivable and other financial assets.</u> The Group has identified the relevant risk characteristics of accounts receivable and amounts due from related parties which include size, type of the services or the products the Group provides, or a combination of these characteristics. Receivables with similar risk characteristics have been grouped into pools. For each pool, the Group considers the historical credit loss experience, current economic conditions, supportable forecasts of future economic conditions, and any recoveries in assessing the lifetime expected credit losses. Other key factors that influence the expected credit loss analysis include types of investment products that the Group distributes, the NAV of underlying funds and payment terms offered in the normal course of business to customers, and industry-specific factors that could impact the Group's receivables. Additionally, external data and macroeconomic factors are also considered. When specific customers are identified as no longer sharing the same risk profile as their current pool, they are removed from the pool and evaluated separately. This is assessed at each quarter based on the Group's specific facts and circumstances. Accounts are written off against the allowance when it becomes evident that collection will not occur.

The Group evaluates CECL on other forms of financial assets, including other current assets and other non-current assets with the similar approach of accounts receivable.

The following table summarizes the changes of allowances for each category of affected assets:

Amounts due from related parties RMB	Accounts receivable RMB	Other financial receivables RMB
4,006	29	
_	(29)	
4,006		_
26,122	458	4,000
30,128	458	4,000
544	3,905	495
(5,471)	(578)	
(544)	(138)	(4,495)
1,009	—	
25,666	3,647	_
	from related parties RMB              4,006              4,006           26,122           30,128           544           (5,471)           (544)           1,009	from related parties RMB         receivable RMB           -         -           4,006         29           -         (29)           4,006         -           26,122         458           30,128         458           544         3,905           (5,471)         (578)           (544)         (138)           1,009         -

During the year ended December 31, 2021, accounts receivable of RMB10.8 million written off previously were recovered and recorded as credits to (provision for) reversal of credit losses.

#### (y) Financial Instruments Indexed to and Potentially Settled in the Company's Stock

The Group evaluates all financial instruments issued in connection with its equity offerings when determining the proper accounting treatment for such instruments. The Group considers a number of generally accepted accounting principles under U.S. GAAP to determine such treatment and evaluates the features of the instrument to determine the appropriate accounting treatment. For equity-linked financial instruments indexed to and potentially settled in the Company's common stock that are determined to be classified as equity on the consolidated balance sheets, they are initially measured at their fair value and recognized as part of equity. The Group issued such financial instruments for settlement (see Note 15).

#### (z) Treasury Stock

The Group records common shares repurchased as treasury stock, at cost, resulting in a reduction of shareholder's equity. At the date of subsequent retirement or reissuance, the treasury stock account is reduced by the cost of such stock on a weighted average cost basis.

## (aa) Contingencies

On an ongoing basis, the Group assesses the potential liabilities related to any lawsuits or claims brought against it. While it is typically very difficult to determine the timing and ultimate outcome of these actions, the Group uses best estimate to determine if it is probable that the Group will incur an expense related to the settlement or final adjudication of these matters and whether a reasonable estimation of the probable loss, if any, can be made. The Group accrue a liability when a loss is probable and the amount of loss can be reasonably estimated. Due to the inherent uncertainties related to the eventual outcome of litigation and potential recovery, it is possible that disputed matters may be resolved for amounts materially different from any provisions or disclosures that the Group has previously made. See Note 20, "Contingencies," for further information.

## 3. Net Income (Loss) per Share

The following table sets forth the computation of basic and diluted net (loss) income per share attributable to ordinary shareholders:

	Year Ended December 31, (Amount in Thousands, Except Share and Per Share Data)			
	2020	2021	2022	
	Class A and Class B	Class A and Class B	Class A and Class B	
Net (loss) income attributable to Class A and Class B ordinary shareholders	(745,225)	1,314,131	976,571	
Weighted average number of Class A and Class B ordinary shares outstanding				
—basic	31,020,439	33,585,818	34,166,016	
Plus: effect of dilutive stock options	—	171,355	25,354	
Plus: effect of dilutive non-vested restricted shares	—	24,600	6,701	
Weighted average number of Class A and Class B ordinary shares outstanding				
—diluted	31,020,439	33,781,773	34,198,071	
Basic net (loss) income per share	(24.02)	39.12	28.58	
Diluted net (loss) income per share	(24.02)	38.90	28.56	

In January 2016, the Company's shareholders voted in favor of a proposal to adopt a dual-class share structure, pursuant to which authorized share capital was reclassified and re-designated into Class A ordinary shares and Class B ordinary shares, with each Class A ordinary share being entitled to one vote and each Class B ordinary share being entitled to four votes on all matters that are subject to shareholder vote. As economic rights and obligations are applied equally to both Class A and Class B ordinary shares, earnings are allocated between the two classes of ordinary shares evenly with the same allocation on a per share basis.

On July 13, 2022, the Company completed its secondary listing on the Main Board of The Stock Exchange of Hong Kong Limited (the "Hong Kong Stock Exchange") and all Class B ordinary shares were converted into Class A ordinary shares on a one-for-one basis. Subsequently, no Class B ordinary shares will be issued or outstanding and the Company will cease to have a dual-class voting structure. On December 23, 2022, the Company adopted the sixth amended and restated memorandum and articles of association to reflect the removal of the dual-class voting structure, among other things.

Shares issuable to the investors of Camsing Incident (as defined in Note 15) are included in the computation of basic earnings per share as the shares will be issued for no cash consideration and all necessary conditions have been satisfied upon the settlement.

Diluted net (loss) income per share does not include the following instruments as their inclusion would be antidilutive:

	Ye	Years Ended December 31,			
	2020	2021	2022		
Share options	224,528	281,566	934,088		
Non-vested restricted shares under share incentive plan	103,373	41,255	114,307		
Total	327,901	322,821	1,048,395		

## 4. Investments

The following table summarizes the Group's investment balances:

		As of December 31, mount in Thousands)	
	2021 RMB	2022 RMB	2022 US\$
Short-term investments			
Held-to-maturity investments	29,288	20,660	2,995
Available-for-sale investments	13,805	14,941	2,166
Trading debt securities	14,804	207,670	30,109
Equity securities measured at fair value	7,925	5,265	763
Investments held by consolidated investment funds measured at fair value	26,981	67,443	9,780
Total short-term investments	92,803	315,979	45,813
Long-term investments			
Other long-term investments			
- Investments measured at fair value	376,957	631,662	91,582
- Investments measured at cost less impairment			
- Private equity funds products	96,302	27,207	3,944
- Other investments measured at cost less impairment	114,986	40,475	5,868
Total other long-term investments	588,245	699,344	101,394
Investments held by consolidated investment funds measured at fair value	80,327	74,751	10,838
Total long-term investments	668,572	774,095	112,232
Total investments	761,375	1,090,074	158,045

Held-to-maturity investments consist of investments managed by the Group that have stated maturity and normally pay a prospective fixed or floating rate of return, carried at amortized cost. The Group recorded investment income on these products of RMB10,331, RMB1,568 and RMB383 for the years ended December 31, 2020, 2021 and 2022, respectively. The gross unrecognized holding gain was RMB5,087, RMB612 and RMB582 as of December 31, 2020, 2021 and 2022, respectively. No credit loss related to held-to-maturity investments was recognized for the years ended December 31, 2020, 2021 and 2022.

Available-for-sale investments consist of investments managed by the Group that have stated maturity and normally pay a prospective fixed rate of return, carried at fair value. All of available for sale investments as of December 31, 2022 of RMB14,941 will mature in 2023. Changes in fair value of the available-for-sale investments, net of tax, for the years ended December 31, 2020, 2021 and 2022 was RMB(4), RMB243 and nil respectively, recorded in the other comprehensive (loss) income, of which RMB(775), RMB243 and nil was realized and reclassified from other comprehensive (loss) income to investment (loss) income in the consolidated statements of operations for the years ended December 31, 2020, 2021 and 2022. The amortized cost of the available-for-sale investment with realized or unrealized losses during the years ended December 31, 2020, 2021 and 2022. No credit loss was recognized for the years ended December 31, 2020, 2021 and 2022. No credit loss was recognized for the years ended December 31, 2020, 2021 and 2022.

The consolidated investment funds are, for GAAP purposes, investment companies and reflect their investments at fair value. The Group has retained this specialized accounting for the consolidated funds in consolidation. Accordingly, the unrealized gains and losses resulting from changes in fair value of the investments held by the consolidated investment funds are recorded in the consolidated statements of operations as investment income.

Other long-term investments consist of investments in several private equity funds as a limited partner with insignificant equity interest and equity investments of common shares of several companies with less than 20% interest. The Group elects to measure these investments at fair value or at cost, less impairment. The Group recognized impairment loss related to investments measured at cost, less impairment, of RMB115,100, RMB10,000 and nil in investment income (loss) for the years ended December 31, 2020, 2021 and 2022, respectively. The impairment in 2020 was due to the deteriorating operation of a single investment and measured as the difference between the investment's carrying amount and the fair value estimated based on a quotation offered from an unrelated third party accepted by the Group. In 2021, the negotiation was suspended due to the continued deterioration of underlying investment, and the Group impaired the investment to nil with an impairment loss of RMB10,000 for the year ended December 31, 2021.

### 5. Fair Value Measurement

As of December 31, 2021 and 2022, information about (i) inputs into the fair value measurements of the Group's assets that are measured at fair value on a recurring basis in periods subsequent to their initial recognition and (ii) investments measured at NAV or its equivalent as a practical expedient is as follows:

		Fair Value Measurements at Reporting Date Using (Amount in Thousands)				
Description	As of December 31, 2021 (Amounts in thousands) RMB	Quoted Prices in Active Markets for Identical Assets (Level 1) RMB	Significant Other Observable Inputs (Level 2) RMB	Significant Unobservable Inputs (Level 3) RMB	NAV RMB	
Short-term investments						
Available-for-sale investments	13,805	_	13,805	_		
Trading debt securities	14,804	14,804	—	—		
Equity securities measured at fair value	7,925	7,925			_	
Investments held by consolidated investment fund	26,981	_	26,981			
Long-term investments						
Investments held by consolidated investment fund	80,327		80,327			
Other long-term investments measured at fair value	376,957	3,766	127,678	217,269	28,244	

		(Amount in Thousands)			
Description	As of December 31, 2022 (Amounts in thousands) RMB	Quoted Prices in Active Markets for Identical Assets (Level 1) RMB	Significant Other Observable Inputs (Level 2) RMB	Significant Unobservable Inputs (Level 3) RMB	NAV RMB
Short-term investments					
Available-for-sale investments	14,941	—	14,941		
Trading debt securities	207,670	207,670			
Equity securities measured at fair value	5,265	1,304	3,961		_
Investments held by consolidated investment fund	67,443	26,637	40,806		
Long-term investments					
Investments held by consolidated investment fund	74,751	—	74,751	—	
Other long-term investments measured at fair value	631,662	_	242,753	358,351	30,558

Fair Value Measurements at Reporting Date Using

Short-term trading debt securities investments are classified as Level 1 because they are valued using quoted prices of the same securities as they consist of bonds issued by public companies and publicly traded. Short-term equity securities measured at fair value are valued based on the quoted stock price of its investees in the active market and are classified within Level 1.



The fair value of available-for-sale investments is measured using discounted cash flow model based on contractual cash flow and a discount rate of prevailing market yield for products with similar terms as of the measurement date, as such, it is classified within Level 2 measurement.

As of December 31, 2022, the Group had several consolidated investment funds whose underlying investments are mainly equity shares of listed companies, bonds or asset management plans. The equity shares of listed companies, whose fair value are determined by their quoted price in active markets, are classified within Level 1 measurement. The bonds have stated maturity and normally pay a prospective fixed rate of return and using discounted cash flow model based on contractual cash flow and a discount rate of prevailing market yield for products with similar terms as of the measurement date, as such, it is classified within Level 2 measurement. The asset management plans measured at recent observable transaction prices are classified within Level 2 as well.

Other long-term investments measured at fair value are (i) equity investments in listed companies whose fair value can be obtained through active markets which is classified within Level 1 measurement, (ii) private equity funds categorized within Level 2 or Level 3 of the fair value hierarchy, and (iii) private equity funds measured at NAV.

With respect to the private equity funds within Level 3 measurement, the Group generally uses a market comparable analysis. The valuation methodology requires a subjective process in determining significant inputs and making assumptions and judgments, for which the Group considers and evaluates including, but not limited to, (1) comparable data wherever possible to quantify or adjust the fair value, (2) quantitative information about significant unobservable inputs used by the third party and (3) prevailing market conditions. The uncertainty of the fair value measurement due to the use of these unobservable inputs and assumptions could have resulted in higher or lower determination of fair value. There is inherent uncertainty involved in the valuation of level 3 investments and therefore there is no assurance that, upon liquidation or sale, the Group could realize the values reflected in the valuations.

A reconciliation of the beginning and ending balances of the investments measured at fair value using significant unobservable inputs (Level 3) for the year ended December 31, 2022, presented as follows:

	RMB
	(Amount in Thousands)
Level 3 investments as of January 1, 2022	217,269
Changes in fair value included in investment income	69,291
Measurement approach change from measurement alternative to fair value measurement	76,280
Settlements	(6,842)
Foreign currency translation adjustments	2,353
Level 3 investments as of December 31, 2022	358,351
Changes in net unrealized gains included in investment income related to Level 3 investments still held as of	
December 31, 2022	62,449

Total realized and unrealized gains and losses recorded for Level 3 investments are reported in investment income in the consolidated statements of operations.

Fair value measurement on a non-recurring basis for the year ended December 31, 2021 included that used in impairment of investments measured at cost less impairment (see Note 4) which was classified as a Level 3 fair value measurement.

The Group also has financial instruments that are not reported at fair value on the consolidated balance sheets but whose fair value is practicable to estimate, which include cash and cash equivalents, restricted cash, accounts receivable, amounts due from related parties, short-term held-to-maturity investments, loan receivables, other receivables and payables. The carrying amount of these short-term financial instruments approximates their fair value due to the short-term nature.

## 6. Investments in Affiliates

The following table summarizes the Group's balances of investments in affiliates:

	As of December 31, (Amount in Thousands)		
	2021	2022	2022
	RMB	RMB	US\$
Kunshan Jingzhao	8,480	8,520	1,235
Wanjia Win-Win	93,223	91,588	13,279
Others	10,780	15,609	2,263
Funds that the Group serves as general partner	1,289,600	1,376,103	199,516
-Gopher Transform Private Fund	108,385	104,429	15,141
-Real estate funds and real estate funds of funds	36,033	84,719	12,283
-Private equity funds of funds	1,133,336	1,175,904	170,490
-Others	11,846	11,051	1,602
Total investments in affiliates	1,402,083	1,491,820	216,293

In May 2011, the Group injected RMB4.0 million into Kunshan Jingzhao Equity Investment Management Co., Ltd ("Kunshan Jingzhao"), a newly setup joint venture, for 40% of the equity interest. Kunshan Jingzhao principally engages in real estate fund management business.

In February 2013, the Group injected RMB21.0 million into Wanjia Win-Win Assets Management Co., Ltd ("Wanjia Win-Win"), a newly setup joint venture, for 35% of the equity interest. Wanjia Win-Win principally engages in wealth management plan management business. In December 2017, the share owned by the Group had been diluted to 28%.

In the fourth quarter of 2016, the Group injected RMB150 million into Gopher Transformation Private Fund, which accounted for 48% of total actual distribution volume. The fund principally invested in a limited partnership to invest a real-estate company. Although managed by Gopher, the fund is not consolidated by the Group based on the fact that substantive kick-out rights exist which are exercisable by a simple-majority of non-related limited partners of the fund to dissolve (liquidate) the fund or remove the Group as the general partner of the fund without cause. In the year 2017, due to capital subscription by limited partners, the equity interest owned by the Group had been diluted to 35%. For the year ended December 31, 2020, the Group accepted quotation of Gopher Transformation Private Fund from an independent third party and recognized an impairment loss of RMB28,156 based on the difference between the carrying amount and the quotation. In 2021 and 2022, based on the current business plan, the Group did not recognize any further impairment loss for this fund in 2021 and 2022.

The Group invested in private equity funds of funds, real estate funds and real estate funds of funds, and other public securities funds of funds that Gopher serves as general partner or fund manager. The Group held less than 10% equity interests in these funds as a general partner. The Group accounts for these investments using the equity method of accounting due to the fact that the Group can exercise significant influence on these investees in the capacity of general partner or fund manager.

The Group recognized impairment losses totaling RMB38,214, nil and RMB476 related to investments in affiliates for the years ended December 31, 2020, 2021 and 2022, respectively, which are recorded in income from equity in affiliates in the consolidated statements of operations.

# Summarized financial information

The following table shows summarized financial information relating to the balance sheets for the Group's equity method investments assuming 100% ownership as of December 31, 2021 and 2022:

	(4	As of December 31, Amount in Thousands)	
	2021 RMB	2022	2022
Balance sheet data:	KIVID	RMB	US\$
Current assets	5,356,698	3,854,948	558,915
Non-current assets	32,633,598	33,600,840	4,871,664
Current liabilities	1,788,077	1,778,558	257,867
Non-current liabilities	376,544	415,555	60,250

The following table shows summarized financial information relating to the statements of operations for the Group's equity method investments assuming 100% ownership for the years ended December 31, 2020, 2021 and 2022:

		Year Ended December 31, (Amount in Thousands)			
	2020 RMB	2021 RMB	2022 RMB	2022 US\$	
Operating data:	RIVID	KND	RMD	035	
Revenue	670,878	225,559	268,654	38,951	
Income (loss) from operations	72,683	(554,579)	(207,143)	(30,033)	
Net realized and unrealized gains from investments	3,582,239	5,107,283	1,962,039	284,469	
Net income	3,654,922	4,505,646	1,772,444	256,980	

# 7. Property and Equipment, Net

Property and equipment, net consists of the following:

		As of December 31, (Amount in Thousands)	
	2021 RMB	2022 RMB	2022 US\$
Buildings	2,478,741	2,478,634	359,368
Leasehold improvements	176,442	154,900	22,458
Furniture, fixtures and equipment	136,624	135,337	19,622
Motor vehicles	46,326	33,148	4,806
Software	171,079	190,227	27,581
	3,009,212	2,992,246	433,835
Accumulated depreciation	(444,876)	(546,988)	(79,306)
	2,564,336	2,445,258	354,529
Construction in progress	16,599	41,059	5,953
Property and equipment, net	2,580,935	2,486,317	360,482

Depreciation expense was RMB98,452, RMB146,567 and RMB155,968 for the years ended December 31, 2020, 2021 and 2022, respectively.

On May 9, 2021, the Group purchased new office premises by acquiring 100% of equity interests of an unrelated third party (renamed as Shanghai Nuohong Real Estate Co., Ltd. ("Nuohong") after the acquisition), with a gross floor area of approximately 72,000 square meters in Shanghai Hongqiao Central Business District for a total cash consideration of approximately RMB2.2 billion, which is accounted for as asset acquisition, and recorded as part of property and equipment, net in the Group's consolidated balance sheet. Due to the difference between tax bases and cost bases of buildings acquired, a deferred tax liability of RMB196.2 million was recorded at acquisition date and amortized through the remaining useful live of the buildings.

# 8. Other Current Liabilities

Components of other current liabilities are as follows:

		As of December 31, (Amount in Thousands)		
	2021	2022	2022	
Accrued expenses	RMB 265,212	<b>RMB</b> 144,574	US\$ 20,961	
Advance from customers	26,435	27,064	3,924	
Deposits from other business	6,634	13,623	1,975	
Payable to individual investors of other business	10,831	10,461	1,517	
Payable for purchases of property and equipment	44,875	36,763	5,330	
Other tax payable	71,939	37,204	5,394	
Operating lease liability - current	91,288	84,358	12,231	
Payables to suppliers	71,590	117,146	16,985	
Other payables	60,451	1,982	287	
Total	649,255	473,175	68,604	

Accrued expenses mainly consist of payables for marketing expenses and professional service fees.

# 9. Revenues

The Group derives revenue primarily from one-time commissions, recurring service fees and performance-based income paid by clients or investment product providers.

The following tables show, by segment, revenue from contracts with customers disaggregated by service lines for the years ended December 31, 2020, 2021 and 2022:

	Year Ended December 31, 2020 (Amount in Thousands)			
	Wealth Management Business RMB	Assets Management Business RMB	Other Business RMB	Total RMB
One-time commissions	766,246	42,591	_	808,837
Recurring service fees	1,284,447	645,752	_	1,930,199
Performance-based income	205,305	184,220	—	389,525
Other service fees	123,458	7,451	65,242	196,151
Lending services	13,530		65,242	78,772
Other services	109,928	7,451	_	117,379
Total revenues	2,379,456	880,014	65,242	3,324,712

	Year Ended December 31, 2021 (Amount in Thousands)			
	Wealth Management Business RMB	Assets Management Business RMB	Other Business RMB	Total RMB
One-time commissions	1,180,900	90,516	_	1,271,416
Recurring service fees	1,469,600	639,409	_	2,109,009
Performance-based income	469,121	315,072	_	784,193
Other service fees	92,352	1,390	68,240	161,982
Lending services	4,471	_	35,755	40,226
Other services	87,881	1,390	32,485	121,756
Total revenues	3,211,973	1,046,387	68,240	4,326,600

	Year Ended December 31, 2022 (Amount in Thousands)			
	Wealth Management	Assets Management	Other	
	Business	Business	Businesses	Total
	RMB	RMB	RMB	RMB
One-time commissions	631,589	49,856	—	681,445
Recurring service fees	1,232,294	682,121	_	1,914,415
Performance-based income	202,455	107,121	_	309,576
Other service fees	144,101		79,340	223,441
Lending services	8,881	_	27,017	35,898
Other services	135,220	_	52,323	187,543
Total revenues	2,210,439	839,098	79,340	3,128,877

Revenues by timing of recognition is analyzed as follows:

	Year Ended December 31 (Amount in Thousands)			
	2020 RMB	2021 RMB	2022 RMB	Total US\$
Revenue recognized at a point in time	1,315,741	2,144,912	1,130,364	163,887
Revenue recognized over time	2,008,971	2,181,688	1,998,513	289,757
Total revenues	3,324,712	4,326,600	3,128,877	453,644

For the Group's revenues generated from different geographic locations, please see Note 18 segment information.

### 10. Income Taxes

#### **Cayman Islands**

Under the current laws of the Cayman Islands, the Company is not subject to tax on its income or capital gains. In addition, the Cayman Islands do not impose withholding tax on dividend payments.

## Hong Kong

Under the current Hong Kong Inland Revenue Ordinance, the first HK\$2 million of profits earned by the qualifying group entities incorporated in Hong Kong will be taxed at half the current tax rate (i.e. 8.25%) while the remaining profits will continue to be taxed at the existing 16.5% tax rate. The profits of group entities incorporated in Hong Kong not qualifying for the two-tiered profits tax rates regime will continue to be taxed at a flat rate of 16.5%. In addition, payments of dividends from Hong Kong subsidiaries to their shareholders are not subject to any Hong Kong withholding tax.

# PRC

Under the Law of the People's Republic of China on Enterprise Income Tax ("EIT Law"), domestically-owned enterprises and foreign-invested enterprises ("FIE") are subject to a uniform tax rate of 25%. Zigong Noah Financial Service Co., Ltd. falls within the encouraged industries catalogue in Western China, which is eligible for preferential income tax rate of 15%. Ark (Shanghai) Network Technology Co., Ltd. obtained the approval for preferential income tax rate of 15% due to High and New Technology Enterprise in November 2020 and such preferential income tax rate will expire in November 2023. Shanghai Nuorong Information Technology Co., Ltd. obtained the approval for preferential income tax rate of 15% due to High and New Technology Co., Ltd. obtained the approval for preferential income tax rate of 15% due to High and New Technology Co., Ltd. obtained the approval for preferential income tax rate of 15% due to High and New Technology Co., Ltd. obtained the approval for preferential income tax rate of 15% due to High and New Technology Co., Ltd. obtained the approval for preferential income tax rate of 15% due to High and New Technology Enterprise in November 2022 and such preferential income tax rate of 15% due to High and New Technology Enterprise in November 2022 and such preferential income tax rate will expire in November 2025.

(Loss) income before income taxes consists of:

	Year Ended December 31, (Amount in Thousands)			
	2020	2021	2022	2022
	RMB	RMB	RMB	US\$
Mainland China	846,584	686,188	588,048	85,259
Hong Kong	345,758	584,236	389,517	56,475
Cayman Islands	(1,811,849)	(66,140)	39,463	5,721
Others	34,188	93,758	132,521	19,212
Total	(585,319)	1,298,042	1,149,549	166,667

The tax expense comprises:

		Year Ended December 31, (Amount in Thousands)			
	2020	2021	2022	2022	
	RMB	RMB	RMB	US\$	
Current Tax	324,620	413,603	354,108	51,341	
Deferred Tax	(66,160)	(119,663)	(87,000)	(12,614)	
Total	258,460	293,940	267,108	38,727	

Reconciliation between the statutory tax rate to (loss) income before income taxes and the actual provision for income taxes is as follows:

	Years	Years Ended December 31,		
	2020	2021	2022	
PRC income tax rate	25.00 %	25.00 %	25.00 %	
Expenses not deductible for tax purposes	(0.33)%	0.18 %	(0.07)%	
Effect of non-deductible settlement expenses	(78.12)%	0.40 %	—	
Effect of tax-free investment income	1.47 %	(0.57)%	(0.72)%	
Effect of different tax rate of subsidiary in other jurisdiction	6.44 %	(4.85)%	(6.61)%	
Effect of deferred tax asset allowance	(4.13)%	1.56 %	7.22 %	
Effect of tax holidays	2.01 %	(1.27)%	(0.92)%	
Effect of income from equity in fund of fund	0.16 %	2.91 %	1.21 %	
Effect of dividend withholding tax		—	1.74 %	
Effect of true-ups	3.28 %	(0.82)%	(3.36)%	
Effect of others	0.06 %	0.10 %	(0.25)%	
	(44.16)%	22.64 %	23.24 %	

The aggregate amount and per share effect of the tax holidays (including effect of timing difference reversed in the year with different rate) are as follows:

	Year Ended December 31,				
		(Amount in Thousands	Except Shares Data)		
	2020	2021	2022	2022	
	RMB	RMB	RMB	US\$	
Aggregate	11,753	16,422	10,594	1,536	
Per share effect-basic	0.38	0.49	0.31	0.04	
Per share effect-diluted	0.38	0.49	0.31	0.04	

The principal components of the deferred income tax asset and liabilities are as follows:

	As of December 31, (Amount in Thousands)		
	2021 RMB	2022 RMB	2022 US\$
Deferred tax assets:			
Accrued expenses and payroll	26,271	159,817	23,171
Tax loss carry forward	489,179	491,311	71,233
Unrealized other loss	4,895	5,876	852
Provision for impairment of investments	39,300	39,300	5,698
Provision for allowance of credit losses	45,750	42,050	6,097
Provision for contingent liability	—	24,750	3,588
Others	2,323	6,804	986
Gross deferred tax assets	607,718	769,908	111,625
Valuation allowance	(271,813)	(333,467)	(48,347)
Net deferred tax assets	335,905	436,441	63,278
Deferred tax liabilities:			
Unrealized investment income	42,276	44,414	6,439
Dividend withholding tax		20,000	2,900
Acquired deferred tax liabilities (Note 7)	191,858	185,354	26,874
Net deferred tax liabilities (after offsetting)	234,134	249,768	36,213

Deferred tax assets and liabilities have been offset where the Group has a legally enforceable right to do so, and intends to settle on a net basis.

The Group considers positive and negative evidence to determine whether some portion or all of the deferred tax assets will be more likely than not realized. This assessment considers, among other matters, the nature, frequency and severity of recent losses, forecasts of future profitability, the duration of statutory carry forward periods, the Group's experience with tax attributes expiring unused and tax planning alternatives. These assumptions require significant judgment and the forecasts of future taxable income are consistent with the plans and estimates the Group is using to manage the underlying businesses. Valuation allowances are established for deferred tax assets based on a more likely than not threshold. The Group's ability to realize deferred tax assets depends on its ability to generate sufficient taxable income within the carry forward periods provided for in the tax law. The amount of the deferred tax asset considered realizable, however, could be reduced in the near term if estimates of future taxable income during the carry-forward period are reduced. As of December 31, 2022, operating loss carry forward amounted to RMB2,065,137 for the PRC and Hong Kong income tax purpose. According to the Article 18 of PRC Tax Law, the enterprise can carry over the losses to the succeeding five tax years, tax loss carried forward that the Group recognized for PRC subsidiaries and VIEs will begin to expire from 2023 to 2028.

A valuation allowance is provided against deferred tax assets when the Group determines that it is more likely than not that the deferred tax assets will not be utilized in the future. The movements of valuation allowance of deferred tax assets are as follows:

	For the year ended December 31,		
	2020	2021	2022
	RMB	RMB	RMB
	(Am	ount in Thousands)	
Balance at beginning of the year	56,653	60,628	271,813
Provided	24,196	20,275	94,856
Addition due to acquisition	—	193,826	
Write off	(20,221)	(2,916)	(9,472)
Reverse	—	—	(23,730)
Balance at ending of the year	60,628	271,813	333,467

Refer to Note 7, the acquisition of Nuohong resulted in an increase of RMB193,826 in both deferred tax assets of tax loss carried forward and related valuation allowance as the Group estimated that accumulated loss of Nuohong can't be realized in the future based on its intent to use.

In accordance with the EIT Law, dividends, which arise from profits of FIEs earned after January 1, 2008, are subject to a 10% withholding income tax. In addition, under tax treaty between the PRC and Hong Kong, if the foreign investor is incorporated in Hong Kong and qualifies as the beneficial owner, the applicable withholding tax rate is reduced to 5%, if the investor holds at least 25% in the FIE, or 10%, if the investor holds less than 25% in the FIE. A deferred tax liability should be recognized for the undistributed profits of PRC companies unless the Group has sufficient evidence to demonstrate that the undistributed dividends will be reinvested and the remittance of the dividends will be postponed indefinitely. The accumulated undistributed earnings of the Group's PRC subsidiaries were RMB4.6 billion and RMB5.1 billion as of December 31, 2021 and 2022, respectively.

Prior to 2022, the Group intended to indefinitely reinvest the undistributed earnings of the Group's PRC subsidiaries. Referring to Note 21, a final dividend of approximately RMB176.5 million in respect of the year ended December 31, 2022 has been recommended by the board of directors of the Company. To execute the dividend plan, the board of Noah Group has approved to distribute cash dividends of RMB200.0 million to the Company, and the Group recorded a deferred tax liability of RMB20.0 million as of December 31, 2022 accordingly. The remaining undistributed earnings of the Group's PRC subsidiaries would be indefinitely reinvested.

Aggregate undistributed earnings of the Group's VIE companies located in the PRC that are available for distribution to the Group were approximately RMB2.4 billion and RMB3.1 billion as of December 31, 2021 and 2022, respectively. A deferred tax liability should be recorded for taxable temporary differences attributable to the excess of financial reporting amounts over tax basis amount in domestic subsidiaries. However, recognition is not required in situations where the tax law provides a means by which the reported amount of that investment can be recovered tax-free and the enterprise expects that it will ultimately use that means. The Group has not recorded any such deferred tax liability attributable to the undistributed earnings of its financial interest in VIEs because it believes such excess earnings can be distributed in a manner that would not be subject to income tax.

The Group did not record any uncertain tax positions during the years ended December 31, 2020, 2021 and 2022. The Group does not anticipate any significant increases or decreases to its liability for unrecognized tax benefits within the next 12 months.

# 11. Loans Receivable, Net

Loans receivable as of December 31, 2021 and 2022 consist of the following:

		As of December 31, (Amount in Thousands)		
	2021 RMB			
Loans receivable:				
-Within credit term	536,758	289,981	42,043	
-Past due	152,934	269,658	39,097	
Total loans receivable	689,692	559,639	81,140	
Allowance for credit losses	(93,926)	(93,859)	(13,608)	
Loans receivable, net	595,766	465,780	67,532	

The loan interest rates range between 3% and 18% for the years ended December 31, 2022. Majority of loans were short-term loans and recorded within loans receivables, net, and long-term loans of RMB66.0 million and RMB62.0 million were recorded in other non-current assets as of December 31, 2021 and 2022, respectively. RMB620.8 million and RMB580.3 million of the loans is secured by collateral as of December 31, 2021 and 2022 respectively. The Group also purchased past due loans from third parties with the amount of RMB77.5 million and RMB64.8 million for the years ended December 31, 2021 and 2022, respectively. The Group also purchased past due loans from third parties with the amount of RMB77.5 million and RMB64.8 million for the years ended December 31, 2021 and 2022, respectively. The group also purchased past due loans form third parties due loans of RMB58.5 million and RMB13.0 million were collected or transferred to other investors, for the years ended December 31, 2021 and 2022, respectively.

The following table presents the activity in the allowance for loan losses as of and for the years ended December 31, 2021 and 2022.

	RMB (Amount in Thousands)
Loans receivable—January 1 2021	5,863
Provisions	99,057
Reversal of allowance provided	(5,863)
Write off	(5,131)
Loans receivable—December 31, 2021	93,926
Provisions	681
Write off	(748)
Loans receivable—December 31, 2022	93,859

# 12. Lease

# As a lessee:

Operating lease assets primarily represents various facilities under non-cancelable operating leases expiring within one to ten years. Lease costs are included in either selling or general and administrative expenses depending on the use of the underlying asset. Operating lease expenses, including the short-term lease cost which was immaterial, were RMB102,321 and RMB98,943 for the years ended December 31, 2021 and 2022, respectively. Cash payments against operating lease liabilities were RMB99,064 and RMB93,610 for the years ended December 31, 2021 and 2022, respectively.

Supplemental consolidated balance sheet information related to leases was as follows:

		As of December 31, (Amount in Thousands)		
	2021	2022	2022	
	RMB	RMB	US\$	
Operating leases:				
Operating lease right-of-use assets	223,652	168,192	24,386	
Current portion of lease liabilities	91,288	84,358	12,231	
Non-current portion of lease liabilities	130,956	83,171	12,059	
Total operating lease liabilities	222,244	167,529	24,290	
Weighted average remaining lease term (years)	2.85	2.32		
Weighted average discount rate	4.38 %	4.55 %		

The maturities of operating lease liabilities for the next five years and thereafter as of December 31, 2021 and 2022, are as follows:

		As of December 31, (Amount in Thousands)		
	2021	2022	2022	
	RMB	RMB	US\$	
Within 1 year	95,288	88,780	12,872	
Between 1 and 2 years	75,197	65,378	9,479	
Between 2 and 3 years	48,288	18,153	2,632	
Between 3 and 4 years	14,459	3,845	557	
Between 4 and 5 years	324	817	118	
Total lease payment	233,556	176,973	25,658	
Less imputed interest	(11,312)	(9,444)	(1,368)	
Total	222,244	167,529	24,290	

# 13. Ordinary Shares

Upon the secondary listing, 1,152,160 ordinary shares (including the partial exercise of the over-allotment option on August 5, 2022) were issued at a public offering price of HK\$292.00. The Company received net proceeds of HK\$315.6 million (RMB277.0 million) from this offering after deducting underwriters' commissions and offering expenses. RMB30.0 million of the non-underwriting-related listing expenses was recorded as a deduction in additional paid-in-capital.

On December 1, 2020, the Company announced that its board of directors authorized a share repurchase program (the "Share Repurchase Program") under which the Company may repurchase up to US\$100 million worth of its ADSs over the following two years. As of December 31, 2020, the Company has purchased an aggregate of 1,088,404 ADSs (represents 544,202 ordinary shares) for a total cash consideration of US\$44,584 (RMB290,913), including repurchase commissions.

On February 25, 2021, the Company completed the Share Repurchase Program, with approximately 2,233,770 ADSs representing 1,116,885 ordinary shares having been repurchased at an average price of US\$44.77 per ADS.

### 14. Share-Based Compensation

The following table presents the Group's share-based compensation expense by type of award:

		Year Ended December 31, (Amounts in Thousands)		
	2020	2021	2022	2022
	RMB	RMB	RMB	US\$
Share options	21,837	18,081	24,195	3,508
Non-vested restricted shares	37,952	32,956	18,105	2,625
Total share-based compensation	59,789	51,037	42,300	6,133

During the year ended December 31, 2017, the Group adopted its 2017 share incentive plan (the "2017 Plan"). Under the 2017 Plan, the maximum aggregate number of shares in respect of which options, restricted shares, or restricted share units may be issued shall be 2,800,000 shares. The term of any options, restricted shares, or restricted share units granted under the 2017 Plan shall not exceed ten years. Options, restricted shares or restricted share units generally vest 25% on the first anniversary of the grant date with the remaining 75% vesting ratably over the following 36 months.

During the year ended December 31, 2022, the Group adopted its 2022 share incentive plan (the "2022 Plan"). Under the 2022 Plan, the maximum aggregate number of shares in respect of which options, restricted shares, or restricted share units may be issued shall be 3,000,000 shares. The term of any options, restricted shares, or restricted share units granted under the 2022 Plan shall not exceed ten years. Options, restricted shares or restricted share units generally vest 25% on the first anniversary of the grant date with the remaining 75% vesting ratably over the following 36 months.

# Share Options:

No options were granted for the years ended December 31, 2020. The weighted-average grant-date fair value of options granted during the year ended December 31, 2021 and 2022 was RMB306.56 and RMB181.04 (US\$26.25) per share. There were 134,639, 37,606 and 6,009 options exercised during the years ended December 31, 2020, 2021 and 2022, respectively.

The Group uses the Black-Scholes pricing model and the following assumptions to estimate the fair value of the options granted:

	2022
Average risk-free rate of return	3.0~4.1 %
Weighted average expected option life	7.85 years
Estimated volatility	67.1~67.5 %
Average dividend yield	Nil

The following table summarizes option activity during the year ended December 31, 2022:

	Number of options	Weighted Average Exercise Price RMB	Weighted Average Remaining Contractual <u>Term</u> Years	Aggregate Intrinsic Value of Options RMB
Outstanding as of January 1, 2022	433,968	474.97	7.9	18,389
Granted	558,935	198.71		
Exercised	(6,009)	257.59		
Forfeited or expired	(61,421)	460.62		
Outstanding as of December 31, 2022	925,473	310.49	8.4	8,379
Exercisable as of December 31, 2022	242,581	401.05	6.0	—

The aggregate intrinsic value of options exercised during the year ended December 31, 2022 was RMB1,223. As of December 31, 2022, there was RMB112,243 of unrecognized compensation expense related to unvested share options, which is expected to be recognized over a weighted average period of 3.93 years.

# Non-vested Restricted Shares:

A summary of non-vested restricted share activity during the year ended December 31, 2022 is presented below:

Non-vested restricted shares	Number of non-vested restricted shares	Weighted- average grant- date fair value RMB
Non-vested as of January 1, 2022	150,834	324.12
Granted	4,000	224.85
Vested	(32,312)	493.62
Forfeited	(32,667)	427.29
Non-vested as of December 31, 2022	89,855	300.59

The total fair value of non-vested restricted shares vested during the year ended December 31, 2022 was RMB9,672. As of December 31, 2022, there was RMB28,161 in total unrecognized compensation expense related to such non-vested restricted shares, which is expected to be recognized over a weighted-average period of 4.63 years.

# 15. Settlement Expenses

In July 2019, in connection with certain funds managed ("Camsing Credit Funds" or "Camsing Products") by Shanghai Gopher Asset Management Co., Ltd. ("Shanghai Gopher"), a consolidated affiliated subsidiary of the Company, it is suspected that fraud had been committed by third parties related to the underlying investments (the "Camsing Incident"). A total of 818 investors were affected, and the outstanding amount of the investments that is potentially subject to repayment upon default amounted to RMB3.4 billion.

### Settlement Plan

To preserve the Group's goodwill with affected investors, it voluntarily made an ex gratia settlement offer (the "Settlement Plan") to affected investors. An affected investor accepting the offer shall receive restricted share units ("RSUs"), which upon vesting will become ordinary shares of the Company, and in return forgo all outstanding legal rights associated with the investment in the Camsing Credit Funds and irrevocably release the Company and all its affiliated entities and individuals from any and all claims immediately, known or unknown, that relate to the Camsing Credit Funds. The number of ordinary shares each investor is entitled to is determined based on a fixed ratio of the investor's outstanding investments in Camsing Products at 2,886 ADSs per RMB1 million.

On August 24, 2020, the Settlement Plan was approved by the Board of Directors of the Company that a total number of new ordinary shares not exceeding 1.6% of the share capital of the Company has been authorized to be issued each year for a consecutive ten years for the Settlement Plan.

Two plans ("Plan A" or "Plan B") were offered for the investors to choose. Under Plan A, the Group will issue RSUs to the investor's designated trust plan. 1/10 of the RSUs shall be vested immediately at contract inception and the remaining 9/10 will be vested evenly in the following 9 years subject to certain performance conditions by the investors. Plan B has the same terms as those of Plan A, except that the investor has an option (the "Option") to call back the beneficial rights of transferred Camsing Products (but not the legal title) or keep the RSUs at the third anniversary of contact ("Year 3"). All RSUs issued within the period from contract inception to Year 3 cannot be vested until the investor chooses to retain the RSUs. Under either plan, mutual understandings are established that the Group has committed and has conctractual obligations to issue the shares to the settled investors regardless of the actual execution of the Option, which is deemed remote to occur, and/or the fulfillment of the performance conditions.

The Group evaluated and concluded the financial instruments to be issued under the Settlement Plan meet equity classification under ASC 815-40-25-10. Therefore, such instruments were initially measured at fair value and recognized as part of additional-paid-incapital.

The Group uses the Black-Scholes pricing model to value the RSUs. Determining the appropriate fair-value model and calculating the fair value of RSUs requires considerable judgment, including estimating stock price volatility. The computation of expected volatility was based on the historical volatility of the Company's common shares for a period that coincides with restriction period of the RSUs.

As of December 31, 2020, 552 out of the total 818 investors (approximately 67.4%) had accepted settlements under the plan, representing RMB2.4 billion out of the total outstanding investments of RMB3.4 billion (approximately 70%) under the Camsing Products. The total number of RSUs to be issued is 3,478,060 shares. The cost of this Settlement Plan measured at the fair value of the RSUs to be issued was RMB1,290.8 million, which was reported under settlement expenses for the year ended December 31, 2020.

In 2021, additional 43 investors accepted the Settlement Plan, and the Company recorded settlement expenses in the amount of RMB19.9 million (US\$3.1 million) based on the difference between the fair value of the RSUs to be issued at each settlement date and the corresponding contingent liability accrued for these investors as of December 31, 2020.

For the year ended December 31, 2022, no settlement expense attributable to Camsing Incident was recorded due to (i) no additional settlement and (ii) no change in contingent liabilities relating to Camsing Incident.

The Option under Plan B can be exercised separately from the RSUs and is determined to be a freestanding derivative liability and measured at estimated fair value based on the recovery value of Camsing Products. The Group used the available information and determined the fair value of Option to be nil as of December 31, 2021 and 2022, respectively. The fair value of the derivative will be re-assessed at each reporting period.

# 16. Employee Benefit Plans

Majority of full time employees of the Group participate in a PRC government-mandated multi-employer defined contribution plan pursuant to which certain pension benefits, medical care, unemployment insurance, employee housing fund and other welfare benefits are provided to employees. PRC labor regulations require the Group to accrue for these benefits based on a certain percentage of the employees' salaries. The total contribution for such employee benefits were RMB125,073, RMB237,851 and RMB267,278 for the years ended December 31, 2020, 2021 and 2022, respectively. The Group has no ongoing obligation to its employees subsequent to its contributions to the PRC plan.

## 17. Restricted Net Assets

Pursuant to the relevant laws and regulations in the PRC applicable to foreign-investment corporations and the Articles of Association of the Group's PRC subsidiaries and VIEs, the Group is required to maintain a statutory reserve ("PRC statutory reserve"): a general reserve fund, which is non-distributable. The Group's PRC subsidiaries and VIEs are required to transfer 10% of their profit after taxation, as reported in their PRC statutory financial statements, to the general reserve fund until the balance reaches 50% of their registered capital. At their discretion, the PRC subsidiaries and VIEs may allocate a portion of its after-tax profits based on PRC accounting standards to staff welfare and bonus funds. The general reserve fund may be used to make up prior year losses incurred and, with approval from the relevant government authority, to increase capital. PRC regulations currently permit payment of dividends only out of the Group's PRC subsidiaries and VIEs' retaining earnings as determined in accordance with PRC accounting standards and regulations. The general reserve fund amounted to RMB407,500 and RMB472,833 as of December 31, 2021 and 2022, respectively. The Group has not allocated any of its after-tax profits to the staff welfare and bonus funds for any period presented.

In addition, the paid-in capital of the Group's PRC subsidiaries and VIEs of RMB2,534,945 and RMB2,323,106 as of December 31, 2021 and 2022, respectively, was considered restricted due to restrictions on the distribution of paid-in capital.

As a result of these PRC laws and regulations, the Group's PRC subsidiaries and VIEs are restricted in their ability to transfer a portion of their net assets, including general reserve and paid-in capital, either in the form of dividends, loans or advances. Such restricted portion amounted to RMB2,826,642 as of December 31, 2022.

## **18. Segment Information**

The Group uses the management approach to determine operating segments. The management approach considers the internal organization and reporting used by the Group's chief operating decision maker ("CODM") for making decisions, allocating resources and assessing performance. The Group's CODM has been identified as the chief executive officer, who reviews consolidated results including revenues, operating cost and expenses and income (loss) from operations when making decisions about allocating resources and assessing performance of the Group.

The Group believes it operates in three reportable segments: wealth management, asset management and, other business. The Group's CODM does not review balance sheet information of the segments.



Segment information of the Group's business is as follow:

	Year Ended December 31, 2020 (Amount in Thousands)			
	Wealth Management Business RMB	Assets Management Business RMB	Other Businesses RMB	Total RMB
Revenues:				
Revenues from others				
One-time commissions	677,726	1,288	—	679,014
Recurring service fees	697,140	3,017	—	700,157
Performance-based income	180,385	144	—	180,529
Other service fees	123,458	7,451	65,242	196,151
Total revenues from others	1,678,709	11,900	65,242	1,755,851
Revenues from funds Gopher manages				
One-time commissions	88,520	41,303	—	129,823
Recurring service fees	587,307	642,735	—	1,230,042
Performance-based income	24,920	184,076	_	208,996
Total revenues from funds Gopher manages	700,747	868,114		1,568,861
Total revenues	2,379,456	880,014	65,242	3,324,712
Less: VAT related surcharges	(13,123)	(4,521)	(1,242)	(18,886)
Net revenues	2,366,333	875,493	64,000	3,305,826
Operating cost and expenses:				
Compensation and benefits				
Relationship manager compensation	(613,101)	—	(898)	(613,999)
Performance-based compensation		(85,413)		(85,413)
Other compensations	(486,668)	(254,278)	(63,654)	(804,600)
Total compensation and benefits	(1,099,769)	(339,691)	(64,552)	(1,504,012)
Selling expenses	(228,853)	(34,302)	(8,537)	(271,692)
General and administrative expenses	(197,511)	(59,440)	(20,928)	(277,879)
Provision for credit losses	(3,785)	(251)	(4,047)	(8,083)
Other operating expenses	(76,983)	(6,443)	(15,614)	(99,040)
Government subsidies	58,046	24,443	30,867	113,356
Total operating cost and expenses	(1,548,855)	(415,684)	(82,811)	(2,047,350)
Income (loss) from operations	817,478	459,809	(18,811)	1,258,476

	Year Ended December 31, 2021 (Amount in Thousands)			
	Wealth Management Business RMB	Assets Management Business RMB	Other Businesses RMB	Total RMB
Revenues:				
Revenues from others				
One-time commissions	1,130,653	241	—	1,130,894
Recurring service fees	912,506	1,194	—	913,700
Performance-based income	391,903	—	—	391,903
Other service fees	92,352	1,390	68,240	161,982
Total revenues from others	2,527,414	2,825	68,240	2,598,479
Revenues from funds Gopher manages				
One-time commissions	50,247	90,275	_	140,522
Recurring service fees	557,094	638,215	_	1,195,309
Performance-based income	77,218	315,072	_	392,290
Total revenues from funds Gopher manages	684,559	1,043,562		1,728,121
Total revenues	3,211,973	1,046,387	68,240	4,326,600
Less: VAT related surcharges	(17,076)	(4,923)	(11,507)	(33,506)
Net revenues	3,194,897	1,041,464	56,733	4,293,094
Operating cost and expenses:				
Compensation and benefits				
Relationship manager compensation	(900,921)	(19,975)		(920,896)
Performance-based compensation	(45,913)	(112,130)	_	(158,043)
Other compensations	(707,455)	(317,929)	(64,557)	(1,089,941)
Total compensation and benefits	(1,654,289)	(450,034)	(64,557)	(2,168,880)
Selling expenses	(354,128)	(55,790)	(27,213)	(437,131)
General and administrative expenses	(270,253)	(70,686)	(42,382)	(383,321)
Provision for credit losses	(6,490)	(13,275)	(93,194)	(112,959)
Other operating expenses	(53,616)	(4,347)	(49,881)	(107,844)
Government subsidies	65,368	37,905	12,666	115,939
Total operating cost and expenses	(2,273,408)	(556,227)	(264,561)	(3,094,196)
Income (loss) from operations	921,489	485,237	(207,828)	1,198,898

	Year Ended December 31, 2022 (Amount in Thousands)				
	Wealth Management Business RMB	Assets Management Business RMB	Other Businesses RMB	Total RMB	
Revenues:					
Revenues from others					
One-time commissions	617,636	—	—	617,636	
Recurring service fees	768,980	—	—	768,980	
Performance-based income	184,048	—	—	184,048	
Other service fees	144,101	—	79,340	223,441	
Total revenues from others	1,714,765		79,340	1,794,105	
Revenues from funds Gopher manages					
One-time commissions	13,953	49,856	_	63,809	
Recurring service fees	463,314	682,121	_	1,145,435	
Performance-based income	18,407	107,121	_	125,528	
Total revenues from funds Gopher manages	495,674	839,098		1,334,772	
Total revenues	2,210,439	839,098	79,340	3,128,877	
Less: VAT related surcharges	(10,462)	(4,630)	(13,413)	(28,505)	
Net revenues	2,199,977	834,468	65,927	3,100,372	
Operating cost and expenses:					
Compensation and benefits					
Relationship manager compensation	(460,237)	(36,910)	_	(497,147)	
Performance-based compensation	(872)	(6,167)	_	(7,039)	
Other compensations	(618,525)	(278,934)	(40,237)	(937,696)	
Total compensation and benefits	(1,079,634)	(322,011)	(40,237)	(1,441,882)	
Selling expenses	(299,769)	(41,885)	(7,360)	(349,014)	
General and administrative expenses	(153,643)	(55,872)	(25,804)	(235,319)	
Reversal of (provision for) credit losses	718	386	(680)	424	
Other operating expenses	(15,412)	(6,369)	(93,872)	(115,653)	
Government subsidies	89,223	39,120	1,178	129,521	
Total operating cost and expenses	(1,458,517)	(386,631)	(166,775)	(2,011,923)	
Income (loss) from operations	741,460	447,837	(100,848)	1,088,449	

The following table summarizes the Group's revenues generated by the different geographic location.

	Year Ended December 31, 2020 (Amount in Thousands)			
	Wealth Management Business RMB	Assets Management Business RMB	Other Businesses RMB	Total RMB
Mainland China	1,787,611	742,743	65,242	2,595,596
Hong Kong	452,810	111,431	—	564,241
Others	139,035	25,840	—	164,875
Total revenues	2,379,456	880,014	65,242	3,324,712

	Year Ended December 31, 2021 (Amount in Thousands)				
	Wealth Management Business RMB	Assets Management Business RMB	Other Businesses RMB	Total RMB	
Mainland China	2,479,576	768,203	68,240	3,316,019	
Hong Kong	629,587	240,136	—	869,723	
Others	102,810	38,048	—	140,858	
Total revenues	3,211,973	1,046,387	68,240	4,326,600	

	Year Ended December 31, 2022 (Amount in Thousands)				
	Wealth Management Business RMB	Assets Management Business RMB	Other Businesses RMB	Total RMB	
Mainland China	1,548,395	672,785	79,340	2,300,520	
Hong Kong	508,907	83,029	—	591,936	
Others	153,137	83,284	—	236,421	
Total revenues	2,210,439	839,098	79,340	3,128,877	

Substantially all of the Group's revenues are derived from, and its assets are located in Mainlan China and Hong Kong.

# **19. Related Party Transactions**

Parties are considered to be related if one party has the ability, directly or indirectly, to control the other party or exercise significant influence over the other party in making financial and operational decisions. Parties are also considered to be related if they are subject to common control or common significant influence. Related parties may be individuals or corporate entities.

The table below sets forth major related parties and their relationships with the Group:

Company Name Sequoia Capital Investment Management (Tianjin) Co., Ltd.	Relationship with the Group Affiliate of shareholder of the Group
	r
Wanjia Win-Win	Investee of Gopher Asset Management Co., Ltd. ("Gopher Assets")
Shanghai Dingnuo Technology Co., Ltd. ("Dingnuo")	Affiliate of shareholder of the Group
Investee funds of Gopher Assets	Investees of Gopher Assets, a consolidated VIE of the Group
Instantia for the fourth of Constant Constant CD L + 1	Lower to a figure for the Constant CD Ltd. a set of the Course
Investee funds of Gopher Capital GP Ltd.	Investees of Gopher Capital GP Ltd., a subsidiary of the Group
Shanghai Noah Charity Fund	A charity fund established by the Group

During the years ended December 31, 2020, 2021 and 2022, related party transactions were as follows:

	Year Ended December 31 (Amount in Thousands)			
	2020 RMB	2021 RMB	2022 RMB	2022 US\$
One-time commissions				
Investee funds of Gopher Assets	129,823	140,522	63,809	9,251
Recurring service fees				
Investee funds of Gopher Assets	927,611	871,618	768,161	111,373
Wanjia Win-Win		463	—	
Sequoia Capital Investment Management (Tianjin) Co., Ltd.	12,411	26,488	16,791	2,434
Investee funds of Gopher Capital GP Ltd.	302,431	323,691	377,274	54,700
Total recurring services fee	1,242,453	1,222,260	1,162,226	168,507
Performance-based income				
Investee funds of Gopher Assets	140,050	166,580	51,304	7,438
Investee funds of Gopher Capital GP Ltd.	68,946	225,710	74,224	10,762
Total performance-based income	208,996	392,290	125,528	18,200
Other service fees				
Investee funds of Gopher Assets	3,425	5,945		_
Investee funds of Gopher Capital GP Ltd.	86			
Total other service fees	3,511	5,945		
Total	1,584,783	1,761,017	1,351,563	195,958

As of December 31, 2021, and 2022, amounts due from related parties associated with the above transactions were comprised of the following:

	As of December 31, (Amount in Thousands)			
	2021	2022	2022	
	RMB	RMB	US\$	
Investee funds of Gopher Assets	320,623	317,969	46,101	
Investee funds of Gopher Capital GP Ltd.	97,378	108,090	15,672	
Total in gross amounts	418,001	426,059	61,773	
Less: allowance for credit losses	(17,343)	(11,872)	(1,721)	
Total in net amounts	400,658	414,187	60,052	

As of December 31, 2021, and 2022, amounts due from related parties associated with loan distributed were comprised of the following:

	As of December 31, (Amount in Thousands)			
	2021	2022	2022	
	RMB	RMB	US\$	
Investee funds of Gopher Assets	18,850	13,940	2,021	
Investee funds of Gopher Capital GP Ltd.	44,666	29,091	4,217	
Total in gross amounts	63,516	43,031	6,238	
Less: allowance for credit losses	(12,785)	(13,794)	(2,000)	
Total in net amounts	50,731	29,237	4,238	

The loans are due on demand and expected to be matured within one year, most of which are interest free.

As of December 31, 2021, and 2022, deferred revenues related to the recurring management fee received in advance from related parties were comprised of the following:

	As of December 31, (Amount in Thousands)			
	2021	2022	2022	
	RMB	RMB	US\$	
Investee funds of Gopher Assets	16,373	10,325	1,497	
Investee funds of Gopher Capital GP Ltd.	738	611	89	
Total	17,111	10,936	1,586	

During the years ended December 31, 2020, 2021 and 2022, donation made to Shanghai Noah Charity Fund were RMB2.8 million, RMB3.5 million and RMB3.2 million, respectively.

During the years ended December 31, 2020, 2021 and 2022, the Group paid RMB6.0 million, RMB9.2 million and RMB5.5 million as service fees to Dingnuo for development of an online mutual fund work station for the Group's relationship managers and one-stop service platform for private equity fund managers, respectively.

## 20. Contingencies

### **Camsing Incident**

As disclosed in Note 15, the Group offerd a voluntary settlement plan in 2020 to all affected Camsing investors, and as of December 31, 2022, approximately 72.7% of the Camsing investors had accepted the settlement plan, representing approximately 75.4% of the total outstanding investments of RMB3.4 billion under the Camsing Products. The Group currently has no new settlement plan for the remaining unsettled investors, but would not preclude reaching settlements in the future with similar terms. The Group estimated the probable amount of future settlement taking into consideration of possible forms of settlement and estimated acceptable level, and recorded it as a contingent liability in the amount of US\$68.0 million (RMB469.0 million) as of December 31, 2022.

As of December 31, 2022, there were 38 investors whose legal proceedings against Shanghai Gopher and/or its affiliates, with an aggregate claim amount approximately RMB125.6 million were still outstanding. The Group is of the view that these proceedings will not have a material adverse effect on the Group's business. As the date of this report, the management has assessed, based on its PRC legal counsels' advices, the Group cannot reasonably predict the timing or outcomes of, or estimate the amount of loss, or range of loss, if any, related to the pending legal proceedings.

# Litigation

In December 2022, the Group received a civil judgment from the Bozhou Intermediate People's Court of Anhui Province (the "First Instance Court"). The judgement related to a civil lawsuit brought by an external institution (the "Plaintiff") against Noah (Shanghai) Financial Leasing Co., Ltd. (the "Defendant", one subsidiary of the Company).

The First Instance Court first accepted the civil lawsuit filed by the Plaintiff against the Defendant in August 2019 respecting the financial consultancy services provided by the Defendant to the Plaintiff on its investment process. The Defendant charged a fee of RMB500,000 for providing such consultancy services to the Plaintiff. In December 2020, the First Instance Court dismissed the Plaintiff's case. In March 2021, the High People's Court of Anhui Province (the "Appellate Court") dismissed the Plaintiff's appeal to the ruling of the First Instance Court. No contingent liabilities with respect to the civil claim were recorded by the Group in 2020 and 2021.

The Plaintiff subsequently, for the third time, applied for a retrial to the Supreme People's Court. In February 2022, the Supreme People's Court issued an order revoking the aforementioned rulings and remanding the case to the First Instance Court for retrial. While the Group held the same view as before that the claim of the Plaintiff is without merit and is unfounded, in December 2022, the First Instance Court awarded the Plaintiff monetary damages of RMB99.0 million and corresponding interests (the "First-instance Ruling"). The First-instance Ruling is not yet effective until the appellate process is concluded.

Considering the judgement in the First-instance Ruling, although it remains subject to appeal and applicable post-judgment proceedings, the Group has reserved a contingent liability of RMB99.0 million as of December 31, 2022.

# Others

The Group is subject to periodic legal or administrative proceedings in the ordinary course of business. Other than those related to the Camsing Incident and the litigation mentioned above, the Group does not have any pending legal or administrative proceedings to which the Group is a party that will have a material effect on its business or financial condition.

### 21. Subsequent event

A final dividend of RMB5.5 per share (tax inclusive), with the total amount of approximately RMB176.5 million (tax inclusive) which is subject to adjustment to the number of ordinary shares of the Company entitled to dividend distribution as of the record date for dividend distribution, in respect of the year ended December 31, 2022 has been recommended by the board of directors and is subject to approval by the shareholders of the Company in the forthcoming annual general meeting to be held on or around June 12, 2023.

# Additional Financial Information of Parent Company – Financial Statements Schedule I

The following Schedule I has been provided pursuant to the requirements of Rules 12-04(a) and 5-04(c) of Regulation S-X, which require condensed financial information as to the financial position, changes in financial position and results of operations of a parent company as of the same dates and for the same periods for which audited consolidated financial statements have been presented, as the restricted net assets was more than 25% of the Company's consolidated net assets as of December 31, 2022.

# a) Condensed Balance Sheets (Amount in Thousands, Except Share and Per Share Data)

	2021	As of December 31, 2022	2022
Assets	RMB	RMB	US\$
Current assets			
Cash and cash equivalents	224,145	349,845	50,723
Amounts due from related parties	760	823	119
Total current assets	224,905	350,668	50,842
Investments in subsidiaries and VIEs	8,538,829	9,636,776	1,397,199
Investments in affiliates	301,509	361,831	52,461
Other non-current assets	637	724	105
Total assets	9,065,880	10,349,999	1,500,607
Liabilities and Equity			
Current liabilities			
Contingent liabilities	433,345	469,018	68,001
Amounts due to subsidiaries and VIEs	575,428	467,178	67,734
Other current liabilities	16,332	8,107	1,175
Total liabilities	1,025,105	944,303	136,910
Shareholder's equity			
Ordinary shares (US\$0.0005 par value): 91,394,900 Class A ordinary shares authorized, 22,683,970 shares issued and 21,764,455 shares outstanding as of December 31, 2021 and 100,000,000 ordinary shares authorized, 31,945,575 shares issued and 31,301,932 shares			
outstanding as of December 31, 2022	76	105	15
8,605,100 shares and nil Class B ordinary shares authorized, 8,315,000 and nil shares issued			
and outstanding as of December 31, 2021 and 2022, respectively	28		_
Treasury stock (919,515 and nil ordinary shares as of December 31, 2021 and 2022,			
respectively)	(541,379)		
Additional paid-in capital	3,534,741	3,803,183	551,410
Retained earnings	5,187,323	5,604,954	812,642
Accumulated other comprehensive loss	(140,014)	(2,546)	(370)
Total shareholders' equity	8,040,775	9,405,696	1,363,697
Total liabilities and shareholders' equity	9,065,880	10,349,999	1,500,607

# b) Condensed Statements of Operations (Amount in Thousands)

		Year ended De	cember 31,	
	2020	2021	2022	2022
N . 4	RMB	RMB	RMB	US\$
Net revenues	—	_		_
Operating cost and expenses				
Selling expenses	356	285	2,838	411
General and administrative expenses	5,588	41,955	16,948	2,457
Other operating expenses			12,516	1,815
Total operating cost and expenses	5,944	42,240	32,302	4,683
Loss from operations	(5,944)	(42,240)	(32,302)	(4,683)
Other income (expenses):		. <u></u> _		
Interest income	20,545	2,266	4,250	616
Interest expenses	—		—	
Settlement expenses	(1,828,907)	(19,908)	—	
Other income (expenses)	14,713	(4,211)	11,083	1,607
Total other (expenses) income	(1,793,649)	(21,853)	15,333	2,223
Loss before taxes and income from equity in affiliates, subsidiaries and				
VIEs	(1,799,593)	(64,093)	(16,969)	(2,460)
Income tax expenses	(3,058)		—	
Income from equity in affiliates	78,768	68,388	51,459	7,461
Income from equity in subsidiaries and VIEs	978,658	1,309,836	942,081	136,586
Net (loss) income	(745,225)	1,314,131	976,571	141,587

c) Condensed Statements of Comprehensive (Loss) Income (Amount in Thousands)

	Year ended December 31,			
	2020	2021	2022	2022
	RMB	RMB	RMB	US\$
Net (loss) income	(745,225)	1,314,131	976,571	141,587
Other comprehensive (loss) income, net of tax				
Foreign currency translation adjustments	(176,934)	(60,900)	137,468	19,932
Fair value fluctuation of available-for-sale investment, net of tax of nil	771	—	—	—
Total other comprehensive (loss) income, net of tax	(176,163)	(60,900)	137,468	19,932
Comprehensive (loss) income	(921,388)	1,253,231	1,114,039	161,519

# d) Condensed Statements of Cash Flows (Amount in Thousands)

		Year ended De	cember 31,	
	2020 RMB	2021 RMB	2022 RMB	2022 US\$
Cash flows from operating activities:	RMB	KMB	RMB	055
Net (loss) income	(745,225)	1,314,131	976,571	141,587
Adjustments to reconcile net income to net cash provided by operating	(,,)	-,	,,,,,,,,	
activities:				
Income from equity in subsidiaries and VIEs, net of dividends	(978,658)	(1,309,836)	(942,081)	(136,586)
Income from equity in affiliates, net of dividends	(58,913)	(28,606)	(41,385)	(6,000)
Share-based settlement expense	1,290,811	19,908	_	
Changes in operating assets and liabilities:				
Amounts due from subsidiaries and VIEs	356,685			
Amounts due from related parties	(94)	18	(63)	(9)
Amounts due to subsidiaries and VIEs	56,937	28,584	52,262	7,577
Other current assets	(31,417)	40,772		
Deferred tax assets	1,226	—		_
Contingent liabilities	530,433	(11,398)		
Other current liabilities	(10,249)	11,828	(31,336)	(4,543)
Other non-current liabilities	908	(2,276)		—
Net cash provided by operating activities	412,444	63,125	13,968	2,026
Cash flows from investing activities:				
Increase in investments in subsidiaries and VIEs	(43,690)	(1,120,785)	(17,492)	(2,536)
Capital return from investments in affiliates	101,114	—		
Net cash provided by (used in) investing activities	57,424	(1,120,785)	(17,492)	(2,536)
Cash flows from financing activities:				
Proceeds from issuance of ordinary shares upon exercise of stock options	33,372	11,114	1,493	216
Proceeds from advances from subsidiaries	—	537,604	287,876	41,738
Repayment of advances from subsidiaries	—	(82,481)	(448,387)	(65,010)
Payment for repurchase of ordinary shares	(281,610)	(372,376)		
Proceeds from offering, net of issuance cost	—	—	247,015	35,814
Net cash (used in) provided by financing activities	(248,238)	93,861	87,997	12,758
Effect of exchange rate changes	(111,190)	(171,897)	41,227	5,977
Net increase (decrease) in cash and cash equivalents	110,440	(1,135,696)	125,700	18,225
Cash and cash equivalents - beginning of year	1,249,401	1,359,841	224,145	32,498
Cash and cash equivalents - end of year	1,359,841	224,145	349,845	50,723

# e) Notes to Condensed Financial Statements

- The condensed financial statements of Noah Holdings Limited have been prepared using the same accounting policies as set out in the consolidated financial statements except that the equity method has been used to account for investments in subsidiaries and VIEs. Such investment in subsidiaries and VIEs are presented on the balance sheets as investment in subsidiaries and VIEs and the profit of the subsidiaries and VIEs is presented as income from equity in subsidiaries and VIEs on the statement of operations.
- 2. As of December 31, 2021 and 2022, there were no material contingencies, significant provisions of long-term obligations of the Company, except for those which have been separately disclosed in the consolidated financial statements.
- 3. Certain information and footnote disclosures normally included in financial statements prepared in accordance with accounting principles generally accepted in the United States of America have been condensed or omitted. The footnote disclosure certain supplemental information relating to the operations of the Company and, as such, these statements should be read in conjunction with the notes to the accompanying Consolidated Financial Statements.

## Description of Rights of Securities Registered under Section 12 of the Securities Exchange Act of 1934 (the "Exchange Act")

As of December 31, 2022, Noah Holdings Limited, ("we," "our," "our company," or "us") had the following series of securities registered pursuant to Section 12(b) of the Securities Exchange Act of 1934, as amended, or the Exchange Act:

Title of each class	Trading Symbol(s)	Name of exchange on which registered
American Depositary Shares, two of which represent	NOAH	New York Stock Exchange
one ordinary share, par value US\$0.0005 per share		
ordinary shares, par value US\$0.0005 per share	6686	The Stock Exchange of Hong Kong Limited

This exhibit contains a description of the rights of (i) the holders of ordinary shares and (ii) the holders of ADSs. Underlying ordinary shares represented by the ADSs are held by Citibank, N. A., as depositary, and holders of ADSs will not be treated as holders of the ordinary shares.

### **Description of Ordinary Shares**

The following is a summary of material provisions of our currently effective sixth amended and restated memorandum and articles of association (our "Memorandum and Articles of Association"), as well as the Companies Act (As Revised) of the Cayman Islands (the "Companies Act") insofar as they relate to the material terms of our ordinary shares. Notwithstanding this, because it is a summary, it may not contain all the information that you may otherwise deem important. For more complete information, you should read the entire Memorandum and Articles of Association, which has been filed with the SEC as an exhibit to our current report on Form 6-K (File No. 001-34936), as amended, initially filed with the Commission on December 22, 2022.

#### Type and Class of Securities (Item 9.A.5 of Form 20-F)

Each ordinary share has US\$0.0005 par value. The number of ordinary shares that have been issued as of the last day of the fiscal year ended December 31, 2022 is provided on the cover of the annual report on Form 20-F for the fiscal year ended December 31, 2022 (the "2022 Form 20-F"). Our ordinary shares are issued in registered form and are issued when registered in our register of members. We may not issue shares to bearer.

#### Preemptive Rights (Item 9.A.3 of Form 20-F)

Our shareholders do not have preemptive rights.

#### Limitations or Qualifications (Item 9.A.6 of Form 20-F)

Not applicable.

## Rights of Other Types of Securities (Item 9.A.7 of Form 20-F)

Not applicable.

### Rights of Ordinary Shares (Item 10.B.3 of Form 20-F)

See "Item 10. Additional Information-B. Memorandum and Articles of Association-Ordinary Shares" of the 2022 Form 20-F.

#### Limitations on the Rights to Own Ordinary Shares (Item 10.B.6 of Form 20-F)

There are no limitations under the laws of the Cayman Islands or under our Memorandum and Articles of Association that limit the right of nonresident or foreign owners to hold or vote ordinary shares, other than anti-takeover provisions contained in our Memorandum and Articles of Association which may discourage, delay or prevent a change of control of our company or management that shareholders may consider favorable.

#### Provisions Affecting Any Change of Control (Item 10.B.7 of Form 20-F)

See "Item 10. Additional Information-B. Memorandum and Articles of Association-Ordinary Shares" of the 2022 Form 20-F.

#### Ownership Threshold (Item 10.B.8 of Form 20-F)

There are no provisions under Cayman Islands law applicable to our company, or under our Memorandum and Articles of Association, that require our company to disclose shareholder ownership above any particular ownership threshold.

#### Differences Between the Law of Different Jurisdictions (Item 10.B.9 of Form 20-F)

The Companies Act of the Cayman Islands is modeled after that of England but does not follow recent English statutory enactments and differs from laws applicable to U.S. corporations and their shareholders. Set forth below is a summary of the significant differences between the provisions of the Companies Act of the Cayman Islands applicable to us and the laws applicable to companies incorporated in the United States and their shareholders. *Mergers and Similar Arrangements.* The Companies Act permits mergers and consolidations between Cayman Islands companies and between Cayman Islands companies. For these purposes, (a) "merger" means the merging of two or more constituent companies and the vesting of their undertaking, property and liabilities in one of such companies as the surviving company, and (b) a "consolidation" means the combination of two or more constituent companies into a consolidated company and the vesting of the undertaking, property and liabilities of such companies to the consolidated company. In order to effect such a merger or consolidation, the directors of each constituent company must approve a written plan of merger or consolidation, which must then be authorized by (a) a special resolution of the shareholders of each constituent company, and (b) such other authorization, if any, as may be specified in such constituent company's articles of association. The plan must be filed with the Registrar of Companies of the Cayman Islands together with a declaration as to the solvency of the consolidated or surviving company, a list of the assets and liabilities of each constituent company and that notification of the merger or consolidation will be given to the members and creditors of each constituent company and that notification of the merger or consolidation will be published in the Cayman Islands Gazette. Court approval is not required for a merger or consolidation which is effected in compliance with these statutory procedures.

A merger between a Cayman parent company and its Cayman subsidiary or subsidiaries does not require authorization by a resolution of shareholders of that Cayman subsidiary if a copy of the plan of merger is given to every member of that Cayman subsidiary to be merged unless that member agrees otherwise. For this purpose a company is a "parent" of a subsidiary if it holds issued shares that together represent at least ninety percent (90%) of the votes at a general meeting of the subsidiary.

The consent of each holder of a fixed or floating security interest over a constituent company is required unless this requirement is waived by a court in the Cayman Islands.

Save in certain limited circumstances, a shareholder of a Cayman constituent company who dissents from the merger or consolidation is entitled to payment of the fair value of his shares (which, if not agreed between the parties, will be determined by the Cayman Islands court) upon dissenting to the merger or consolidation, provide the dissenting shareholder complies strictly with the procedures set out in the Companies Act. The exercise of dissenter rights will preclude the exercise by the dissenting shareholder of any other rights to which he or she might otherwise be entitled by virtue of holding shares, save for the right to seek relief on the grounds that the merger or consolidation is void or unlawful.

Separate from the statutory provisions relating to mergers and consolidations, the Companies Act also contains statutory provisions that facilitate the reconstruction and amalgamation of companies by way of schemes of arrangement, provided that the arrangement is approved by (a) 75% in value of the shareholders or class of shareholders, as the case may be, or (b) a majority in number representing 75% in value of the creditors or each class of creditors, as the case may be, with whom the arrangement is to be made, that are, in each case, present and voting either in person or by proxy at a meeting, or meetings, convened for that purpose. The convening of the meetings and subsequently the arrangement must be sanctioned by the Grand Court of the Cayman Islands. While a dissenting shareholder has the right to express to the court the view that the transaction ought not to be approved, the court can be expected to approve the arrangement if it determines that:

- the statutory provisions as to the required majority vote have been met;
- the shareholders have been fairly represented at the meeting in question and the statutory majority are acting bona fide without coercion of the minority to promote interests adverse to those of the class;
- the arrangement is such that may be reasonably approved by an intelligent and honest man of that class acting in respect of his interest; and
- the arrangement is not one that would more properly be sanctioned under some other provision of the Companies Act.

The Companies Act also contains a statutory power of compulsory acquisition which may facilitate the "squeeze out" of dissentient minority shareholder upon a tender offer. When a tender offer is made and accepted by holders of 90% of the shares affected within four months, the offeror may, within a two-month period commencing on the expiration of such four month period, require the holders of the remaining shares to transfer such shares to the offeror on the terms of the offer. An objection can be made to the Grand Court of the Cayman Islands but this is unlikely to succeed in the case of an offer which has been so approved unless there is evidence of fraud, bad faith or collusion.

If an arrangement and reconstruction by way of scheme of arrangement is thus approved and sanctioned, or if a tender offer is made and accepted, in accordance with the foregoing statutory procedures, a dissenting shareholder would have no rights comparable to appraisal rights, save that objectors to a takeover offer may apply to the Grand Court of the Cayman Islands for various orders that the Grand Court of the Cayman Islands has a broad discretion to make, which would otherwise ordinarily be available to dissenting shareholders of Delaware corporations, providing rights to receive payment in cash for the judicially determined value of the shares.

Shareholders' Suits. In principle, we will normally be the proper plaintiff and as a general rule a derivative action may not be brought by a minority shareholder. However, based on English authorities, which would in all likelihood be of persuasive authority in the Cayman Islands, the Cayman Islands courts can be expected (and have had occasion) to follow and apply the common law principles (namely the rule in *Foss v. Harbottle* and the exceptions thereto) which permit a minority shareholder to commence a class action against, or derivative actions in the name of, our company to challenge:

- an act which is ultra vires or illegal and is therefore incapable of ratification by the shareholders;
- an act which constitutes a fraud against the minority where the wrongdoer are themselves in control of the company; and
- an act which requires a resolution with a qualified (or special) majority (i.e. more than a simple majority) which has not been obtained.

Indemnification of Directors and Executive Officers and Limitation of Liability. Cayman Islands law does not limit the extent to which a company's memorandum and articles of association may provide for indemnification of officers and directors, except to the extent any such provision may be held by the Cayman Islands courts to be contrary to public policy, such as to provide indemnification against civil fraud or the consequences of committing a crime. Our Memorandum and Articles of Association provide that that we shall indemnify our directors and officers against all actions, proceedings, costs, charges, expenses, losses, damages or liabilities incurred or sustained by such persons in connection with the execution or discharge of his duties, powers, authorities or discretions as a director or officer of our company, including without prejudice to the generality of the foregoing, any costs, expenses, losses or liabilities incurred by such director or officer in defending (whether successfully or otherwise) any civil proceedings concerning our company or its affairs in any court whether in the Cayman Islands or elsewhere. Our Memorandum and Articles of Association also provide that no such director or officer of our company for any loss or damage unless such liability arises through the willful neglect or default of such director or officer. This standard of conduct is generally the same as permitted under the Delaware General Corporation Law for a Delaware corporation.

In addition, we have entered into indemnification agreements with our directors and executive officers that provide such persons with additional indemnification beyond that provided in our Memorandum and Articles of Association.

Insofar as indemnification for liabilities arising under the Securities Act may be permitted to our directors, officers or persons controlling us under the foregoing provisions, we have been informed that in the opinion of the SEC, such indemnification is against public policy as expressed in the Securities Act and is therefore unenforceable.

Directors' Fiduciary Duties. Under Delaware corporate law, a director of a Delaware corporation has a fiduciary duty to the corporation and its shareholders. This duty has two components: the duty of care and the duty of loyalty. The duty of care requires that a director act in good faith, with the care that an ordinarily prudent person would exercise under similar circumstances. Under this duty, a director must inform himself of, and disclose to shareholders, all material information reasonably available regarding a significant transaction. The duty of loyalty requires that a director acts in a manner he reasonably believes to be in the best interests of the corporation. He must not use his corporate position for personal gain or advantage. This duty prohibits self-dealing by a director and mandates that the best interest of the corporation and its shareholders take precedence over any interest possessed by a director, officer or controlling shareholder and not shared by the shareholders generally. In general, actions of a director are presumed to have been made on an informed basis, in good faith and in the honest belief that the action taken was in the best interests of the corporation. However, this presumption may be rebutted by evidence of a breach of one of the fiduciary duties. Should such evidence be presented concerning a

transaction by a director, the director must prove the procedural fairness of the transaction, and that the transaction was of fair value to the corporation.

As a matter of Cayman Islands law, a director of a Cayman Islands company is in the position of a fiduciary with respect to the company and therefore it is considered that he owes the following duties to the company—a duty to act in good faith in the best interests of the company, a duty not to make a personal profit based on his position as director (unless the company permits him to do so), a duty not to put himself in a position where the interests of the company conflict with his personal interest or his duty to a third party and a duty to exercise powers for the purpose for which such powers were intended. A director of a Cayman Islands company owes to the company a duty to act with skill and care. It was previously considered that a director need not exhibit in the performance of his duties a greater degree of skill than may reasonably be expected from a person of his knowledge and experience. However, English and Commonwealth courts have moved towards an objective standard with regard to the required skill and care and these authorities are likely to be followed in the Cayman Islands.

Shareholder Action by Written Consent. Under the Delaware General Corporation Law, a corporation may eliminate the right of shareholders to act by written consent by amendment to its certificate of incorporation. Cayman Islands law and our Memorandum and Articles of Association provide that shareholders may approve corporate matters by way of a unanimous written resolution signed by or on behalf of each shareholder who would have been entitled to vote on such matter at a general meeting without a meeting being held.

Shareholder Proposals. Under the Delaware General Corporation Law, a shareholder has the right to put any proposal before the annual meeting of shareholders, provided it complies with the notice provisions in the governing documents. A special meeting may be called by the board of directors or any other person authorized to do so in the governing documents, but shareholders may be precluded from calling special meetings.

The Companies Act provide shareholders with only limited rights to requisition a general meeting, and does not provide shareholders with any right to put any proposal before a general meeting. However, these rights may be provided in a company's articles of association. Our Memorandum and Articles of Association allow our shareholders holding not less than one-tenth of the voting rights, on a one vote per share basis, of our company that carries the right of voting at general meetings to requisition an extraordinary general meeting of our shareholders, in which case our board is obliged to convene an extraordinary general meeting and to put the resolutions so requisitioned to a vote at such meeting. Other than this right to requisition a shareholders' meeting, our Memorandum and Articles of Association do not provide our shareholders with any other right to put proposals before annual general meetings or extraordinary general meetings. As an exempted Cayman Islands company, we are not obliged by law to call shareholders' annual general meetings.

*Cumulative Voting.* Under the Delaware General Corporation Law, cumulative voting for elections of directors is not permitted unless the corporation's certificate of incorporation specifically provides for it. Cumulative voting potentially facilitates the representation of minority shareholders on a board of directors since it permits the minority shareholder to cast all the votes to which the shareholder is entitled on a single director, which increases the shareholder's voting power with respect to electing such director. There are no prohibitions in relation to cumulative voting under the laws of the Cayman Islands but our Memorandum and Articles of Association do not provide for cumulative voting. As a result, our shareholders are not afforded any less protections or rights on this issue than shareholders of a Delaware corporation.

*Removal of Directors.* Under the Delaware General Corporation Law, a director of a corporation with a classified board may be removed only for cause with the approval of a majority of the outstanding shares entitled to vote, unless the certificate of incorporation provides otherwise. Under our Memorandum and Articles of Association, directors may be removed with or without cause, by an ordinary resolution of our shareholders. A director's office shall be vacated if the director (i) dies, becomes bankrupt or makes any arrangement or composition with his creditors; (ii) is found to be or becomes of unsound mind; (iii) resigns his office by notice in writing to our company; or; (iii) is removed from office pursuant to any other provisions of our Memorandum and Articles of Association. Subject to the foregoing sentence, each director shall hold office until the expiration of his term and until his successor shall have been elected and qualified in accordance with our Memorandum and Articles of Association.

Transactions with Interested Shareholders. The Delaware General Corporation Law contains a business combination statute applicable to Delaware corporations whereby, unless the corporation has specifically elected not to be governed by such statute by amendment to its certificate of incorporation, it is prohibited from engaging in certain business combinations with an "interested shareholder" for three years following the date that such



person becomes an interested shareholder. An interested shareholder generally is a person or a group who or which owns or owned 15% or more of the target's outstanding voting share within the past three years. This has the effect of limiting the ability of a potential acquirer to make a two-tiered bid for the target in which all shareholders would not be treated equally. The statute does not apply if, among other things, prior to the date on which such shareholder becomes an interested shareholder, the board of directors approves either the business combination or the transaction which resulted in the person becoming an interested shareholder. This encourages any potential acquirer of a Delaware corporation to negotiate the terms of any acquisition transaction with the target's board of directors.

Cayman Islands law has no comparable statute. As a result, we cannot avail ourselves of the types of protections afforded by the Delaware business combination statute. However, although Cayman Islands law does not regulate transactions between a company and its significant shareholders, it does provide that such transactions must be entered into bona fide in the best interests of the company and not with the effect of constituting a fraud on the minority shareholders.

Restructuring. A company may present a petition to the Grand Court of the Cayman Islands for the appointment of a restructuring officer on the grounds that the company:

(a) is or is likely to become unable to pay its debts; and

(b) intends to present a compromise or arrangement to its creditors (or classes thereof) either pursuant to the Companies Act, the law of a foreign country or by way of a consensual restructuring.

The Grand Court may, among other things, make an order appointing a restructuring officer upon hearing of such petition, with such powers and to carry out such functions as the court may order. At any time (i) after the presentation of a petition for the appointment of a restructuring officer but before an order for the appointment of a restructuring officer has been made, and (ii) when an order for the appointment of a restructuring officer is made, until such order has been discharged, no suit, action or other proceedings (other than criminal proceedings) shall be proceeded with or commenced against the company, no resolution to wind up the company shall be passed, and no winding up petition may be presented against the company, except with the leave of the court. However, notwithstanding the presentation of a petition for the appointment of a restructuring officer or the appointment of a restructuring officer, a creditor who has security over the whole or part of the assets of the company is entitled to enforce the security without the leave of the court and without reference to the restructuring officer appointed.

Dissolution; Winding up. Under the Delaware General Corporation Law, unless the board of directors approves the proposal to dissolve, dissolution must be approved by shareholders holding 100% of the total voting power of the corporation. Only if the dissolution is initiated by the board of directors may it be approved by a simple majority of the corporation's outstanding shares. Delaware law allows a Delaware corporation to include in its certificate of incorporation a supermajority voting requirement in connection with dissolutions initiated by the board.

Under Cayman Islands law, a company may be wound up by either an order of the courts of the Cayman Islands or by a special resolution of its members or, if the company is unable to pay its debts as they fall due, by an ordinary resolution of its members. The court has authority to order winding up in a number of specified circumstances including where it is, in the opinion of the court, just and equitable to do so.

Variation of Rights of Shares. Under the Delaware General Corporation Law, a corporation may vary the rights of a class of shares with the approval of a majority of the outstanding shares of such class, unless the certificate of incorporation provides otherwise. Under our Memorandum and Articles of Association, if our share capital is divided into different classes or series of shares, the rights attaching to any such class or series may (unless otherwise provided by the terms of issue of the shares of that class or series) be varied or abrogated with the consent in writing of a majority of the issued shares of that class or series issued at a separate meeting of the holders of the shares of that class or series. The rights conferred upon the holders of the shares of any class or series issued with preferred or other rights shall not, unless otherwise expressly provided by the terms of issue of that class or series, be deemed to be varied by the creation or issue of further shares ranking in priority thereto or pari passu therewith.

Amendment of Governing Documents. Under the Delaware General Corporation Law, a corporation's governing documents may be amended with the approval of a majority of the outstanding shares entitled to vote, unless the certificate of incorporation provides otherwise. Under Cayman Islands law, our Memorandum and Articles of Association may only be amended with a special resolution of our shareholders.

Rights of Non-resident or Foreign Shareholders. There are no limitations imposed by our Memorandum and Articles of Association on the rights of non- resident or foreign shareholders to hold or exercise voting rights on our shares.

#### Debt Securities (Item 12.A of Form 20-F)

Not applicable.

# Warrants and Rights (Item 12.B of Form 20-F)

Not applicable.

### Other Securities (Item 12.C of Form 20-F)

Not applicable.

### Description of American Depositary Shares (Items 12.D.1 and 12.D.2 of Form 20-F)

Citibank, N.A., has agreed to act as the depositary for American Depositary Shares ("ADSs"). Citibank's depositary offices are located at 388 Greenwich Street, New York, New York 10013. ADSs represent ownership interests in securities that are on deposit with the depositary. ADSs may be represented by certificates that are commonly known as American Depositary Receipts or ADRs. The depositary typically appoints a custodian to safekeep the securities on deposit. In this case, the custodian is Citibank, N.A.—Hong Kong, located at 9/F Citi Tower, One Bay East, 83 Hoi Bun Road, Kwun Tong, Kowloon, Hong Kong.

We have appointed Citibank as depositary pursuant to a deposit agreement. A copy of the deposit agreement is on file with the SEC under cover of a Registration Statement on Form F-6. You may obtain a copy of the deposit agreement from the SEC's Public Reference Room at 100 F Street, N.E., Washington, D.C. 20549 and from the SEC's website (www.sec.gov). Please refer to Registration Number 333-170167 when retrieving such copy.

We are providing you with a summary description of the material terms of the ADSs and of your material rights as an owner of ADSs. Please remember that summarises by their nature lack the precision of the information summarized and that the rights and obligations of an owner of ADSs will be determined by reference to the terms of the deposit agreement and not by this summary. We urge you to review the deposit agreement in its entirety. The portions of this summary description that are italicized describe matters that may be relevant to the ownership of ADSs but that may not be contained in the deposit agreement.

Each ADS represents the right to receive, and to exercise the beneficial ownership interests in, one-half (1/2) of one (1) ordinary share that is on deposit with the depositary and/or custodian. An ADS also represents the right to receive, and to exercise the beneficial interests in, any other property received by the depositary or the custodian on behalf of the owner of the ADS but that has not been distributed to the owners of ADSs because of legal restrictions or practical considerations. We and the depositary may agree to change the ADS-to-Share ratio by amending the deposit agreement. This amendment may give rise to, or change, the depositary fees payable by ADS owners. The custodian, the depositary and their respective nominees will hold all deposited property for the benefit of the holders and beneficial owners of ADSs. The deposited property does not constitute the proprietary assets of the depositary, the custodian or their nominees. Beneficial ownership in the deposited property will under the terms of the deposited groperty represented by the ADSs for the benefit of the holders and beneficial owners of the corresponding ADSs. A beneficial owner of ADSs may or may not be the holder of ADSs. Beneficial owners of ADSs will be able to receive, and to exercise beneficial ownership interests in, the deposited property only through the registered holders of the ADSs, the registered holders of the ADSs (on behalf of the applicable ADS owners) only through the depositary, and the depositary (on behalf of the owners of the corresponding ADSs) directly, or indirectly, through the custodian or their respective nominees, in each case upon the terms of the deposit agreement.

If you become an owner of ADSs, you will become a party to the deposit agreement and therefore will be bound to its terms and to the terms of any ADR that represents your ADSs. The deposit agreement and the ADR specify our rights and obligations as well as your rights and obligations as an owner of ADSs and those of the depositary. As an ADS holder you appoint the depositary to act on your behalf in certain circumstances. The deposit agreement and the ADRs are governed by New York law. However, our obligations to the holders of ordinary shares will continue to be governed by the laws of the Cayman Islands, which may be different from the laws in the United States.

As an owner of ADSs, we will not treat you as one of our shareholders and you will not have direct shareholder rights. The depositary will hold on your behalf the shareholder rights attached to the ordinary shares underlying your ADSs. As an owner of ADSs you will be able to exercise the shareholders rights for the ordinary shares represented by your ADSs through the depositary only to the extent contemplated in the deposit agreement. To exercise any shareholder rights not contemplated in the deposit agreement you will, as an ADS owner, need to arrange for the cancellation of your ADSs and become a direct shareholder.

6

As an owner of ADSs, you may hold your ADSs either by means of an ADR registered in your name, through a brokerage or safekeeping account, or through an account established by the depositary in your name reflecting the registration of uncertificated ADSs directly on the books of the depositary (commonly referred to as the direct registration system or DRS). The direct registration system reflects the uncertificated (book-entry) registration of ownership of ADSs by the depositary. Under the direct registration system, ownership of ADSs is evidenced by periodic statements issued by the depositary to the holders of the ADSs. The direct registration system includes automated transfers between the depositary and The Depository Trust Company, or DTC, the central book-entry clearing and settlement system for equity securities in the United States. If you decide to hold your ADSs through your brokerage or safekeeping account, you must rely on the procedures of your broker or bank to assert your rights as ADS owner. Banks and brokers typically hold securities such as the ADSs through clearing and settlement systems such as DTC.

This summary description assumes you have opted to own the ADSs directly by means of an ADS registered in your name and, as such, we will refer to you as the "holder." For more complete information, you should read the entire deposit agreement and the form of American Depositary Receipt. The latest deposit agreement and form of ADR have been filed with the SEC as an exhibit to a Registration Statement on our F-6 registration statement (File No. 333-170167), as amended, filed with the Commission on March 15, 2016) for our company.

#### **Dividends and Distributions**

As a holder, you generally have the right to receive the distributions we make on the securities deposited with the custodian. Your receipt of these distributions may be limited, however, by practical considerations and legal limitations. Holders will receive such distributions under the terms of the deposit agreement in proportion to the number of ADSs held as of a specified record date.

#### **Distributions of Cash**

Whenever we make a cash distribution for the securities on deposit with the custodian, we will deposit the funds with the custodian. Upon receipt of confirmation of the deposit of the requisite funds, the depositary will arrange for the funds to be converted into U.S. dollars and for the distribution of the U.S. dollars to the holders, subject to the laws and regulations of the Cayman Islands.

The conversion into U.S. dollars will take place only if practicable and if the U.S. dollars are transferable to the United States. The amounts distributed to holders will be net of the fees, expenses, taxes and governmental charges payable by holders under the terms of the deposit agreement. The depositary will apply the same method for distributing the proceeds of the sale of any property (such as undistributed rights) held by the custodian in respect of securities on deposit.

The distribution of cash will be made net of the fees, expenses, taxes and governmental charges payable by holders under the terms of the deposit agreement.

### Distributions of ordinary shares

Whenever we make a free distribution of ordinary shares for the securities on deposit with the custodian, we will deposit the applicable number of ordinary shares with the custodian. Upon receipt of confirmation of such deposit, the depositary will either distribute to holders new ADSs representing the ordinary shares deposited or modify the ADS-to-ordinary share ratio, in which case each ADS you hold will represent rights and interests in the additional ordinary shares so deposited. Only whole new ADSs will be distributed. Fractional entitlements will be sold and the proceeds of such sale will be distributed as in the case of a cash distribution.

The distribution of new ADSs or the modification of the ADS-to-ordinary share ratio upon a distribution of ordinary shares will be made net of the fees, expenses, taxes and governmental charges payable by holders under the terms of the deposit agreement. In order to pay such taxes or governmental charges, the depositary may sell all or a portion of the new ordinary shares so distributed.

No such distribution of new ADSs will be made if it would violate a law (including U.S. securities laws) or if it is not operationally practicable. If the depositary does not distribute new ADSs as described above, it may sell the ordinary shares received upon the terms described in the deposit agreement and will distribute the proceeds of the sale as in the case of a distribution of cash.



## Distributions of Rights

Whenever we intend to distribute rights to subscribe for additional ordinary shares, we will give prior notice to the depositary and we will assist the depositary in determining whether it is lawful and reasonably practicable to distribute rights to subscribe for additional ADSs to holders.

The depositary will establish procedures to distribute rights to subscribe for additional ADSs to holders and to enable such holders to exercise such rights if it is lawful and reasonably practicable to make the rights available to holders of ADSs, and if we provide all of the documentation contemplated in the deposit agreement (such as opinions to address the lawfulness of the transaction). You may have to pay fees, expenses, taxes and other governmental charges to subscribe for the new ADSs upon the exercise of your rights. The depositary is not obligated to establish procedures to facilitate the distribution and exercise by holders of rights to subscribe for new ordinary shares other than in the form of ADSs.

The depositary will not distribute the rights to you if:

- we do not timely request that the rights be distributed to you or we request that the rights not be distributed to you; or
- we fail to deliver satisfactory documents to the depositary; or
- it is not reasonably practicable to distribute the rights.

The depositary will sell the rights that are not exercised or not distributed if such sale is lawful and reasonably practicable. The proceeds of such sale will be distributed to holders as in the case of a cash distribution. If the depositary is unable to sell the rights, it will allow the rights to lapse.

#### **Elective Distributions**

Whenever we intend to distribute a dividend payable at the election of shareholders either in cash or in additional shares, we will give prior notice thereof to the depositary and will indicate whether we wish the elective distribution to be made available to you. In such case, we will assist the depositary in determining whether such distribution is lawful and reasonably practicable.

The depositary will make the election available to you only if it is reasonably practicable and if we have provided all of the documentation contemplated in the deposit agreement. In such case, the depositary will establish procedures to enable you to elect to receive either cash or additional ADSs in each case as described in the deposit agreement.

If the election is not made available to you, you will receive either cash or additional ADSs, depending on what a holder of ordinary shares would receive upon failing to make an election.

### **Other Distributions**

Whenever we intend to distribute property other than cash, ordinary shares or rights to subscribe for additional ordinary shares, we will notify the depositary in advance and will indicate whether we wish such distribution to be made to you. If so, we will assist the depositary in determining whether such distribution to holders is lawful and reasonably practicable.

If it is reasonably practicable to distribute such property to you and if we provide all of the documentation contemplated in the deposit agreement, the depositary will distribute the property to the holders in a manner it deems practicable.

The distribution will be made net of fees, expenses, taxes and governmental charges payable by holders under the terms of the deposit agreement. In order to pay such taxes and governmental charges, the depositary may sell all or a portion of the property received.

The depositary will not distribute the property to you and will sell the property if:

- we do not request that the property be distributed to you or if we request that the property not be distributed to you; or
- we do not deliver satisfactory documents to the depositary; or
- the depositary determines that all or a portion of the distribution to you is not reasonably practicable.

### 8

The proceeds of such a sale will be distributed to holders as in the case of a cash distribution.

#### Redemption

Whenever we decide to redeem any of the securities on deposit with the custodian, we will notify the depositary at least 45 days (or a fewer number of days if agreed upon with the depositary) in advance of such proposed redemption. If it is practicable and if we provide all of the documentation contemplated in the deposit agreement, the depositary will provide notice of the redemption to the holders.

The custodian will be instructed to surrender the ordinary shares being redeemed against payment of the applicable redemption price. The depositary will convert the redemption funds received into U.S. dollars upon the terms of the deposit agreement and will establish procedures to enable holders to receive the net proceeds from the redemption upon surrender of their ADSs to the depositary. You may have to pay fees, expenses, taxes and other governmental charges upon the redemption of your ADSs. If less than all ADSs are being redeemed, the ADSs to be retired will be selected by lot or on a *pro rata* basis, as the depositary may determine.

#### Changes affecting ordinary shares

The ordinary shares held on deposit for your ADSs may change from time to time. For example, there may be a change in nominal or par value, a split-up, cancellation, consolidation or reclassification of such ordinary shares or a recapitalization, reorganization, merger, consolidation or sale of assets.

If any such change were to occur, your ADSs would, to the extent permitted by law, represent the right to receive the property received or exchanged in respect of the ordinary shares held on deposit. The depositary may in such circumstances deliver new ADSs to you, amend the deposit agreement, the ADRs and the applicable Registration Statement(s) on Form F-6, call for the exchange of your existing ADSs for new ADSs and take any other actions that are appropriate to reflect as to the ADSs the change affecting the ordinary shares. If the depositary may not lawfully distribute such property to you, the depositary may sell such property and distribute the net proceeds to you as in the case of a cash distribution.

### Issuance of ADSs upon Deposit of ordinary shares

The depositary may create ADSs on your behalf if you or your broker deposit ordinary shares with the custodian. The depositary will deliver these ADSs to the person you indicate only after you pay any applicable issuance fees and any charges and taxes payable for the transfer of the ordinary shares to the custodian. Your ability to deposit ordinary shares and receive ADSs may be limited by U.S. and Cayman Islands legal considerations applicable at the time of deposit.

The issuance of ADSs may be delayed until the depositary or the custodian receives confirmation that all required approvals have been given and that the ordinary shares have been duly transferred to the custodian. The depositary will only issue ADSs in whole numbers.

When you make a deposit of ordinary shares, you will be responsible for transferring good and valid title to the depositary. As such, you will be deemed to represent and warrant that:

- The ordinary shares are duly authorized, validly issued, fully paid, non-assessable and legally obtained.
- All preemptive (and similar) rights, if any, with respect to such ordinary shares have been validly waived or exercised.
- You are duly authorized to deposit the ordinary shares.
- The ordinary shares presented for deposit are free and clear of any lien, encumbrance, security interest, charge, mortgage or adverse claim, and are not, and the ADSs issuable upon such deposit will not be, "restricted securities" (as defined in the deposit agreement).
- The ordinary shares presented for deposit have not been stripped of any rights or entitlements.

If any of the representations or warranties are incorrect in any way, we and the depositary may, at your cost and expense, take any and all actions necessary to correct the consequences of the misrepresentations.

#### 9

#### Transfer, Combination and Split Up of ADRs

If you hold ADRs, you will be entitled to transfer, combine or split up your ADRs and the ADSs evidenced thereby. For transfers of ADRs, you will have to surrender the ADRs to be transferred to the depositary and also must:

- ensure that the surrendered ADR certificate is properly endorsed or otherwise in proper form for transfer;
- provide such proof of identity and genuineness of signatures as the depositary deems appropriate;
- provide any transfer stamps required by the State of New York or the United States; and
- pay all applicable fees, charges, expenses, taxes and other government charges payable by ADR holders pursuant to the terms of the deposit agreement, upon the transfer of ADRs.

To have your ADRs either combined or split up, you must surrender the ADRs in question to the depositary with your request to have them combined or split up, and you must pay all applicable fees, charges and expenses payable by ADR holders pursuant to the terms of the deposit agreement upon a combination or split up of ADRs.

#### Withdrawal of ordinary shares upon Cancellation of ADSs

As a holder, you will be entitled to present your ADSs to the depositary for cancellation and then receive the corresponding number of underlying ordinary shares at the custodian's offices. The depositary will not accept for surrender ADSs representing less than one share. In the case of the delivery to it of ADSs representing a number other than a whole number of our ordinary shares, the depositary will cause ownership of the appropriate whole number of shares to be delivered in accordance with the terms of the deposit agreement, and will, at its discretion, either return to the person surrendering such ADSs the number of ADSs representing any remaining fractional share, or sell or cause to be sold the fractional share represented by the ADSs so surrendered and remit the proceeds of such sale (net of applicable fees and charges of, and expenses incurred by, the depositary and taxes withheld) to the person surrendering the ADSs. Your ability to withdraw the ordinary shares may be limited by U.S. and Cayman Islands legal considerations applicable at the time of withdrawal. In order to withdraw the ordinary shares represented by your ADSs, you will be required to pay to the depositary the fees for cancellation of ADSs and any charges and taxes payable upon the transfer of the ordinary shares being withdrawn. You assume the risk for delivery of all funds and securities upon withdrawal. Once canceled, the ADSs will not have any rights under the deposit agreement.

If you hold ADSs registered in your name, the depositary may ask you to provide proof of identity and genuineness of any signature and such other documents as the depositary may deem appropriate before it will cancel your ADSs. The withdrawal of the ordinary shares represented by your ADSs may be delayed until the depositary receives satisfactory evidence of compliance with all applicable laws and regulations. Please keep in mind that the depositary will only accept ADSs for cancellation that represent a whole number of securities on deposit.

You will have the right to withdraw the securities represented by your ADSs at any time except for:

- temporary delays that may arise because (i) the transfer books for the ordinary shares or ADSs are closed or (ii) ordinary shares are immobilized on account of a shareholders' meeting or a payment of dividends;
- obligations to pay fees, taxes and similar charges; and
- restrictions imposed because of laws or regulations applicable to ADSs or the withdrawal of securities on deposit.

The deposit agreement may not be modified to impair your right to withdraw the securities represented by your ADSs except to comply with mandatory provisions of law.

### Voting Rights

As a holder, you generally have the right under the deposit agreement to instruct the depositary to exercise the voting rights for the ordinary shares represented by your ADSs.

If we ask for your instructions in a timely manner pursuant to the deposit agreement, as soon as practicable after receiving notice of any meeting or solicitation of consents or proxies from us, the depositary will distribute to the registered ADS holders a notice stating such information as is contained in the voting materials received by

the depositary and describing how you may instruct the depositary to exercise the voting rights for the ordinary shares which underlie your ADSs, including circumstances under which a discretionary proxy may be given to a person designated by us. At our request, the depositary will distribute to you any notice of shareholders' meeting received from us together with information explaining how to instruct the depositary to exercise the voting rights of the securities represented by ADSs. In lieu of distributing such materials, the depositary bank may distribute to holders of ADSs instructions on how to retrieve such materials upon request.

Voting at our shareholders' meetings is by show of hands unless a poll is demanded. A poll may be demanded by one or more of our registered shareholders present in person or by proxy entitled to vote and who together hold not less than 10 percent of the paid up voting share capital of our company. If the depositary bank timely receives voting instructions from a holder of ADSs, the depositary bank will endeavor, insofar as practicable and permitted under applicable law, to cause the ordinary shares on deposit to be voted as follows: (a) in the event voting takes place at a shareholders' meeting by show of hands, the depositary bank will instruct the custodian to vote, directly or by proxy, all ordinary shares on deposit in accordance with the voting instructions received from a majority of the holders of ADSs who provided voting instructions; or (b) in the event voting takes place at a shareholders' meeting by poll, the depositary bank will instruct the custodian to vote, directly or by proxy, the ordinary shares on deposit in accordance with the voting instructions received from holders of ADSs.

In the event of voting by poll, holders of ADSs in respect of which no timely voting instructions have been received shall be deemed to have instructed the depositary to give a discretionary proxy to a person designated by us to vote the ordinary shares represented by such holders' ADSs; provided, that no such instruction shall be deemed given and no such discretionary proxy shall be given with respect to any matter as to which we inform the depositary that we do not wish such proxy to be given; provided, further, that no such discretionary proxy shall be given (x) with respect to any matter as to which we inform the depositary that

(i) there exists substantial opposition, or (ii) the rights of holders of ADSs or the shareholders of the Company will be adversely affected and (y) in the event that the vote is on a show of hands.

Please note that the ability of the depositary to carry out voting instructions may be limited by practical and legal limitations and the terms of the securities on deposit. We cannot assure you that you will receive voting materials in time to enable you to return voting instructions to the depositary in a timely manner.

## Fees and Expenses

ADS holders will be required to pay the following service fees to the depository:

Service		Fees
•	Issuance of ADSs	Up to US\$0.05 per ADS issued
•	Cancelation of ADSs	Up to US\$0.05 per ADS canceled
•	Distribution of cash dividends or other cash distributions	Up to US\$0.05 per ADS held
•	Distribution of ADSs pursuant to stock dividends, free stock distributions or exercise of rights to purchase additional ADSs	Up to US\$0.05 per ADS held
•	Distribution of securities other than ADSs or rights to purchase additional ADSs	Up to US\$0.05 per ADS held
•	Depositary services	Up to US\$0.05 per ADS held on the applicable record date(s) established by the depositary

11

As an ADS holder you will also be responsible to pay certain charges such as:

- taxes (including applicable interest and penalties) and other governmental charges;
- such registration fees as may from time to time be in effect for the registration of ordinary shares or other deposited securities on the share
  register and applicable to transfers of ordinary shares or other deposited securities to or from the name of the custodian, the depositary or
  any nominees upon the making of deposits and withdrawals, respectively;
- such cable, telex and facsimile transmission and delivery expenses as are expressly provided in the deposit agreement to be at the expense
  of the person depositing or withdrawing ordinary shares or holders and beneficial owners of ADSs;
- the expenses and charges incurred by the depositary in the conversion of foreign currency;
- such fees and expenses as are incurred by the depositary in connection with compliance with exchange control regulations and other regulatory requirements applicable to ordinary shares, deposited securities, ADSs and ADRs; and
- the fees and expenses incurred by the depositary, the custodian, or any nominee in connection with the servicing or delivery of deposited securities.

Depositary fees payable upon (i) deposit of ordinary shares against issuance of ADSs and (ii) surrender of ADSs for cancellation and withdrawal of deposited securities will be charged by the depositary to the person to whom the ADSs so issued are delivered (in the case of ADS issuances) and to the person who delivers the ADSs for cancellation to the depositary (in the case of ADS cancellations). In the case of ADSs issued by the depositary into DTC or presented to the depositary via DTC, the ADS issuance and cancellation fees will be payable to the depositary by the DTC participant(s) receiving the ADSs from the depositary or the DTC participant(s) surrendering the ADSs to the depositary for cancellation, as the case may be, on behalf of the beneficial owner(s) and will be charged by the DTC participant(s) to the account(s) of the applicable beneficial owner(s) in accordance with the procedures and practices of the DTC participant(s) as in effect at the time. Depositary fees in respect of distributions and the depositary services fee are payable to the depositary fees is deducted by the depositary from the funds being distributed. In the case of distributions of cash, the amount of the applicable depositary fees is deducted by the depositary for ADSs Record Date established by the depositary service fee, the depositary fees is deducted by the applicable Holders as of the ADS Record Date established by the depositary service fee, the depositary fees for distributions other than cash and the depositary service fee, the depositary fees for distributions other than cash and the depositary fees for distributions other than cash and the depositary fees for distributions other than cash and the depositary fees for distributions other than cash and the depositary fees for distributions other than cash and the depositary fees for distributions other than cash and the depositary fees for distributions other than cash and the depositary fees for distributions other than cash and the depositary fees for distributions other

In the event of refusal to pay the depositary fees, the depositary may, under the terms of the deposit agreement, refuse the requested service until payment is received or may offset the amount of the depositary fees from any distribution to be made to the ADS holder.

The fees and charges that ADS holders may be required to pay may vary over time and may be changed by us and by the depositary.

The depositary may reimburse us for certain expenses incurred by us in respect of the ADR program established pursuant to the deposit agreement, by making available a portion of the depositary fees charged in respect of the ADR program or otherwise, upon such terms and conditions as we and the depositary may agree from time to time. As described in the deposit agreement, we or the depositary may withhold or deduct from any distributions made in respect of ordinary shares and may sell for the account of a holder any or all of the ordinary shares and apply such distributions and sale proceeds in payment of any taxes (including applicable interest and penalties) or charges that are or may be payable by holders in respect of the ADSs.

### Amendments and Termination

We may agree with the depositary to modify the deposit agreement at any time without your consent. We undertake to give holders 30 days' prior notice of any modifications that would materially prejudice any of their substantial rights under the deposit agreement. We will not consider to be materially prejudicial to your substantial rights any modifications or supplements that are reasonably necessary for the ADSs to be registered under the

Securities Act or to be eligible for book-entry settlement, in each case without imposing or increasing the fees and charges you are required to pay. In addition, we may not be able to provide you with prior notice of any modifications or supplements that are required to accommodate compliance with applicable provisions of law.

You will be bound by the modifications to the deposit agreement if you continue to hold your ADSs after the modifications to the deposit agreement become effective. The deposit agreement cannot be amended to prevent you from withdrawing the ordinary shares represented by your ADSs (except as permitted by law).

We have the right to direct the depositary to terminate the deposit agreement. Similarly, the depositary may in certain circumstances on its own initiative terminate the deposit agreement. In either case, the depositary must give notice to the holders at least 30 days before termination. Until termination, your rights under the deposit agreement will be unaffected.

After termination, the depositary will continue to collect distributions received (but will not distribute any such property until you request the cancellation of your ADSs) and may sell the securities held on deposit. After the sale, the depositary will hold the proceeds from such sale and any other funds then held for the holders of ADSs in a non-interest bearing account. At that point, the depositary will have no further obligations to holders other than to account for the funds then held for the holders of ADSs still outstanding (after deduction of applicable fees, taxes and expenses).

### **Books of Depositary**

The depositary will maintain ADS holder records at its depositary office. You may inspect such records at such office during regular business hours but solely for the purpose of communicating with other holders in the interest of business matters relating to the ADSs and the deposit agreement.

The depositary will maintain facilities in New York to record and process the issuance, cancellation, combination, split-up and transfer of ADSs. These facilities may be closed from time to time, to the extent not prohibited by law.

### Limitations on Obligations and Liabilities

The deposit agreement limits our obligations and the depositary's obligations to you. Please note the following:

- We and the depositary are obligated only to take the actions specifically stated in the deposit agreement without negligence or bad faith.
- The depositary disclaims any liability for any failure to carry out voting instructions, for any manner in which a vote is cast or for the effect of any vote, provided it acts in good faith and in accordance with the terms of the deposit agreement.
- The depositary disclaims any liability for any failure to determine the lawfulness or practicality of any action, for the content of any document forwarded to you on our behalf or for the accuracy of any translation of such a document, for the investment risks associated with investing in ordinary shares, for the validity or worth of the ordinary shares, for any tax consequences that result from the ownership of ADSs, for the credit-worthiness of any third party, for allowing any rights to lapse under the terms of the deposit agreement, for the timeliness of any of our notices or for any failure by us to give notice.
- We and the depositary will not be obligated to perform any act that is inconsistent with the terms of the deposit agreement.
- We and the depositary disclaim any liability if we or the depositary are prevented or forbidden from or subject to any civil or criminal penalty or restraint on account of, or delayed in, doing or performing any act or thing required by the terms of the deposit agreement, by reason of any provision, present or future of any law or regulation, or by reason of present or future provision of our articles of association, or any provision of or governing the securities on deposit, or by reason of any act of God or war or other circumstances beyond our control.



- We and the depositary disclaim any liability by reason of any exercise of, or failure to exercise, any discretion provided for the deposit
  agreement or in our articles of association or in any provisions of or governing the securities on deposit.
- We and the depositary further disclaim any liability for any action or inaction in reliance on the advice or information received from legal counsel, accountants, any person presenting ordinary shares for deposit, any holder of ADSs or authorized representatives thereof, or any other person believed by either of us in good faith to be competent to give such advice or information.
- We and the depositary also disclaim liability for the inability of a holder to benefit from any distribution, offering, right or other benefit that is made available to holders of ordinary shares but is not, under the terms of the deposit agreement, made available to you.
- We and the depositary may rely without any liability upon any written notice, request or other document believed to be genuine and to have been signed or presented by the proper parties.
- We and the depositary also disclaim liability for any consequential or punitive damages for any breach of the terms of the deposit agreement.

As the above limitations relate to our obligations and the depositary's obligations to you under the deposit agreement, we believe that, as a matter of construction of the clause, such limitations would likely to continue to apply to ADS holders who withdraw the ordinary shares from the ADS facility with respect to obligations or liabilities incurred under the deposit agreement before the cancellation of the ADS and the withdrawal of the ordinary shares, and such limitations would most likely not apply to ADS holders who withdraw the ordinary shares from the ADS facility with respect to obligations or liabilities incurred of the ADS and the withdrawal of the ordinary shares and not under the cancellation of the ADS and the withdrawal of the ordinary shares and not under the deposit agreement.

In any event, you will not be deemed, by agreeing to the terms of the deposit agreement, to have waived our or the depositary's compliance with U.S. federal securities laws and the rules and regulations promulgated thereunder. In fact, you cannot waive our or the depositary's compliance with U.S. federal securities laws and the rules and regulations promulgated thereunder.

### Taxes

You will be responsible for the taxes and other governmental charges payable on the ADSs and the securities represented by the ADSs. We, the depositary and the custodian may deduct from any distribution the taxes and governmental charges payable by holders and may sell any and all property on deposit to pay the taxes and governmental charges payable by holders. You will be liable for any deficiency if the sale proceeds do not cover the taxes that are due.

The depositary may refuse to issue ADSs, to deliver, transfer, split and combine ADRs or to release securities on deposit until all taxes and charges are paid by the applicable holder. The depositary and the custodian may take reasonable administrative actions to obtain tax refunds and reduced tax withholding for any distributions on your behalf. However, you may be required to provide to the depositary and to the custodian proof of taxpayer status and residence and such other information as the depositary bank and the custodian may require to fulfill legal obligations. You are required to indemnify us, the depositary and the custodian for any claims with respect to taxes based on any tax benefit obtained for you.

### **Foreign Currency Conversion**

The depositary will arrange for the conversion of all foreign currency received into U.S. dollars if such conversion is practical, and it will distribute the U.S. dollars in accordance with the terms of the deposit agreement. You may have to pay fees and expenses incurred in converting foreign currency, such as fees and expenses incurred in complying with currency exchange controls and other governmental requirements.

If the conversion of foreign currency is not practical or lawful, or if any required approvals are denied or not obtainable at a reasonable cost or within a reasonable period, the depositary may take the following actions in its discretion:

- Convert the foreign currency to the extent practical and lawful and distribute the U.S. dollars to the holders for whom the conversion and distribution is lawful and practical.
- Distribute the foreign currency to holders for whom the distribution is lawful and practical.
- Hold the foreign currency (without liability for interest) for the applicable holders.

### **Governing Law**

The deposit agreement, the ADRs and the ADSs will be interpreted in accordance with the laws of the State of New York. The rights of holders of ordinary shares (including ordinary shares represented by ADSs) are governed by the laws of the Cayman Islands.

# List of Significant Consolidated Entities of Noah Holdings Limited\*

Name	Date of Incorporation	Place of Incorporation	Percentage of Ownership
Noah Upright Fund Distribution Co., Ltd.	Date of Incorporation		Ownersnip
(formerly known as Noah Upright (Shanghai)			
Fund Investment Consulting Co., Ltd.)	November 18, 2003	PRC	100%
Shanghai Noah Investment (Group) Co., Ltd.	100000000000000000000000000000000000000	TRO	10070
(formerly known as Shanghai Noah Rongyao			
Investment Consulting Co., Ltd.)	August 24, 2007	PRC	100%
Noah Insurance (Hong Kong) Limited	January 3, 2011	Hong Kong	100%
Noah Holdings (Hong Kong) Limited	September 1, 2011	Hong Kong	100%
Gopher Capital GP Limited	May 11, 2012	Cayman Islands	100%
Zigong Noah Financial Service Co., Ltd.	October 22, 2012	PRC	100%
Wuhu Fangtiao Technology Co., Ltd.	November 28, 2019	PRC	100%
Shanghai Nuohong Real Estate Co., Ltd.	May 30, 2013	PRC	100%
Noah International (Hong Kong) Limited	January 7, 2015	Hong Kong	100%
			Controlled under the
Shanghai Noah Investment Management Co., Ltd.	August 26, 2005	PRC	Contractual Arrangement
			Controlled under the
Gopher Asset Management Co., Ltd.	February 9, 2012	PRC	Contractual Arrangement
			Controlled under the
Wuhu Gopher Asset Management Co., Ltd.	October 10, 2012	PRC	Contractual Arrangement
			Controlled under the
Shanghai Gopher Asset Management Co., Ltd.	December 14, 2012	PRC	Contractual Arrangement
Shanghai Gopher Massa Asset Management Co.,			Controlled under the
Ltd.	June 29, 2015	PRC	Contractual Arrangement

\* Other consolidated entities of Noah Holdings Limited have been omitted from this list since, considered in the aggregate as a single entity, they would not constitute a significant subsidiary.

### Certification by the Principal Executive Officer Pursuant to Section 302 of the Sarbanes-Oxley Act of 2002

I, Jingbo Wang, certify that:

1. I have reviewed this annual report on Form 20-F of Noah Holdings Limited (the "Company");

2. Based on my knowledge, this report does not contain any untrue statement of a material fact or omit to state a material fact necessary to make the statements made, in light of the circumstances under which such statements were made, not misleading with respect to the period covered by this report;

3. Based on my knowledge, the financial statements, and other financial information included in this report, fairly present in all material respects the financial condition, results of operations and cash flows of the Company as of, and for, the periods presented in this report;

4. The Company's other certifying officer and I are responsible for establishing and maintaining disclosure controls and procedures (as defined in Exchange Act Rules 13a-15(e) and 15d-15(e)) and internal control over financial reporting (as defined in Exchange Act Rules 13a-15(f) and 15d-15(f)) for the Company and have:

- (a) Designed such disclosure controls and procedures, or caused such disclosure controls and procedures to be designed under our supervision, to ensure that material information relating to the Company, including its consolidated subsidiaries, is made known to us by others within those entities, particularly during the period in which this report is being prepared;
- (b) Designed such internal control over financial reporting, or caused such internal control over financial reporting to be designed under our supervision, to provide reasonable assurance regarding the reliability of financial reporting and the preparation of financial statements for external purposes in accordance with generally accepted accounting principles;
- (c) Evaluated the effectiveness of the Company's disclosure controls and procedures and presented in this report our conclusions about the effectiveness of the disclosure controls and procedures, as of the end of the period covered by this report based on such evaluation; and
- (d) Disclosed in this report any change in the Company's internal control over financial reporting that occurred during the period covered by the annual report that has materially affected, or is reasonably likely to materially affect, the Company's internal control over financial reporting; and

5. The Company's other certifying officer and I have disclosed, based on our most recent evaluation of internal control over financial reporting, to the Company's auditors and the audit committee of the Company's board of directors (or persons performing the equivalent functions):

- (a) All significant deficiencies and material weaknesses in the design or operation of internal control over financial reporting which are reasonably likely to adversely affect the Company's ability to record, process, summarize and report financial information; and
- (b) Any fraud, whether or not material, that involves management or other employees who have a significant role in the Company's internal control over financial reporting.

Date: April 24, 2023

By: /s/ Jingbo Wang Name: Jingbo Wang Title: Chief Executive Officer

### Certification by the Principal Financial Officer Pursuant to Section 302 of the Sarbanes-Oxley Act of 2002

I, Qing Pan, certify that:

1. I have reviewed this annual report on Form 20-F of Noah Holdings Limited (the "Company");

2. Based on my knowledge, this report does not contain any untrue statement of a material fact or omit to state a material fact necessary to make the statements made, in light of the circumstances under which such statements were made, not misleading with respect to the period covered by this report;

3. Based on my knowledge, the financial statements, and other financial information included in this report, fairly present in all material respects the financial condition, results of operations and cash flows of the Company as of, and for, the periods presented in this report;

4. The Company's other certifying officer and I are responsible for establishing and maintaining disclosure controls and procedures (as defined in Exchange Act Rules 13a-15(e) and 15d-15(e)) and internal control over financial reporting (as defined in Exchange Act Rules 13a-15(f) and 15d-15(f)) for the Company and have:

- (a) Designed such disclosure controls and procedures, or caused such disclosure controls and procedures to be designed under our supervision, to ensure that material information relating to the Company, including its consolidated subsidiaries, is made known to us by others within those entities, particularly during the period in which this report is being prepared;
- (b) Designed such internal control over financial reporting, or caused such internal control over financial reporting to be designed under our supervision, to provide reasonable assurance regarding the reliability of financial reporting and the preparation of financial statements for external purposes in accordance with generally accepted accounting principles;
- (c) Evaluated the effectiveness of the Company's disclosure controls and procedures and presented in this report our conclusions about the effectiveness of the disclosure controls and procedures, as of the end of the period covered by this report based on such evaluation; and
- (d) Disclosed in this report any change in the Company's internal control over financial reporting that occurred during the period covered by the annual report that has materially affected, or is reasonably likely to materially affect, the Company's internal control over financial reporting; and

5. The Company's other certifying officer and I have disclosed, based on our most recent evaluation of internal control over financial reporting, to the Company's auditors and the audit committee of the Company's board of directors (or persons performing the equivalent function):

- (a) All significant deficiencies and material weaknesses in the design or operation of internal control over financial reporting which are reasonably likely to adversely affect the Company's ability to record, process, summarize and report financial information; and
- (b) Any fraud, whether or not material, that involves management or other employees who have a significant role in the Company's internal control over financial reporting.

Date: April 24, 2023

By: <u>/s/ Qing Pan</u> Name: Qing Pan Title: Chief Financial Officer

# Certification by the Principal Executive Officer Pursuant to Section 906 of the Sarbanes-Oxley Act of 2002

In connection with the Annual Report of Noah Holdings Limited (the "Company") on Form 20-F for the year ended December 31, 2022 as filed with the Securities and Exchange Commission on the date hereof (the "Report"), I, Jingbo Wang, Chief Executive Officer of the Company, certify, pursuant to 18 U.S.C. Section 1350, as adopted pursuant to Section 906 of the Sarbanes-Oxley Act of 2002, that to my knowledge:

- 1. The Report fully complies with the requirements of Section 13(a) or 15(d) of the Securities Exchange Act of 1934; and
- 2. The information contained in the Report fairly presents, in all material respects, the financial condition and results of operations of the Company.

Date: April 24, 2023

By: /s/ Jingbo Wang

Name: Jingbo Wang Title: Chief Executive Officer

# Certification by the Principal Financial Officer Pursuant to Section 906 of the Sarbanes-Oxley Act of 2002

In connection with the Annual Report of Noah Holdings Limited (the "Company") on Form 20-F for the year ended December 31, 2022 as filed with the Securities and Exchange Commission on the date hereof (the "Report"), I, Qing Pan, Chief Financial Officer of the Company, certify, pursuant to 18 U.S.C. Section 1350, as adopted pursuant to Section 906 of the Sarbanes-Oxley Act of 2002, that to my knowledge:

- 1. The Report fully complies with the requirements of Section 13(a) or 15(d) of the Securities Exchange Act of 1934; and
- 2. The information contained in the Report fairly presents, in all material respects, the financial condition and results of operations of the Company.

Date: April 24, 2023

By: /s/ Qing Pan

Name: Qing Pan Title: Chief Financial Officer

# CONSENT OF INDEPENDENT REGISTERED PUBLIC ACCOUNTING FIRM

We consent to the incorporation by reference in Registration Statement Nos. 333-222342 and 333-268978 on Form S-8 and No. 333-265732 on Form F-3 of our reports dated March 28, 2023, relating to the financial statements of Noah Holdings Limited (the "Company") and the effectiveness of the Company's internal control over financial reporting appearing in this Annual Report on Form 20-F for the year ended December 31, 2022.

/s/Deloitte Touche Tohmatsu Certified Public Accountants LLP

Shanghai, China

April 24, 2023



上海市浦东新区世纪大道 8 号国金中心二期 6/10/11/16/17 层,邮编 200120 6/10/11/16/17F, Two IFC, 8 Century Avenue, Pudong New Area, Shanghai 200120, P. R. China 电话/Tel: +86 21 6061 3666 传真/Fax: +86 21 6061 3555 网址: www.zhonglun.com

Noah Holdings Limited Building 2, Changyang Vallye 1687 Changyang Rd., Yangpu District Shanghai, China, 200090

April 24, 2023

Dear Sir/Madam:

То

We consent to the reference to our firm under the headings of "Enforceability of Civil Liabilities", "Organizational Structure", "Risk Factors" and "People's Republic of China Taxation" in Noah Holdings Limited's Annual Report on Form 20-F for year ended December 31, 2022 (the "Annual Report"), which will be filed with the Securities and Exchange Commission (the "SEC") in the month of April 2023. We also consent to the filing of this consent letter with the SEC as an exhibit to the Annual Report.

In giving such consent, we do not hereby admit that we come within the category of persons whose consent is required under Section 7 of the Securities Act of 1933, or under the Securities Exchange Act of 1934, in each case, as amended, or the regulations promulgated thereunder.

[The remainder of this page is intentionally left blank]

Yours faithfully,

/s/Zhong Lun Law Firm

北京・上海・深圳・广州・武汉・成都・重庆・青岛・杭州・南京・海口・东京・香港・伦敦・ 纽约 ・ 洛 杉矶・旧金山・阿拉木图 Beijing \* Shanghai · Shenzhen • Guangzhou • Wuhan • Chengdu • Chongqing • Qingdao • Hangzhou • Nanjing • Haikou • Tokyo • Hong Kong • London • New York • Los Angeles • San Francisco • Almaty 
 Our ref
 VSL/658613-000001/22936008v1

 Direct tel
 +852 3690 7513

 E-mail
 Vivian.Lee@maples.com

Noah Holdings Limited Building 2, Changyang Valley 1687 Changyang Road Shanghai 200090 People's Republic of China

April 24, 2023

Dear Sirs

# **Noah Holdings Limited**

We have acted as legal advisers as to the laws of the Cayman Islands to Noah Holdings Limited, an exempted limited liability company incorporated in the Cayman Islands (the "**Company**"), in connection with the filing by the Company with the United States Securities and Exchange Commission (the "**SEC**") of an annual report on Form 20-F for the year ended 31 December 2022 ("Form 20-F").

We hereby consent to the reference of our name under the headings "Item 3.D Risk Factors" and "Enforceability of Civil Liabilities" in the Form 20-F, and we further consent to the incorporation by reference of the summary of our opinions under this heading into the Company's registration statements on Form S-8 (File No. 333-171541) that was filed on 5 January 2011, Form S-8 (File No. 333-222342) that was filed on 29 December 2017 and Form S-8 (File No. 333-268978) that was filed on 23 December 2022.

We consent to the filing with the SEC of this consent letter as an exhibit to the Form 20-F. In giving such consent, we do not thereby admit that we come within the category of persons whose consent is required under Section 7 of the Securities Act of 1933, or under the Securities Exchange Act of 1934, in each case, as amended, or the regulations promulgated thereunder.

Yours faithfully

/s/Maples and Calder (Hong Kong) LLP

April 24, 2023

# VIA EDGAR

Division of Corporation Finance Office of Finance Securities and Exchange Commission 100 F Street, N.E. Washington, D.C. 20549

Re:	Noah Holdings Limited Submission under the Item 16I(a) of Form 20-F
Attn:	Division of Corporation Finance Office of Finance

Dear Sir/Madam,

In compliance with the Holding Foreign Companies Accountable Act (the "HFCA Act"), Noah Holdings Limited (the "Company") is submitting via EDGAR the following information as required under Item 16I(a) of Form 20-F.

On April 12, 2022, the Company was conclusively listed by the U.S. Securities and Exchange Commission (the "SEC") as a Commission-Identified Issuer pursuant to the HFCA Act because it filed an annual report on Form 20-F for the fiscal year ended December 31, 2021 with the SEC on April 6, 2022 with an audit report issued by Deloitte Touche Tohmatsu Certified Public Accountants LLP, a registered public accounting firm retained by the Company for the preparation of the audit report on the Company's financial statements included therein. Deloitte Touche Tohmatsu Certified Public Accountants LLP is a registered public accounting firm headquartered in mainland China, a jurisdiction where the Public Company Accounting Oversight Board (the "PCAOB") determined that it was unable to inspect or investigate registered public accounting firms headquartered there until December 2022 when the PCAOB vacated its previous determination.

To the Company's knowledge and based on an examination of its shareholder register and public filings made by its shareholders, including among others, the Schedule 13G/A filed by Yiheng Capital Partners, L.P. on February 14, 2023 and the Schedule 13G/A filed by FIL Limited on April 10, 2023, the Company respectfully submits that it is not owned or controlled by a governmental entity in China as of the date of this submission.

Based on an examination of the Company's shareholder register and public filings made by its shareholders, to the Company's knowledge, no shareholder other than Jing Investors Co., Ltd., Yiheng Capital Partners, L.P., FIL Limited, Jia Investment Co., Ltd., Yin Investment Co., Ltd., certain investment funds affiliated with Sequoia Capital China and Quan Investment Co., Ltd. owned more than 5% of the Company's outstanding shares as of December 31, 2022.

In addition, the Company is not aware of any governmental entity that is in possession of, direct or indirect, of the power to direct or cause the direction of the management and policies of the Company, whether through the ownership of voting securities, by contract, or otherwise.

Should any member of the Staff have any questions or comments regarding the Company's submission set forth above, please do not hesitate to contact me, by phone at (86) 21 8035 9221, or you may contact our outside legal counsel, Steve Lin, Kirkland & Ellis International LLP, at (86) 10 5737 9315.

**Noah Holdings Limited** 

By: /s/ Qing Pan Name: Qing Pan Title: Chief Financial Officer

cc: Steve Lin, Kirkland & Ellis International LLP